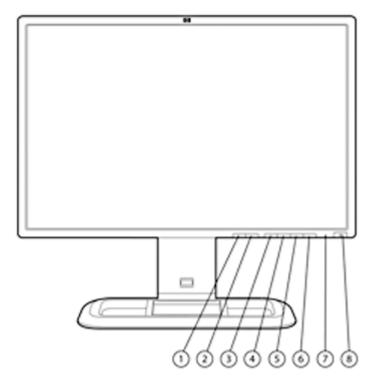
Overview



- 1. Input/Scan: Scans all video inputs for valid signals.
- 2. Input/Quick Select: Displays valid video input signals for quick 6. Turns Picture-In-Picture or Picture-Outside-Picture on or off. selection.

 NOTE: The PIP/POP feature must be initially set up using the
- 3. Menu: Opens, selects or exits the OSD menu.
- 4. Minus (-)/Auto: Navigates backward through the OSD menu and decreases adjustment levels; when the OSD menu is inactive, activates the auto adjustment feature to optimize the screen image.

- Plus (+)/Reset: Navigates forward through the OSD menu and increases adjustment levels; when the OSD menu is inactive, resets the monitor settings to factory default settings.
 - Turns Picture-In-Picture or Picture-Outside-Picture on or off. NOTE: The PIP/POP feature must be initially set up using the OSD menu. Select Video Input Control from the OSD menu to make your PIP/POP, input source, window size and screen position selections.
- Power LED: Green = Fully powered.
 Amber = Sleep mode.
 Flashing Amber = Sleep Timer mode.
- 8. Power: Turns the monitor on or off

Model

KD911A4



Technical Specifications

reennear opeemeanons		
Panel	Туре	24-inch (61-cm) Wide-Aspect Active Matrix TFT (thin film transistor)
	Viewable Image Area	24 in (61 cm) widescreen; diagonally measured
	Screen Opening $(W \times H)$	20.49 x 12.83 in (52.04 x 32.6 cm)
	Viewing Angle (typical)	Up to 178° horizontal/178° vertical (10:1 minimum contrast ratio)
	Brightness (typical)*	400 nits (cd/m ²)
	Contrast Ratio (typical)*	1000:1
	Response Time (typical)*	6 ms (gray to gray); 12 ms (on/off)
	Pixel Pitch	0.270 mm
	Backlight Lamp Life (to half brightness)	40K hours
	Color Gamut	HP Vivid Color support (102% color gamut)
		ations represent the typical specifications provided by HP's component formance may vary either higher or lower.
On Screen Display (OSD) Controls	Buttons or Switches	Input Scan, Input QuickSelect, Menu, OSD down (auto adjust), OSD up (reset), PiP/Pop, Power
	Languages	English, French, German, Spanish, Italian, Dutch, Japanese, S. Chinese Brazilian Portuguese
	User Controls	Brightness, contrast, positioning, color temperature (6500k, 9300k, custom), individual color control, serial number, display, clock, clock phase, monitor management, factory reset
Signal Interface/ Performance	Horizontal Frequency	30 to 94 kHz
	Vertical Frequency	48 to 85 Hz
	Native Resolution	1920 x 1200 @ 60 Hz (WUXGA), 1.76 million pixels
	Preset VESA Graphic	1920 x 1080 @ 60 Hz
	Modes (non-interlaced)	1680 x 1050 @ 60 Hz
		1600 x 1200 @ 60 Hz
		1600 x 1000 @ 60 Hz
		1280 x 1024 @ 60 Hz, 75 Hz, and 85 Hz
		1280 x 960 @ 60 Hz
		1280 x 768 @ 60 Hz
		1152 x 900 @ 65 Hz
		1024 x 768 @ 60 Hz, 75 Hz, and 85 Hz
		800 x 600 @ 60 Hz and 75 Hz
		640 x 480 @ 60 Hz and 75 Hz
	Text Mode	720 x 400 @ 70 Hz
	Mac Mode	1152 x 870 @ 75 Hz and 832 x 624 @ 75 Hz
	Sun Mode	1152 x 900 @ 66 Hz
	Maximum Pixel Clock Speed	205 MHz
	User Programmable Modes	Yes, 20

Anti-Glare

Yes

Technical Specifications

Anti-Static Yes

Default Color 6500 K

Temperature

Video/Other Connectors Plug and Play Yes

Self Powered USB 2.0

Hub

One upstream, six downstream ports (cable included)

USB Cable Length 6.6 ft (2.0 m)

Input Connectors (2) DVI-I, (1) HDMI, and (1) DisplayPort with HDCP support, (1) Component

Video, (1) S-Video, and (1) Composite Video

Audio output 1 (SPDIF) audio output; passes through the audio from the HDMI input

HDMI Cable 15 pin D-sub VGA; HDMI to VGA, used for VGA input

HDMI Cable Length 5.9 ft (1.8 m)

DVI-I to VGA Video 5.9 ft (1.8 m)

Cable Length

DVI-D to DVI-D Video

Cable Length

5.9 ft (1.8 m)

Display Port Video Cable 6.6 ft (2.0 m)

Length

Power Input Power Auto-Sensing, 100 to 240 VAC, 50 +/-3 Hz to 60 +/-3 Hz)

Frequency 45-63 Hz

Typical Power < 75 watts (without speaker/with 50% USB)

Consumption

Maximum < 120 watts

Power Saving < 2 watts standby; <1 watt off

Power Cable Length 6.2 ft (1.9 m)

Mechanical Dimensions (H x W x D) Unpacked w/stand 16.6 to 20.54 x 21.9 x 9.96 in (42.16 to 52.16 x

55.64 x 25.3 cm)

Unpacked w/o stand 14.25 x 21.9 x 3.29 in (36.2 x 55.64 x 8.35 cm)

(head only)

Packaged 13.86 x 26.5 x 18.27 (35.2 x 67.2 x 46.4 cm)

Weight Unpacked w/stand 20.06 lb (9.1 kg)

Unpacked w/o stand 13 lb (5.9 kg)

(head only)

Packaged 26.46 lb (12 kg)

Tilt Range -5° to $+30^{\circ}$ vertical Swivel Range -45° to $+45^{\circ}$

Height Adjustable Yes, range 3.94 in (10.0 cm)

Pivot Rotation Yes

Base Attachable, ships detached Temperature – Operating 41° to 95° F (5° to 35° C)

Temperature – Non- -29° to 140° F (-20° to 60° C)

operating



Environmental

Technical Specifications

Environmental Data

Humidity – Operating 20% to 80% non-condensing

Humidity – Non- 5% to 95%, 38.7° C max wet-bulb

operating

Off

Altitude – Operating +12,000 ft (3,658 m)

Altitude – Non-operating +40,000 ft (12,192 m)

Eco-Label CertificationsThis product has received or is in the process of being certified to the following approvals and may be labeled with one or more of these marks:

• ENERGY STAR®

IT ECO declaration

TCO 03

0.7 watts

EPEAT™ Silver

Energy Consumption
(in accordance with ENERGY STAR® test +/- 3 Hz

AC Input Voltage at 100 AC Input Voltage at 115 AC Input Voltage at 230 VAC +/- 5 VAC, 50 Hz VAC +/- 5 VAC, 60 Hz VAC +/- 5 VAC, 50 Hz +/- 3 Hz

method)

Normal Operation 54.2 watts 54 watts 54.7 watts
Sleep 1.26 watts 1.57 watts 1.24 watts

Heat Dissipation* AC Input Voltage at 100 AC Input Voltage at 115 AC Input Voltage at 230

0.68 watts

+/- 3 Hz +/- 3 Hz +/- 3 Hz

Normal Operation 185 BTU/hr 185 BTU/hr 187 BTU/hr

Sleep 4 BTU/hr 5 BTU/hr 4 BTU/hr

0.91 watts

 Sleep
 4 BTU/hr
 5 BTU/hr
 4 BTU/hr

 Off
 2 BTU/hr
 3 BTU/hr
 2 BTU/hr

Longevity and Upgrading Upgradeability features contained in the product include:

One upstream and six downstream USB ports

Ergonomics The monitor meets the ergonomic requirement of EN-ISO 13406-2 for flat

panel displays.

Additional Information This product is in compliance with the Restrictions of Hazardous Substances

(RoHS) Directive, 2002/95/EC.

This HP product is designed to comply with the Waste Electrical and

Electronic Equipment (WEEE) Directive, 2002/96/EC.

This product is in compliance with California Proposition 65 (State of California; Safe Drinking Water and Toxic Enforcement Act of 1986).

This product is in compliance with the IEEE 1680 (EPEAT) standard at the Silver level, see www.epeat.net

Plastics parts weighing over 25 grams used in the product are marked per ISO 11469 and ISO1043.

Display meets the requirement for low frequency electromagnetic fields per



^{*} Heat dissipation is calculated based on the measured watts, assuming the service level is attained for one hour.

Technical Specifications

TCO and prEN50279 A/B/C.

Packaging Materials

- External/wood (pallet) 5.73 lb (2.6 kg)
- Internal/paper (cardboard) .088 lb (0.04 kg)

Material Usage

This product does not contain any of the following substances in excess of regulatory limits (refer to the HP General Specification for the Environment at www.hp.com/hpinfo/globalcitizenship/environment/supplychain/gen specifications.html

- Asbestos
- Certain Azo Colorants
- Certain Brominated Flame Retardants may not be used as flame retardants in plastics
- Cadmium
- Chlorinated Hydrocarbons
- Chlorinated Paraffins
- Formaldehyde
- Halogenated Diphenyl Methanes
- Lead carbonates and sulfates
- Lead and Lead compounds
- Mercuric Oxide Batteries
- Nickel finishes must not be used on the external surface designed to be frequently handled or carried by the user.
- Ozone Depleting Substances
- Polybrominated Biphenyls (PBBs)
- Polybrominated Biphenyl Ethers (PBBEs)
- Polybrominated Biphenyl Oxides (PBBOs)
- Polychlorinated Biphenyl (PCB)
- Polychlorinated Terphenyls (PCT)
- Polyvinyl Chloride (PVC) except for wires and cables, and certain retail packaging has been voluntarily removed from most applications.
- Radioactive Substances
- Tributyl Tin (TBT), Triphenyl Tin (TPT), Tributyl Tin Oxide (TBTO)

Packaging

HP follows these guidelines to decrease the environmental impact of product packaging:

- Eliminate the use of heavy metals such as lead, chromium, mercury and cadmium in packaging materials.
- Eliminate the use of ozone-depleting substances (ODS) in packaging materials.
- Design packaging materials for ease of disassembly.
- Maximize the use of post-consumer recycled content materials in packaging materials.
- Use readily recyclable packaging materials such as paper and corrugated materials.
- Reduce size and weight of packages to improve transportation fuel efficiency.
- Plastic packaging materials are marked according to ISO 11469 and DIN 6120 standards.



Technical Specifications

End-of-life Management and Recycling

Hewlett-Packard offers end-of-life HP product return and recycling programs in many geographic areas. To recycle your product, please go to: www.hp.com/recycle or contact your nearest HP sales office. Products

returned to HP will be recycled, recovered or disposed of in a responsible

manner.

Hewlett-Packard

Corporate Environmental

Information

For more information about HP's commitment to the environment:

Global Citizenship Report

www.hp.com/hpinfo/globalcitizenship/gcreport/index.html

Eco-label certifications

www.hp.com/hpinfo/globalcitizenship/environment/

productdesign/ecolabels.html ISO 14001 certificates:

www.hp.com/hpinfo/globalcitizenship/environment/

operations/envmanagement.html

Options HP Silver LCD Speaker

Bar—Part number:

EE418AA

Powered directly by the monitor or the PC, the Speaker Bar seamlessly attaches to the monitor's lower bezel to bring full audio support to select HP LCD monitors. Features include dual speakers with full sound range and external jack for headphones. Sold separately. For more information, refer to

the HP Silver LCD Speaker Bar QuickSpecs.

HP Security Lock—Part number PC766A

Accessories Included

Software

Combines aircraft-grade steel and Kevlar fiber to securely lock down your

monitor and help prevent theft.

DVI-I to VGA cable, DVI-D, HDMI, DisplayPort; USB cable, power cable HP Display Assistant is a software utility that enables theft deterrence and allows monitor adjustment, color calibration, and security/asset management using the Display Data Channel Command Interface (DDC/CI) protocol of

the connected PC.

HP Display LiteSaver allows you to schedule Sleep mode at preset times to help protect the monitor against image retention, drastically lower power consumption and energy costs, and extend the lifespan of the monitor.

Pivot Pro software from Portrait Displays, Inc. interacts with your PC's native graphics driver to enable seamless portrait screen redraws with a simple mouse-click or keyboard command. Pivot Pro supports 90-degree portrait and landscape views. Language support is available in English, Japanese, French, German, Spanish, Italian, and Traditional and Simplified Chinese.

User Guide Languages

English, B. Portuguese, French, LA Spanish, Korean, S. Chinese, T. Chinese, Bahasa, Japanese, Danish, Finnish, German, Norwegian, Spanish, Swedish,

Greek, Polish, Russian, Slovenian, Turkish

English, Canadian French, LA Spanish, Brazilian Portuguese, Danish, Warranty Languages

German, Castilian Spanish, French, Italian, Dutch, Norwegian, Finnish,

Swedish, Bahasa Indonesian, Korean, T. Chinese, S. Chinese

Color All carbonite

VESA External Mounting Yes, standard 4 hole pattern, 100 mm

Security Lock-Ready Yes, one security slot available

Certification and Compliance

Other

TCO'03, ISO 13406-2 VDT Guidelines Approval, CISPR Requirements, VCCI Approvals, MIC (Korean) Requirements, CSA, Australian ACA Approval, "GS" Mark, TUV Approvals, CE Marking, FCC Approval, ENERGY STAR® qualified, Microsoft® Windows® Certification (Microsoft® Windows® 98, Microsoft Windows 2000, Microsoft Windows XP, and Windows Vista® Premium), **EPEAT™** Silver



Technical Specifications

Compatibility

Compatible with platforms using the VESA standard video modes. Recommended for use with HP products.

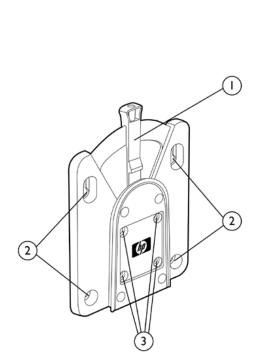
Service and Warranty

Three years parts, labor, and on-site service. 24-hour, 90-day, toll-free technical support. Replacement options may include second business day on-site service, or next business day direct replacement, at HP's sole discretion*. With direct replacement, HP will ship a replacement display product directly to you. Using the prepaid shipping labels provided, return your failed display to HP in the same packaging as the replacement. Certain restrictions and exclusions apply. For details see your product warranty or contact HP Customer Support.

* Service levels and response times for HP Care Pack Services may vary depending on your geographic location. Service starts from date of hardware purchase. Restrictions and limitations apply.HP Care Pack Services extend service contracts beyond the standard warranties. To choose the right level of service for your HP product, use the HP Care Pack Services Lookup Tool at: http://www.hp.com/go/lookuptool. Additional HP Care Pack Services information by product is available at: http://www.hp.com/hps/carepack.

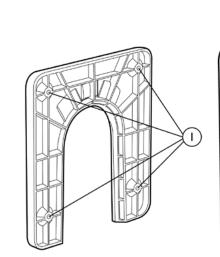


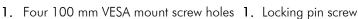
Overview - HP LCD Monitor Quick Release

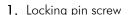


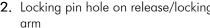


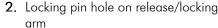
- 2. Four 100 mm VESA mount screw holes
- 3. Mounting holes for attachment to back of monitor stands











Introduction

The HP Quick Release, which ships standard with the HP LP2275w 22-inch Widescreen LCD Monitor, is an easy to use, 100 mm VESA-compliant, flat panel monitor mounting solution that allows you to quickly and securely attach a flat panel monitor to a variety of stands, brackets, arms or wall mounts. HP Quick Release can also be used for mounting any combination of devices that are compatible with the 100 mm VESA Flat Display Mounting Interface Standard. The failsafe "Sure-Lock" mechanism snaps the monitor (or mounted device) securely in place, and can be further secured with a theft-deterrent security screw.

Uniquely flexible product configurations

HP Quick Release enables uniquely flexible product configuration alternatives in a variety of settings, such as:

- Storefronts/kiosks: Mount LCD monitors for easy viewing and add touchscreens for interactivity.
- Trade shows: Securely mount LCD TVs or monitors in common areas and quickly remove them for safekeeping at the end of the day.
- Front office environments: Minimize desk space requirements with wall or swing-arm mounting of monitors in reception areas.
- Training labs: Mount a monitor directly on a 100 mm VESA-compatible PC or an HP Thin Client for all-in-one convenience.
- Medical/institutional settings: Securely mount monitors in nursing stations and public areas.
- Conference rooms: Mount projectors (with 100 mm VESA-compliant pre-drilled holes) on ceilings, and monitors on walls or tables.



Technical Specifications - HP LCD Monitor Quick Release

Mechanical **Dimensions Packaged** 7.8 x 6.25 x 1.5 in (19.8 x 15.9 x 3.8 cm)

 $(H \times W \times D)$ Unpackaged 6.3 x 5.2 x 0.65 in (16 x 13.2 x 1.65 cm)

Weight **Packaged** 1.1 lb (0.49 kg) Unpackaged 0.82 lb (0.37 kg)

Additional components

Eight 10 mm mounting screws (for attachment to VESA compliant monitor mounts)

Eight 15.5 mm mounting screws (for attachment to HP Thin Client products)

Four 20 mm mounting screws (for attachment to back of select HP flat panel monitor stands)

• One Quick Release "locking" screw

Color Notes

Carbonite

1. No HP monitors allow positioning of a thin client product between a monitor screen and its stand.

2. The Quick Release device is not to be used between a monitor screen and its stand unless provided that way from the factory.

Under no circumstances is the Quick Release device intended to be used in an orientation where the Release/Lock lever is oriented downward.

Supported weight capacity The HP Quick Release has been designed to support a maximum of up to 24 lbs (10.9 kg) depending upon the mounting configuration used. Please note this is a total weight limit for all devices mounted, i.e. the combined weight of the monitor and a second device such as an HP Thin Client cannot exceed 24 pounds. Because mounting surfaces vary widely and the final mounting method and configuration may vary, mounting fasteners are not supplied (other than the VESA-compliant screws). HP recommends that you consult with a qualified engineering, architectural or construction professional to determine the appropriate type and quantity of mounting fasteners required for your application and to ensure that your mounting solution is properly installed to support applied loads.

© Copyright 2008 Hewlett-Packard Development Company, L.P.

Microsoft and Windows are trademarks or registered trademarks of Microsoft Corporation in the U.S. and other countries. Windows Vista is either a registered trademark or trademark of Microsoft Corporation in the United States and/or other countries. ENERGY STAR is a registered mark owned by the U.S. government.

The information contained herein is subject to change without notice. The only warranties for HP products and services are set forth in the express warranty statements accompanying such products and services. Nothing herein should be construed as constituting an additional warranty. HP shall not be liable for technical or editorial errors or omissions contained herein.