

tel. 049 222 900, fax 049 426 450 e-mail: tepex@tepex.hr
www.tepex.hr

USER MANUAL FOR EXPLOSION PROTECTED PENDANT LIGHTING FITTING, TYPE PLFM ...-.

Doc. No: TEPEx.RS.008 | Ver : 5 | Date: 11.2014.

SADRŽAJ

1.	Manufacturer	1
2.	General safety information's	1
3.	Purpose	2
4.	Product compliance	2
5.	Degree of protection and technical data	2
6.	Туре	3
7.	Mounting and installation	4
8.	Dimension	4
9.	Inspection, maintenance, repair and overhaul	4
10.	Spare part and accessories	5
11.	Responsibility and authorization	6
12.	Storage and transport	6
13.	Manufacturer's warranty	6
14.	Marking	6

1. MANUFACTURER

TEP Ex d.o.o.

Prilaz dr. Franje Tuđmana 6 HR-49210 ZABOK

Tel: +385 49 222 900 Web: www.tepex.hr

2. GENERAL SAFETY INFORMATIONS



The user manual contains basic information about the product. Mounting, installation, usage and maintenance should be carried out under this user manual to provide and ensure safe operation within the nominal characteristics. This user manual complement national Regulation and Standards. The responsible person shall ensure their implementation. Failure off implement this user manual can reduce explosion protection and endanger people, property and the environment. Any improper and illegal actions as well as non-compliance with the provisions of this user manual excludes all responsibility by manufacturer side.

Before installation/commissioning:

- Carefully read all instructions,
- Execute proper training of responsible personnel,
- Check that the contents of these instructions is fully understandable by the responsible personnel,
- Make sure that all the requirements and national Regulations as well as all special security measures are applied.

In lack of understanding:

- Contact the manufacturer.

During operation:

- Ensure that this user manual and other work instructions are available to the responsible staff at all times,
- Check the implementation of these instructions and all other safety user's instructions

3. PURPOSE

Explosion proof pendant lighting fitting, type PLFM ...-. is intended for general lighting in industrial with potentially explosive atmosphere, in Zones 1, 2 and in areas endangered by explosive and flammable mixtures of dust and air in Zones 21, 22 accordance with EN 60079-10-1/-2: 2009.

4. PRODUCT COMPLIANCE

Design of lighting fitting is accordance with the standard EN 60598-1:2008 and all related standards.

The product is in compliance with Regulations concerning equipment and protective systems for use in potentially explosive atmosphere.

The product complies with the ATEX Directive 94/9 EC and standards:

- EN 60079-0:2012.
- EN 60079-1:2007,
- EN 60079-7:2007,
- EN 60079-31:2009.

The product has been developed, manufactured and tested according to the existing state of technique accordance with the standards EN 9001:2008 and EN ISO / IEC 80079-34:2011.

The product is in compliance with the LV Directive 2006/95 EC.

The product is in compliance with the RoHS Directive 2011/65 EU.

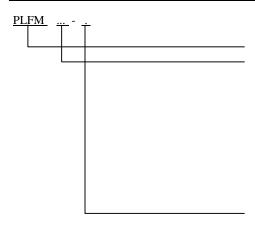
The product is in compliance with EMC Directive 2004/108 EC.

5. DEGREE OF PROTECTION AND DATA

Certificate:	EXA 14 ATEX 0056X				
Category and	II 2G Ex d e IIC T6-T3 Gb				
explosion protection:	II 2G Ex d e IIC T6-T3 Gb II 2D Ex tb IIIC T80°C – T155°C Db				
Ambient temperature:	$-20^{\circ}C \le T_a \le +40^{\circ}C$				
Mechanical protection:	IP66, category 1				
Resistance to shock:	IK 08				
Class of protection:	I (PE - protective earthing)				
Rated voltage:	-230 V (-10% / +6%) / 50 Hz				
	- PLFM FLASH see selection table				
Rated power:	- see selection table				
Luminous flux	- see selection table				
Wiring:	- Radox 155 ili Betatherm 155, IEC 60228:2005 class 5, 1,5mm ²				
Connection terminals inside housing:	- tree-pole plug and socket terminals for connection $L + N + PE; 2,5 mm^2$				
	max, solid, stranded				
Connection terminals inside Ex e junction	- terminals of multiwire bushing for connection $L + N + PE$; 2,5mm ² solid,				
box:	stranded				
	- it is possible through wiring				
Ex e cable glands and plugs	- two Ex e SPU 25 cable glands ISO 25 II 2G Ex e IIC Gb II 2D Ex tb				
	IIIC Db for diameter cable Ø7-15 mm in accordance EN 62444:2013				
	Certificate: EXA 14 ATEX 0009X				
	- two Ex e TEPEx plugs, II 2G Ex de IIC Gb II 2D Ex tb IIIC Db in accordance				
	EN 62444:2013				
	Certificate: EXA 14 ATEX 0009				
Connection terminals inside Ex d e adapter	- terminals for connection L + NE + PE; 2,5 mm ² ,				
ADP 23/1:	- solid, stranded				
Adapter ADP 23/1:	- type ADP 23/1, $\langle x \rangle$ II 2G Ex d e IIC Gb II 2D Ex tb IIIC Db, for cable \emptyset_x 7-15 mm				
	Certificate: EXA 14 ATEXU				
Connection cable for direct entry via Ev d	- connection on tree-pole plug inside housing for connection $L + N + PE$;				
Connection cable for direct entry via Ex d cable entries:	2,5mm ² solid, stranded				
Ex d cable gland	- SIB – ADR S.A.S II 2G Ex de IIC Gb II 2D Ex tb IIIC Db				
<i>6</i> ·· ·	Certificate: LCIE 05 ATEX 6146 X				
Tightening torque	- screws of Ex e terminal 1,2 Nm				
	- screws of Ex e cover of junction box 0,8 Nm				

- pressure nut of cable gland 2,5 Nm					
- 230V/50Hz 70/50W 1,00/0,76A λ =0,37 t_w =130°C Δ T=70/50K in					
accordance EN 61347-1:2008/A2:2013, Vossloh Schwabe, GmbH					
- E27, 250V, 4A, according to EN 60238:2004, Vossloh Schwabe, GmbH					
- 339 x 208 x 130 mm – PLFM 100 , PLFM 100/1 , PLFM 100/2 , PLFM					
100/3, PLFM 20 LED, PLFM FLASH					
- 380 x 208 x 130 mm – PLFM 70 HSE					
- 3,5 kg - PLFM 100 , PLFM 100/1 , PLFM 100/2 , PLFM 100-3 , PLFM					
FLASH					
- 4,5 kg - PLFM 20 LED , PLFM 70 HSE					
- allowed only vertical mounting – PLFM 100/1					
- allowed deviation from the vertical max. 30 °- PLFM 100 , PLFM 100/2 ,					
PLFM 100/3, PLFM 20 LED, PLFM FLASH					

6. TYPE



basic type code

maximal wattage and type of sources:

- 100 A incandescent lamp 100W max,
 - A ECO halogen lamp 105W max,
 - QT halogen lamp 100W max.
- 100/1 LME mixed discharge lamp 100W max.
- 100/2 TC-SB compact fluorescent lamp 23W max.
- 100/3 LED BULB lamp 15W max.
- 20 LED LED MODUL special 20W max.
- FLASH XENON MODUL special 5W max.
- 70 HSE HSE-I high pressure sodium discharge lamp 70W,
 - HSE-I high pressure sodium discharge lamp 50W.

Type of entries:

- 1 indirect entry type with Ex e junction box,
- 2 indirect entry type with Ex d adapter ADP 23/1,
- 3 direct entry type with Ex d cable gland.

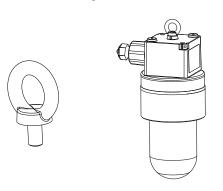
Type of reference sources:

Model code	Max. wattage	LBT marking	Nominal voltage	Luminous flux	Lamp holder	Temp. class (gas)	T _{0 MAX} (dust)	OSRAM type	PHILIPS type	Another supplier
						T _a =40°C	T _a =40°C			
PLFM	100 W	A	230V	1340 lm	E27	T4	130°C	ı		GE Lighting - Rough Service GLS - Clear
100	116 W Osram 105 W Philips	A ECO	230 V	2135 lm Osram 1980 lm Philips	E27	T4	130°C	Halogen Classic A ECO	EcoClassic A - shape	-
	100 W	QT	230 V	1800 lm Osram	E27	T4	130°C	Halolux Ceram Eco	-	-
PLFM 100/1	100 W	LME	230 V, 50 Hz	1100 lm	E27	Т3	155°C	-	ML Mixed Light lamps	-
PLFM 100/2	22 W Osram 23 W Philips	TC-SB	230 V, 50 Hz	1440 lm	E27	Т6	80°C	Osram Deluxe- Intelligent Longlife	Master PL - Electronic	-
PLFM 100/3	12 W Osram 13 W Philips	LED	230 V, 50 Hz	810 lm Osram 1055 lm Philips	E27	Т6	80°C	Parathorm Ledotron Classic A	Master LED bulb	-
PLFM 20 LED	20 W	LED modul	230 V, 50 Hz	1300 lm	-	Т6	80°C	-	-	Vossloh LED LR 42
PLFM FLASH	5 W	XENON	10–100 V DC 110 V AC 230 V AC	4J/90Hz		Т6	80°C	-	•	RS Components - Miniature Xenon beacons
PLFM	70 W	HSE		5900 lm Osram 5600 lm Philips	E27	T4	130°C	Vialox NAV-E 70W/I	SON 70W I E27 CO 1CT	-
70 HSE	50W	HSE	230 V, 50 Hz	3600 lm Osram 3500 lm Osram	E27	T4	130°C	Vialox NAV-E 50W/I	SON 50W I E27 CO 1CT	-

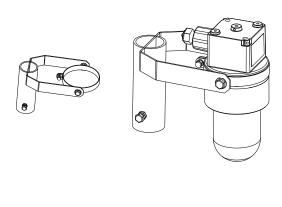
7. MOUNTING AND INSTALLATION

Mounting of the lamp:

- With vertical suspension on the bolt with ring bolt head M8 witch is twisted in the housing and further blocked from self-loosening



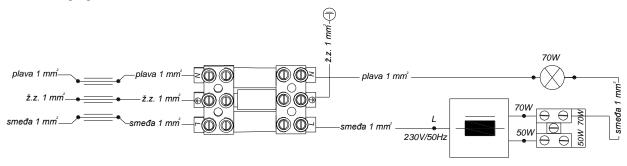
Mounting on the tube 2" and blocking it with two M10 screws



Before opening the housing, unscrewing the assembly of the protective glass, mechanical release should be carried out by unscrewing the blocking screws M4x14 ISO 4027 in the framework of the glass. Removing the lamps is only allowed in the not energized state. Not energized state must be ensured by the exclusion of the voltage at the master switch. It is recommended only to install sources listed in the source table.

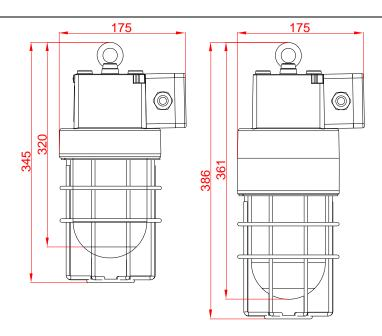
Electrical connection is made by connecting the power cable to the terminal connection terminals L - phase conductor, N - neutral, PE - protective earth. For direct entry of cable, electrical connection is made by connecting the power cable to the plug.

Type PLFM 70 HSE is factory wired for High pressure sodium source of 70W and connection diagram is shown in the following figure:



If the user wants to install High pressure sodium source of 50W, it is necessary that the brown phase conductor which is connected to the lampholder E27 is reconnected to the two-pole terminal from 70W to 50W.

After each opening lamp protective fitting must be protected with "Baplex" protective agents (manufacturer's recommendation).



9. INSPECTION, MAINTENANCE, REPAIR AND OVERHAUL

Inspections are carried out in accordance with IEC 60079-17:2014, general and special conditions of manufacturer and users Regulations and includes supervision of parts on which the explosion protection depends, especially:

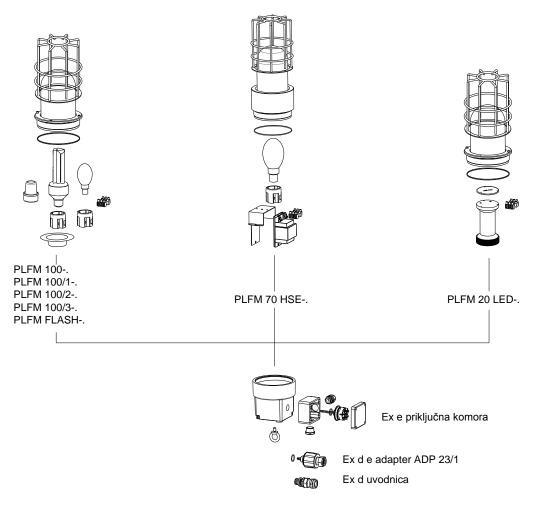
- that the housing, all part of housing, replacement glass and gaskets without rupture and damage,
- that the housing completely closed with replacement glass compound and that mechanical blockage against self opening is done,
- that the cable gland, plug, adapter, pressure nut of cable gland, screws cover of junction box and connection terminal are fastened with nominal torque.

All the repairs are performed by the manufacturer or the manufacturer's authorized personal and the original parts must be provided according to the product documentation, all in accordance with EN 60079-19:2011.

If repair or any other procedure are performed on the product by unauthorized person, all producer responsibility for the product and the warranty and the manufacturer's declaration of conformity becomes invalid.

10. SPARE PART AND ACCESSORIES

SKETCH	DESCRIPTION	CODE	SKETCH	DESCRIPTION	CODE
	Replacement glass PLFM	PLFM 10 - 120		plug and socket terminals	PLFM 10-180
Commence of the commence of th	Gasket PLFM	PLFM 10 - 140		Adapter ADP 23-1	PLFM 20 - 110
	Heat sink SET PLFM	PLFM 10-180		Ex e cable gland SPU 25	SPU 25
	Lamp holder PLFM	PLFM 10 - 150		Ex e plug SPC 25	SPC 25
30 6	Ballast SET PLFM	PLFM 10-170		Ex d cable gland	-



11. RESPONSIBILITY AND AUTHORIZATION

This instruction is the basic information about the product. It is completed by the corresponding national laws and regulations.

Production, use, certification and supervision are determined at the national level:

- a) Regulations concerning equipment and protective systems intended for use in potentially explosive atmospheres EU directive 94/9 EC (ATEX 95)
- b) Regulations on minimum requirements for safety and health protection of workers and technical inspection of facilities, equipment, installations and equipment in hazardous areas EU directive 1999/92/EC (ATEX 137). The responsible person shall ensure their implementation at the working facility.

12. STORAGE AND TRANSPORT

Transportation and warehousing of the lamps is only allowed in the original packaging, as outlined in a cardboard box.

13. MANUFACTURER'S WARRANTY

The manufacturer provides a warranty on the product for a period of one year under the provisions of this user manual and the law on obligations. This statement has the force of Warranty sheet.

Explosion-protected pendant lighting fitting, type PLFM ... - . - . is labeled with:

- warning plate on housing, type PLFM 100 - . , PLFM 100/1 - 1 , PLFM 100/1 - 2 , PLFM 70 HSE - .:

WARNING

DO NOT OPEN WHEN ENERGIZED

AFTER DE-ENERGIZED DELEY
FIVE MINUTES BEFORE OPENING

- warning plate on housing, type PLFM 100/2 - . , PLFM 100/3 - . , PLFM 20 LED - . , PLFM FLASH - .:

WARNING

AFTER DE-ENERGIZED DELEY FIVE MINUTES BEFORE OPENING DO NOT OPEN WHEN AN EXPLOSIVE ATMOSPHERE IS PRESENT

- warning plate on housing, type PLFM 100/1-3:

WARNING

DO NOT OPEN WHEN ENERGIZED AFTER DE-ENERGIZED DELEY FIVE MINUTES BEFORE OPENING USE CABLE SUITABLE FOR A MINUMUM TEMPERATURE +90°

- marking plate with technical data on housing and inside housing:



E27

P-

II 2G Ex d e IIC T6 GbII 2D Ex tb IIIC T80°C Db

13 W LED

EXA 14 ATEX



IEP Ex

II 2G Ex d e IIC T4 GbII 2D Ex tb IIIC T130°C Db

E27

Œχ

PLFM 100-.

100W QT

(€₀₇₂₂

IP66

230V/50 Hz

Œx>

PLFM 100-.

116W A ECO



II 2G Ex d e IIC T4 GbII 2D Ex tb IIIC T130°C Db

E27

(€₀₇₂₂

IP66

230V/50 Hz







```
Modarska 69. Zagraf. Croatia

PLFM 70 HSE-
50 W HSE-I

I 12G Ex d e IIC T4 Gb

II 2D Ex tb IIIC T130°C Db

EXA 14 ATEX . . . . P-

DAT.
```

- 1) entered type of sources
- ²⁾ entered the number of certificates
- ³⁾ entered the number of individual tests
- 4) entered a date