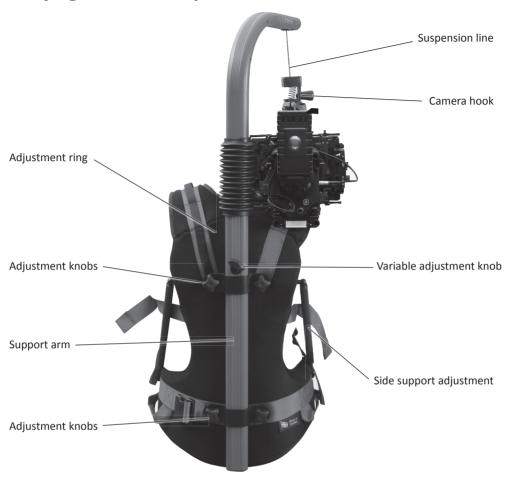


Easyrig 4 CINEMA Specifications



Weight	3,9 kg (8.6 lbs)
Height (mounted)	100–105 cm (39–41 in)
Height (folded)	63 cm (25 in)
Suspension line (fully stretched)	90 cm (35 in)
Maximum load with 400N	18 kg (40 lbs)

Designed and made in Sweden - www.easyrig.com



Congratulations on your new Easyrig 4 VARIO!

Easyrig 4 VARIO is patented and specially designed by a photographer for professional photographers. It can be used with both video and film cameras with different camera weights. Easyrig 4 VARIO is manufactured in Sweden and has been ergonomically tested with optimal results.

Easyrig 4 VARIO gives you the advantages of both a handheld camera and tripod mounted camera; i.e. with the speed and mobility of the handheld camera you can still achieve steady pictures. Easyrig 4 VARIO relieves your back and shoulders. The load is redistributed to the hips so that you can concentrate on the actual filming. You won't suffer from a strained back or shoulders as you would from normal handheld shooting and you will be able to work for longer periods of time.

After you are finished with your Easyrig 4 VARIO. Loose power with the adjustable knob and fold it and put it in the specially designed Petrol bag that your Easyrig 4 VARIO is delivered in.

Easyrig 4 VARIO will be your best tool when you do movies, commercials and many other hand-held situations where stability is crutial and freedom to is essential.

To get most out of your Easyrig 4 VARIO, please read this user manual carefully.

Have fun!



Using the Easyrig 4 VARIO

It is as simple to put the Easyrig 4 VARIO on as it is with a backpack. Just don't forget to adjust it so it feels comfortable.

The weight of the camera should primarily be on your hips. It is important that the support bar is vertical – if it is lopsided the load will be unevenly distributed on the hips and the camera might hit the bar.

The hip belt should be tightened so that the rig doesn't slide down or around the hips. The shoulder straps are mainly for balancing the Easyrig, and prevent it from tilting.

If the support arm is too high or too low, first try adjusting the support arm in relation to the hip and back support, or change position of your hips. It is also possible to adjust the tube inside the support bar, but that might require adjusting the tightness of the suspension line. Note that there must not be more than 10 cm (4 in) between the lower end of the tube and the adjustment ring.

When attaching the hook onto the camera, you might find it easier to put the camera on a table or a bench first. Try and find the right balance of the camera before you secure the hook.

Don't forget to fasten the safety line.

Hip shots

Easyrig 4 VARIO gives you the freedom to shoot from various levels. You simply move the camera down from your shoulder as you would in an ordinary handheld situation – only now you don't feel more than a fraction of the camera's weight. When shooting at hip level, lean backwards when pushing the camera forward, thus minimizing the load on your back. The length of the suspension line makes it possible to move the camera as far as your arms reach.



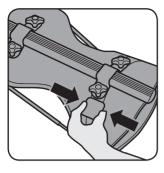


Fig. 1 Undo the buckle and unfold the support arm.



Fig. 2 Let the tube slide into the support arm.



Fig. 3 Hook the camera onto the camera hook. If the camera is falling down, turn the knob for more power.



Fig. 4 Turning the knob clockwise gives you more power on the line. When the camera stops falling down, the power on the line is ok.



Fig. 5

Put on your Easyrig 4 Vario. Adjust the hip-belt until you find the rig comfortable. **Pull the belt tightly.**



Fig. 6

Attach your camera to the Easyrig 4 VARIO. Use your middle finger to open the hook. Secure the hook by turning the knob clockwise. **Fasten the safety line.**

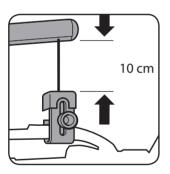


Fig. 7

Leave a gap of approx. 10 cm (25 inch) between the camera hook and the support arm.

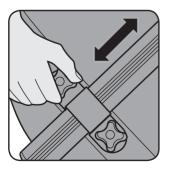


Fig. 8

If adjustment is needed, loosen the knobs and move the hip and back support to find the right position.



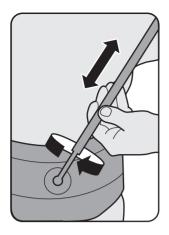


Fig. 9

By adjusting the side supports you will move the weight on your hips.


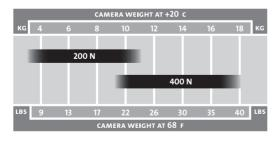


Fig. 10

Adjust the chest strap if necessary, but don't pull it too tight. All the weight shall be on your hips. Your Easyrig 4 VARIO is now ready to be used.

Powered shock absorber selection guide:



Serial No and Vario absorber size:




Safety precautions!



Always hold the camera when working with the Easyrig 4 VARIO. There is a safety strap which you attach to the camera and hook onto the vest.

Never undo the hip belt buckle when the camera is attached to the Easyrig 4 VARIO! The weight of the camera will pull the top of the Easyrig 4 VARIO down, and you might lose control of the camera.



If you fall into water when wearing the Easyrig 4 VARIO, it's important to get the equipment off quickly. Just release the hip belt and shoulder strap buckles and slide the shoulder strap over your arm.

Be especially careful when filming in rough terrain. Make sure you wear comfortable shoes and clothing.

If you work with the Easyrig 4 VARIO under special con-ditions, i.e. in a car, boat, plane or helicopter, make sure to use a safety belt or harness.

Some practical advice

- Try to keep the camera as close to your body as possible, to avoid unnecessary strain on your back.
- When you have the maximum power of your Easyrig 4 Vario it can happen that you loose power. Then you need to lift the camera to the highest position to regain power.
- When filming upwards, you might find it easier if you have the camera tucked under your arm.
- When filming at hip or knee level you can remove the eye piece in order to see better. You could also attach an LCD screen, to get better control of the shot.
- When shooting at hip level during longer periods of time, rest the camera on the hip belt to increase stability.
- Avoid getting your clothing creased under the hip belt since it may cause discomfort.
- Use the Easyrig 4 VARIO for transporting your camera to and from the filming site.
- When folding your Easyrig 4 VARIO, always make sure to put the upper part of
 the support arm inside the hip belt and fasten the buckle at the back of the hip
 belt. This will prevent the suspension line from wearing.
- When filming with a cable, fasten it to the Easyrig 4 VARIO in order to maintain stability.
- If you don't use your Easyrig 4 VARIO for more than a couple of months, make sure to store it standing up. Otherwise the shock absorber gasket might dry out.

"Easyrig is an effective ergonomic relief aid for back and shoulders, intended for TV cameramen working with hand held cameras. A considerable load relief has been ascertained. The aid provides a good basis for improvement of back health. The results show that this aid can give long-term benefits in the form of improved back health, work effectiveness and picture quality."

Elisabeth Schell, Authorized ergonomist and registered physiotherapist, Swedish Television



Easyrig agents

Australia Lemac Sydney

14-16 Punch Street Artarmon NSW 2064 Sydney Phone: +61 2 9438 4488 Fax: +61 2 9438 3399 e-mail: lemac@lemac.com.au

Lemac Melhourne 2 Griffiths Street Richmond VIC 3121 Phone: +61 3 9429 8588 Fax: +61 3 9428 3336

web: www.lemac.com.au

Lemac Brisbane 5 Exhibition Street Bowen Hills QLD 4006 Phone: +61 7 3252 9777 Fax: +61 7 3252 9877

Avisvs Electronics GmbH Felbigergasse 38 1140 Wien Phone: +43 1 41 960 10 Fax: +43 1 41 960 07 e-mail: office@avisys.at web: www.avisys.at

Bangladesh

Film Trust 81 North South Road, 1st Floor Bijoynagar Dhaka - 1000 Phone: +880-2-831 6514, 935 Fax: +880-2-831 9388 e -mail: filmtrust@agni.com

Belgium

ARC Cinevideo Houtweg 24 1130 Evere 1140 Brussels Phone: +32 2 770 96 30 Fax: +32 2 736 28 77 e-mail: tino@arc-cinevideo.com web: www.arc-cinevideo.com

ES Video Facilities Technologielaan 3 3001 Heverlee Phone: +32 16 40 40 20 Fax: +32 16 40 51 60 e-mail: info@esvideo he web: www.esvideo.be

Tv Connections Karel De Grotelaan 48 Blvd Charlemagne 1000 Brussel Phone: +32 (0)2 230 55 92 Fax: +32 (0)2 230 42 70 Mobile: +32 (0)475 48 38 65 e-mail: info@tvconnections.be web: www.tvconnections.be

Precision Camera Inc. 181 Carlaw Avenue Toronto Ontario MAM 2SI Phone: +1 416 461 3411 Fax: +1 416 461 4869 web: www.pci-canada.com e-mail: iim@pci-canada.com

Support Communication Inc. 4949 E. Metropolitain Montreal Quebec H1R 1Z6 Phone +1 514 865 1839 Fax: +1 514 642 1542 e-mail: supportcommunication@ videotron.ca

China

Videotech Consultants Company 13B, Fuk Shing Mansion 89 Ma Tau Wai Road Hung Hom, Kln, Hong Kong Phone: +852 2764 9763 Fax: +852 2362 5996 e-mail: videotechhk@vahoo. web: www.videotechhk.com

Colombia

Congo Films S.A. Carrera.65 No.81-85 Bogotá D.C. Phone: +57 1 6304792 Fax: +57 1 2319041 e-mail: sales@congofilms.tv web: www.congofilms.tv

Cyprus

PMS Imaging Ltd 11 Dighenis Akritas Av. P.O.Box 22315 1586 Nicosia Telephone: +357 2 746 746 Fax: +357 2 438 209

Czech Republic

Noon Filmtechnik s.r.o. Jihlavská 16/610 140 00 Prague Phone: +420 261 262 111 Fax: +420 261 262 560 e-mail: noonfilm@volny.cz web: www.noon.cz

Denmark

Zimmermann Film & Videoteknik Vaerkstedsvei 4, 2 sal 2500 Valby Phone: +45 33 25 85 25 Fax: +45 33 25 85 23 e-mail: mail@zimmermann.dk weh: www.zimmermann.dk

United Broadcast & Media Solutions Postal address: P.O Box 117191 Courier address: Showroom #1, Rashid Al Majid Building, Airport Road, Dubai, U.A.E. Phone: +971 4 2827171 Fax: +971 4 2827373 VideoCon: +971 4 2822967 e-mail: sales@ubms.biz weh: www.uhms.hiz

New-Vision Media & Cinema Services 11 Al-Zafraa St., Agouza, Giza. Phone: +20 2 33031014 Fax: +20 2 33042796 Mobile: +20 (0) 101453223 e-mail: civil200@hotmail.com / info@nvmcs.com web: www.nvmcs.com

Egypt Plus 12 Soliman Abaza street Mohandseen Giza 12311 Phone: +20 2 7613484 / 7496419 / 3380529 Fax: +20 2 7/196/119 e-mail: mseif@egyptplus.net

Finland

Qualitron Oy Ab Vitikka 4 02630 Espoo Phone: +358 (0)9 2510 1622 Fax: +358 (0)9 2510 1690 Mobile: +358 (0)50 4653 561 e-mail: pekko.larjo@gualitron.fi web: www.qualitron.fi

Pro Av Saarikko Oy Otakuja 2 02150 Espoo Phone: +358 207 428 700 Fax: +358 207 428 701 e-mail: palaute@proav.fi web: www.proav.fi

France

Fmit 2 Rd de la Libération Urbanarc 1 Bat A3 93284 Saint Denis Phone:+33 1 48 13 90 10 Fax:+33 1 48 13 90 13 e-mail: emit@wanadoo.fr

GCC Countries

(Bahrain, Kuwait, Oman, Oatar, Saudi Arabia, and the United Arab Emirates) United Broadcast & Media Solutions Postal address: P.O Box 117191 Courier address: Showroom #1. Rashid Al Majid Building, Airport Road, Dubai, U.A.F. Phone: +971 4 2827171 Fax: +971 4 2827373 VideoCon: +971 4 2822967 e-mail: sales@ubms.biz web: www.ubms.biz

Germany

Chrosziel GmbH Klausnerring 6 85551 Heimstetten Phone: +49 89 901 09 10 Fax: +49 89 447 08 61 e-mail: info@chrosziel.de web: www.chrosziel.de

Greece

M C Manios Cine Video Equipment Center Arahneou 14 115-22 Athens Phone: +30 210 645 2995 Fax: +30 210 645 2997 e-mail: info@mcmanios.gr web: www.mcmanios.gr

Vijay Cine Services (P) Ltd. G-10, Anurag Business Centre Near Amar Talkies Chembur, 400071 - Mumbai Phone: +91 22 2520 5997 / 6799 3461 / 9797 5227 Fax: +91 22 6798 8342 e-mail: info@vijaycineservices.com e-mail: amrutparab@vahoo.com web: www.vijaycineservices.com

Band Pro Film Video Inc. Hasolelim 3 Tel-Aviv 67897 Phone: +972 3 562 1631 Fax: +972 3 562 1632 e-mail: petrol@ompetrol.com web: www.petrolbags.com

Italy

Cartoni S.p.A. Via Giuseppe Mirri 13 00159 Rome Phone: +39 06 438 2002 Fax: +39 06 435 88293 e-mail: cartoni@cartoni.com web: www.cartoni.com

lanan

Suzuki Enterprises Inc. Daiichi Nishiva bld 2f 1-7-3 Hatagaya, Shibuya-Ku Tokyo 151-0072 Phone: +81 3 5350 8235 Fax: +81 3 5350 8237 e-mail: info@sei8404.com web: www.sei8404.com

Jugoslavia

MOPS d.o.o. Panirnica 26 ∆220 Skofia Loka Slovenia Phone/Fax: +386 4 512 18 39 Mobile: +386 (0)41 70 63 10 e-mail: mops@siol.net

Kores

Diaital Sun Woo Co. Itd #505, E-tech Valley, #51-37, Wonhyo-ro 3-ga, Yongsan-Ku, Seoul Phone: +82 2 704 1330 Fax: +82 2 704 1380 e-mail: sales@dsw.co.kr weh: www.dsw.co.kr

Human Network Broadcast RM501 SungWooNetVill 919 Mok dong Yangcheon-Gu Seoul, Korea 158-051 Phone: +82 2 2168 2040 Fax: +82 2 2062 2014 e-mail: hnb@ihnb.co.kr web: www.ihnb.co.kr

Malaysia

AAB Network Sdn. Bhd. No: 41-1, Jalan 5/76 B Desa Pandan 55100 Kuala Lumpur Phone: +603 92005581 Fax: +603 92006694 e-mail:ayob@aab.com.my Weh: www aah com my

The Netherlands

Fofic B V Kruvderlaan 35 3431 BM Nieuwegein Phone: +31 30 6044422 Fax: +31 30 6047944 e-mail: sales@fofic.nl web: www.fofic.nl

Vocas Sales & Services Larensweg 121 1221 CL Hilversum Phone +31 35-6233 707 Fax: +31 35-6233 997 e-mail: j.verlinden@vocas.nl web: www.vocas.nl

Norway

Bright A/S Brenneriveien 11 0182 Oslo Phone: +47 2298 2222 Fax: +47 2298 2223 e-mail: post@brighttech.no web: www.brighttech.no

Philippines

MQ Lighting Enterprises Inc. G/F Lydia Building #39 Polaris Street, Bel-Air Village 1209 Makati City Philippines Phone: +63 2 890 8858, +63 2 896 1455 Fax: +63 2 896 4675 e-mail: minda.sales@ malighting.com warren@mglighting.com maloy@mglighting.com web: www.mglighting.com

Poland

Studiotech Poland Sp. z.o.o. ul Taneczna 18 A Pl 02-829 Warszawa Poland Phone: +48 22 644 1025 Fax: +48 22 648 0171 E-mail: asekrecka@studiotech. web: www.studiotech.com.pl

Romania

4K Broadcast Solutions SRL. Office/Showroom: Magura Vulturului str. 42, sector 2 02174 Bucharest, Romania Phone: +40 31 710 25 67 Fax: +40 31 710 25 68 e-mail: office@4k.ro web: www.4k.ro

Russian Federation

Sintex Kasatkina st. 11, build 3 Moscow Phone: +7 495 258 5979 (multichanel), 686-3088 Fax: +7 495 258 5979 e-mail: mail@sintex.ru web: www.sintex.ru

Singapore

Professional Equipment People

Pte Itd 7 Magazine Road #03-03 Central Mall Singapore 059572 Phone: +65 536 2688 Fax: +65 536 2188 e-mail: pepsin@pacific.net.sg

Slovenia, Bosnia-Hercegovina, Serbia, Croatia

MOPS d.o.o. Panirnica 26 4220 Skofia Loka Slovenia Phone/Fax: +386 4 512 18 39 Mobile: +386 (0)41 70 63 10 e-mail: mops@siol.net

South Africa

Zimele Broadcasting Services 1 td P.O. Box 917/16 Auckland Park Johannesburg 2006 Phone: +27 (11) 770 97 60 Fax: +27 (11) 770 97 80 e-mail: sales@zimele.com weh: www.zimele.com

Snain

Ceproma, S.A. Arturo Soria, 106 Chalet 3 28027 Madrid Phone: +34 91 408 60 12 Fax: +34 91 408 28 54 e-mail: info@ceproma.com web: www.ceproma.com

Switzerland

Schweizer AG Professionelle Videotechnik Lättenstrasse 37 CH-8952 Schlieren Phone: +41 (0)43 810 3737 Fax: +41 (0)43 810 3738 e-mail: sales@schweizervideo.ch e-mail: info@schweizervideo.ch web: www.schweizervideo.chg

Turkey

Siama Guniz Sokak 23 / 8 Kavaklidere 06700 Ankara Phone: +90 312 4662169/ +90 312 4662170 Fax: +90 312 4662175 e-mail: sigmases@sigmases. web: www.sigmases.com

IJК

Production Gear Ltd Millennium Studios Elstree Way

Borehamwood WD6 1SF Herts United Kingdom Phone: +44 (0)20 8236 1212 Fax: +44 (0)20 8236 1414 e-mail: info@productiongear.co.uk web: www.productiongear.co.uk

Hkraina

Enaineer Service Ltd. 1 Shevtsova Str. 03113 KIEV Phone: +38 (044) 458 49 74 Fax: +38 (044) 458 49 73 e-mail: info@iservice.kiev.ua web: www.serv.com.ua

USA

16x9 Inc. 28314 Constellation Road Valencia, CA 91355 Phone: + 1 661 295 3313 Fax: +1 661 295 3314 e-mail: iamesl@16x9inc.com web: www.16x9inc.com

Abel Cine Tech Inc. 609 Greenwich St. 5th Floor New York, NY 10014 Phone: +1 888 223 1599 Phone: +1 212 462 0100 Fax: +1 212 462 0199 e-mail: info@abelcine.com web: www.abelcine.com

If there is no agent in your country, please contact our Swedish head office directly:

Easyrig AB

Anumark 231 905 95 Umeå Sweden Phone/fax: +46 90 77 60 01 e-mail: info@easyrig.se web: www.easyrig.com

Updated agents information can be found on our website

Easyrig 4 VARIO limited Warranty

Manufacturer's products are warranted to be free from defects caused by faulty materials or workmanship for a period of two years from the date of purchase. The liability of the Manufacturer under this warranty is limited to repairing, replacing, or at its option issuing credit for any of its products which are returned by purchaser during such period provided, however, that:

- A. Warranty card is properly filled out and returned to Manufacturer within 30 days of purchase.
- B. Defective merchandise is returned to Manufacturer accompanied by a report of findings indicating the basis of/for rejection and with transportation charges paid by the purchaser.
- C. That such defects exist and have not been caused by abuse, misuse, neglect, improper installation or assembly, repair, alteration or accident.

In no event shall Manufacturer be liable for collateral or consequential damages of any nature. This warranty is in lieu of all other warranties expressed or implied.

Easyrig 4 VARIO Warranty Information Card

Registration of your newly bought Easyrig can also be done on our website www.easyrig.com.

[please fill in and mail within 30 days of purchase]

Name				. Title
Address				
City			Postal code	
Country				
Phone			Fax	
E-mail				
Easyrig serial No				
Vario absorber size	200N	□ 400N		
Purchase location/	company			. Date
Please send to:			or fax to: +46 90 77 60	01

Anumark 231 S-905 95 Umeå

Sweden Thank you!