

1. Introduction	2
2. How to Apply Citrix Service	
	6

1.Introduction

Citrix is a web enable remote emulation software which allow you to access application (Notes, ERP, etc...) as working inside Etron office.

2. How to Apply Citrix Service

Please issue a [Outgoing Service] requisition to apply the service. Choose what kinds of services you would like to use: Notes system, Big M system, CRM system, and so on.

Your requisition will be send to your 1^{st} manager for approval, MIS may spare $1 \sim 3$ days to process your requisition. You will have a final notification.

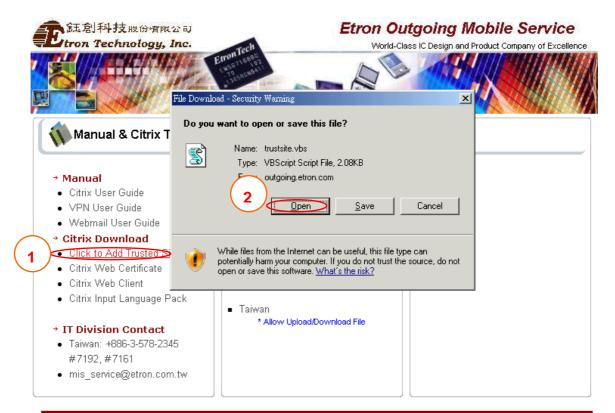
3. System requirement for Citrix Client

Windows platform

- Operating System : Windows XP 、 Windows 2003 and above.
- Memory: 512 MB and above.
- Disk Space : 50 MB free and above.
- Network bandwidth: 200 kbps and above.
- Software & Component :
 - ✓ Internet Explorer
 - ✓ Trust Sites
 - ✓ Citrix Web Certificate
 - ✓ Citrix Web Client
 - ✓ Citrix input language Pack



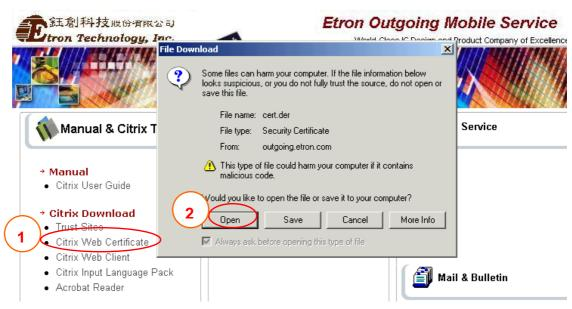
4.Trust Site

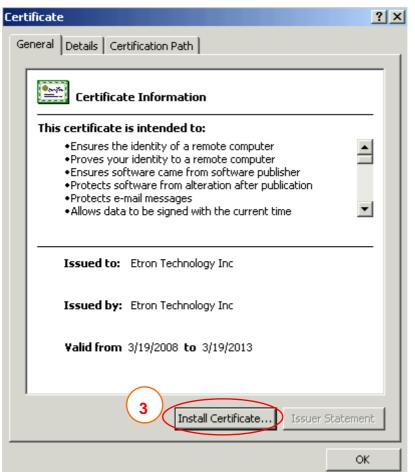


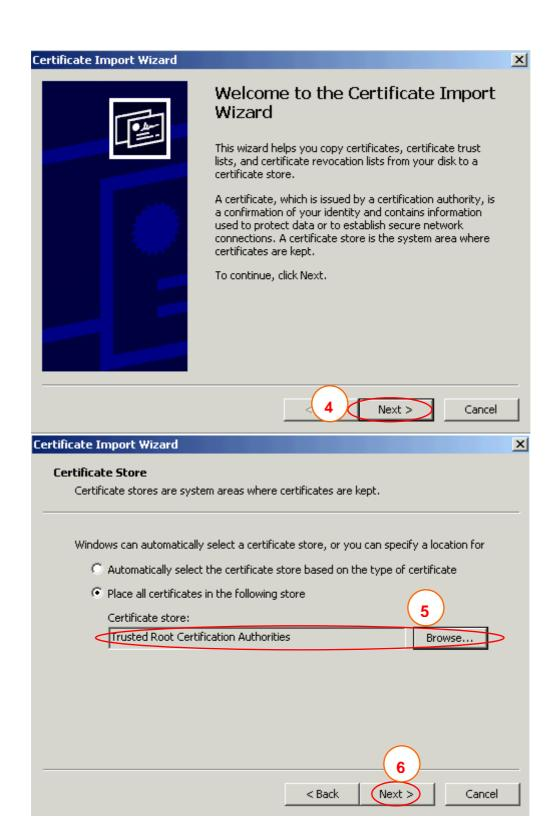
Copyright 2005-2010 © Etron Technology, Inc. All rights reserved



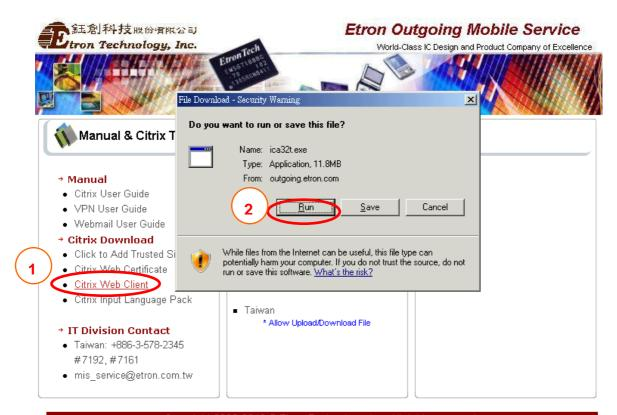
5.Citrix Web Certificate





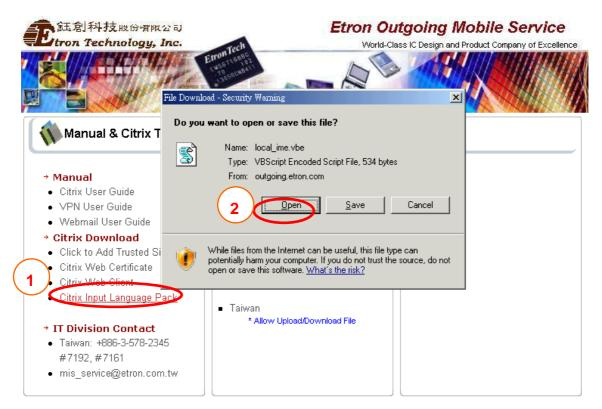


6.Install Citrix Web Client



Copyright 2005-2010 © Etron Technology, Inc. All rights reserved.

7. Citrix input language Pack

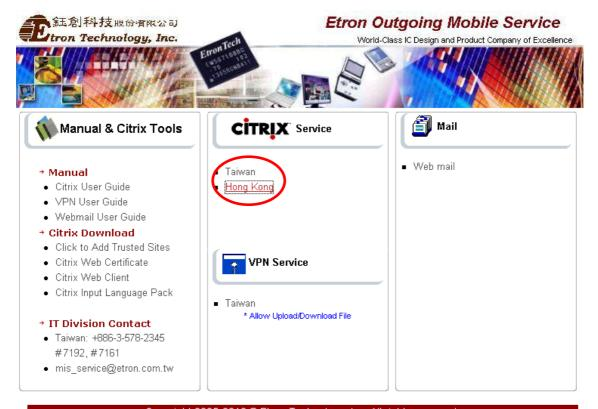


Copyright 2005-2010 © Etron Technology, Inc. All rights reserved.

8.Start Citrix

According to place, choose Citrix Service: Taiwan or Hong Kong.

The latest Policy: Citrix Service ban any upload/download.



Copyright 2005-2010 © Etron Technology, Inc. All rights reserved