Mark VI

Multiple Arc Welding System

Quick Specs

Heavy Industrial Applications

Construction Rental Fleets Fab Shops Petro Chemical Shipbuilding Training Facilities Maintenance

Processes

Stick (SMAW) CC
TIG (GTAW) CC
Air Carbon Arc (CAC-A)
Cutting and Gouging CC
Flux Cored (FCAW) CV
MIG Spray Transfer (GMAW)
with Voltage-Sensing Feeder CV

Voltage Range cc: 20-315 A

CV: 10-30 V (with CC/CV Module)

Max. Open-Circuit Voltage

CC: 75 VDC CV: 38 VDC

CC/CV Low OCV Module: 26 VDC ±2 V

Weight Mark VI: 1725 lb (784 kg)

Mark VI-2: 1575 lb (718 kg)

The Power of Blue®

Multiple capabilities CC or CC/CV. Versatility and outstanding arc

Versatility and outstanding arc welding performances in both CV (MIG) and CC (TIG and Stick). The CC/CV module has a high quality arc for welding with cored wires. Miller does not recommend that the CC/CV module be used for short circuit transfer MIG welding. The CC module has the same great arc characteristic as the Gold Star 302.

Rugged and durable enclosure **steel frame** protects system.

Capable of **four to six welding arcs**, Miller's unique modules are designed for easy removal and connection. If you need only four arcs today, purchase the Mark VI-2. If you have a requirement for more arcs, additional modules (CC or CV) are available for purchase.

Weighs less than one ton which makes it portable when secured on a flatbed, construction truck, or when moved by one-ton hoist. Fits through 36 in (914 mm) door opening.



Optional Low OCV in CC/CV modules reduces maximum open-circuit voltage to 26 volts in CC and CV modes when not welding.

Adjustable arc control lets you get in tight without sticking the electrode. An electrode compensation circuit ensures arc control performance regardless of the electrode size.

Hot Start™ makes it easy to start difficultto-start Stick electrodes, such as E-6010 and E-7018.

Line voltage compensation keeps output power constant even if primary input power varies by $\pm 10\%$, ensuring consistent weld performance.

Operator identification label helps operators remember who is using which module.

60 Hz models have two **115 V GFCI duplex receptacles** which supply 15 amps of auxiliary power. 50 Hz models have one 220 V and one 115 V duplex receptacle.

14-pin receptacle provides quick, direct connection to Miller wire feeders and accessories.

Work connections are electrically isolated from the frame, and service panels in chassis provide easy access to internal parts for routine maintenance.



Welder is warranted for 3 years, parts and labor. Original main power rectified parts are warranted for 5 years.





Miller Electric Mfg. Co.

An Illinois Tool Works Company 1635 West Spencer Street Appleton, WI 54914 USA

International Headquarters

Phone: 920-735-4505 USA FAX: 920-735-4134 Canadian FAX: 920-735-4169 International FAX: 920-735-4125

Web Site

www.MillerWelds.com



Specifications (Subject to change without notice.)





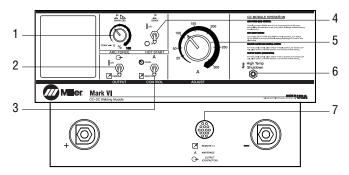




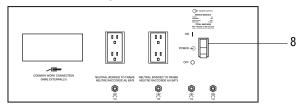
Rated Welding Output at 44 Volts DC	DC Amperage/ Voltage Range	Max. Open-Circuit Voltage (DC)			at 750 400 V			, .		KVA	KW	Dimensions	Net Weight
Single Module 250 A at 60% Duty Cycle	20-315 A in CC Mode	75 VDC in CC Mode	164	97	92	91	84	82.5	66.1	65.2	41.9	H: 65 in (1651 mm)	Mark VI : 1725 lb
Main Transformer 60 Hz: 750 A at 100% Duty Cycle	10-30 V in CV Mode with	38 VDC in CV Mode with CC/CV Module										W: 56-3/4 in (1442 mm)	(784 kg) Mark VI-2:
1500 A at 25% Duty Cycle 50 Hz: 750 A at 60% Duty Cycle 1160 A at 25% Duty Cycle	CC/CV Module	26 VDC ±2 V with CC/CV Module and low OCV										D. 34-1/4 III	1575 lb (718 kg)

Control Panel

UPPER PANEL FOR CC UNITS

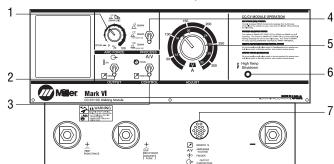


LOWER PANEL




- 1. Arc Force Control
- 2. Remote/On Output Contactor Control
- 3. Remote/Panel Output Amperage Control
- 4. Hot Start On/Off Switch
- 5. Amperage Adjustment Control
- 6. High-Temperature Shut Off Indicator
- 7. 14-Pin Remote Receptacle
- 8. Power On/Off Switch

UPPER PANEL FOR CC/CV UNITS



LOWER PANEL



- 1. Arc Force Control
- 2. Remote/On Output Contactor Control
- 3. Remote/Panel Output Amperage Control
- 4. Process Selector
- 5. Amperage/Voltage Adjustment Control
- 6. High-Temperature Shut Off Indicator
- 7. 14-Pin Remote Receptacle
- 8. Power On/Off Switch

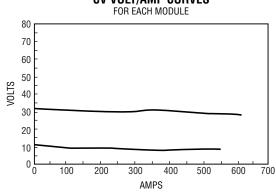
Performance Data

CC VOLT/AMP CURVES

FOR EACH MODULE

80
60
20
100
200
300
400
500
DC AMPS

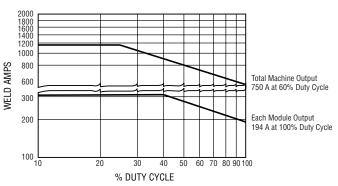
CV VOLT/AMP CURVES



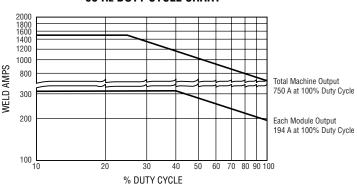


Performance Data (continued)

50 Hz DUTY CYCLE CHART



60 Hz DUTY CYCLE CHART



Genuine Miller Accessories

Process Selector Control #042 872

Allows you to easily change weld processes without changing cables—from MIG to TIG or TIG to Stick. Also for use with dual wire feeders and applications where electrical isolation and/or polarity reversing of weld current is required.

Stick Hook-up Kit

#173 851 50 ft (15.2 m) 2/0 cable Includes electrode holder, weld cable and work cable with clamp.

MIG Hook-Up Kit

#173 856 25 ft (7.6 m) 2/0 cable Includes gas hose assembly, lugged weld cable assembly and work cable with clamp.



HF-251D-1 High-Frequency Arc Starter/Stabilizer #042 388

This portable 250 A, 60% duty cycle unit adds high frequency to the welding circuit to help start the arc when using the TIG (GTAW) process. Operates on 115 VAC 50/60/100 Hz. See Lit. Index No. AY/5.1.

Wire Feeders



SuitCase™ 8RC #194 938 SuitCase™ 12RC #194 940

Compact, portable, constant-speed wire feeder with remote voltage control. For .030-5/64 in (0.8-2 mm) hard and flux cored wires. Holds up to an 8 in, 14 lb (8RC) or 12 in, 44 lb (12RC) spool of wire. See Lit. Index No. M/6.5.



SuitCase™ 8VS Wire Feeder #194 890 SuitCase™ X-TREME™ 12VS Wire Feeder #195 500

Lightweight, portable, voltage-sensing wire feeders include secondary contactor and gas valve. Require drive roll kit. See Lit. Index Nos. M/6.4 and M/6.41.

Remote Controls and Switches



RFCS-14 Foot Control #043 554 Heavy-duty foot current and contactor control. Includes 20 ft (6 m) cord and 14-pin plug.



RCC-14 Remote Contactor and Current Control #151 086

Rotary-motion fingertip control. Fastens to TIG torch using two Velcro strips. Allows complete current and contactor control at operator's fingertips. Includes 28 ft (8.5 m) cord and plug.



RCCS-14 Remote Contactor and Current Control #043 688

Up-and-down rotary-motion fingertip control. Great for applications that require a finer amperage control. Includes 28 ft (8.5 m) control cord.



Genuine Miller Accessories (continued)

Remote Controls and Switches



RHC-14 Hand Control #129 340

Miniature hand control for remote current and contactor control. Dimensions: 4 x 4 x 3-1/4 in (102 x 102 x

82 mm). Includes 20 ft (6 m) cord and 14-pin plug.



RMLS-14 #129 337

Momentary- and maintained-contact rocker switch for contactor control. Push forward for maintained contact and back for momentary contact. Includes 20 ft (6 m) cord and 14-pin plug.

Extension Cables for 14-Pin Plugs to 14-Pin Sockets #122 973 25 ft (7.6 m) #122 974 50 ft (15.2 m) #122 975 75 ft (22.8 m)

Extension cords make a direct connection between the power source and the accessory control. No messy splicing or adapting required.

Ordering Information

Power Source and Options	Stock No.	Description	Qty.	Price
Mark VI-2 (Four Modules)	#903 588 #903 588-01-1	230/460/575 V, 60 Hz With Tweco connectors		
Mark VI CC (Six Modules)	#903 512 #903 569	230/460/575 V, 60 Hz 380/400/415/440-460 V, 50/60 Hz		
Mark VI CC/CV (Six Modules)	#903 645 #903 660 #903 645-01-1 #903 645-02-1	230/460/575 V, 60 Hz 380/400/415/440 – 460 V, 50/60 Hz Low OCV modules With Cam-Lok connectors and Low OCV		
Single CC Module	#903 661	CC module, 50/60 Hz		
Single CC/CV Modules	#903 646 #903 659 #903 899	CC/CV module, 60 Hz CC/CV module, 50/60 Hz CC/CV, Low OCV modules		
Stick Accessories				
Stick Hook-up Kit	#173 851	2/0 cable, 50 ft. Includes electrode holder, weld cable and work cable with clamp		
Stick Electrodes				
TIG Accessories				
HF-251D-1	#042 388	HF arc starter/stabilizer		
Torch and Consumables				
Tungsten				
MIG Accessories				
SuitCase™ 8RC	#194 938	See Lit. Index No. M/6.5		
SuitCase™ 12RC	#194 940	See Lit. Index No. M/6.5		
SuitCase™ 8VS	#194 890	See Lit. Index No. M/6.4		
SuitCase™ X-TREME™ 12VS	#195 500	See Lit. Index No. M/6.41		
MIG Hook-Up Kit	#173 856	2/0 cable, 25 ft. Includes gas hose, weld cable, work cable w/ clamp, and regulator/flowmeter		
Remote Controls				
RFCS-14	#043 554	Foot control		
RCC-14	#151 086	Fingertip control		
RCCS-14	#043 688	Fingertip control		
RHC-14	#129 340	Hand control		
RMLS-14	#129 337	Momentary- and maintained-contact switch		
Extension Cords	#122 973 #122 974 #122 975	25 ft (7.6 m) 50 ft (15.2 m) 75 ft (22.9 m)		
Miscellaneous				
Process Selector Control	#042 872			
Primary Power Cord				
Gas Cylinder				
Gas Hose and Fittings				

Date: Total Quoted Price:



Distributed by: