outdoor Liberty, Collection,



Dual Side Burner/Sink Unit



BFG-30BS 30" Dual Side Burner/Sink with optional cart, side shelves, wood inserts and back bar

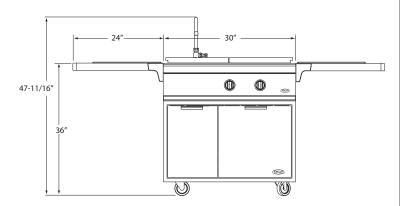
Everyone desires all of the conveniences they have in their indoor kitchen when they are cooking outdoors. Now, with the Liberty Collection's Dual Side Burner/Sink unit you can have them. With a sink fully integrated into your outdoor appliances you can easily fill pots and wash your hands. Suitably placed next to the dual side burners, filling your pot no longer requires a trip indoors.

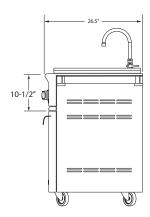
ADDITIONAL FEATURES:

- 2 x 17,000 BTU side burners
- Platform style grates allow easy movement from one burner to the other
- Sink can be hard plumbed or portable
- Flat stainless steel covers included

Dual Side Burner/Sink Dimensions (with optional grill cart)

Dual Side Burner/Sink Model: BFG-30BS Cart Model: CAD-30 (shown with optional side shelves)

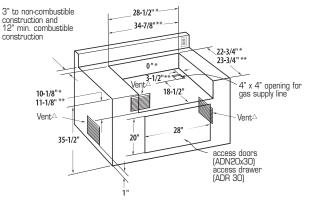




MODEL NUMBER	BFG-30BS
SIDE BURNERS	2 @ 17,000 BTU/HR
SHIPPING WEIGHT (SIDE BURNER/SINK HEAD)	120 LBS.
SHIPPING WEIGHT (OPTIONAL CART)	120 LBS.
SHIPPING DIMENSIONS (SIDE BURNER/SINK HEAD) (HEIGHT X WIDTH X DEPTH)	32" X 32" X 16"

Dual Side Burner/Sink Island Preparation

Dual Side Burner/Sink Model: BFG-30BS



- * Standard cut-out dimensions for non-combustible enclosure ** Insulated jacket cut-out dimensions for combustible enclosure
- △ Island installation to use minimum of 3 vents providing
- 10 square inches per vent (typical)

Ordering Data:

Please specify gas type (natural or propane) when ordering

Gas Requirements:

- Natural

 1/2" NPT male with a 3/8" flare adapter

 Operational Pressure: 4" W.C.

 Supply Pressure: 6" to 9" W.C.

Propane

- 1/2" NPT male with a 3/8" flare adapter
- LP hose with a quick disconnect & fitting are shipped connected
- Operational Pressure: 10" W.C.
- Supply Pressure: 11" to 14" W.C.

Power Requirements:

9V battery

Island Ventilation Requirements:

It is recommended that adequate ventilation holes must be provided in the base of an enclosure in the event of a gas leak.

Side Burner/Sink Placement:

DO NOT build side burner/sink under overhead unprotected combustible construction. Use only in well-ventilated areas. These units are for outdoor use only. If located in a consistently windy area (oceanfront, mountaintop, etc.) a wind break will be required.

Conversion Kits:

NG to LP and LP to NG conversion kits are available from your

Accessories

- Stainless Steel Cart (CAD-30)
 Dual side burners for built-in application
 Stainless Steel Access Doors for built-in application
- Stainless Steel Access Drawers for built-in application
- Insulated Jacket for built-in application
- Brazilian Cherry Chopping Board that fits in cart optional side-shelf
- Vinyl Grill Cover
- Wok and Wok Ring for use on side burners

We encourage you to find out more about these features and learn how they can make your cooking experience more enjoyable by visiting our learning page at:

Because of continuing product improvement these specifications are subject to change without notice.