Classic Boat Connection Orders 507-344-8024 Fax 507-344-8056 Classicboatconnection.com Your one stop source for all of your boat restoration needs.



Red for runabouts - Blue for cruisers 9 1/2 x 21" \$39

FLAGRRC Red Cotton FLAGRRN Red Nylon FLAGRBC Blue Cotton FLAGRBN Blue Nylon



+ - Care Holde

Yacht Ensign

 ENSIGN18P 12 x 18" Polyester \$36

 ENSIGN18N 12 x 18" Nylon
 \$28

 ENSIGN24C16 x 24" Cotton
 Call

 ENSIGN24P16 x 24" Polyester
 \$38

 ENSIGN24P16 x 24" Nylon
 \$28

 ENSIGN24P16 x 24" Polyester
 \$38

 ENSIGN24P16 x 24" Nylon
 \$28

 ENSIGN30P 20 x 30" Polyester
 \$42

 ENSIGN30N 20 x 30" Nylon
 \$35

Chris Craft Cotton Pre-War Burgee FLAGBUR15C 10 x 15" \$44 FLAGBUR18C 12 x 18" \$44



Chris Craft Straight Pennant



FLAGSRC Red Cotton\$39FLAGSRN Red Nylon\$39FLAGSBC Blue Cotton\$39FLAGSBN Blue Nylon\$39

Stainless Steel Flag Clips FLAGCLIPS Pair of Stainless Steel Skipper Flag Clips \$7

Classic Rubber & Vinyl Flooring



Black Ribbed Rubber - Original style, 8 ribs per inch. Ribs run lengthwise down roll.

BLKRIB \$24 a running foot in 6 foot wide rolls-black **Pyramid Vinyl Flooring** - Original style used in many Chris Crafts. Non-skid surface great for sailboats too. **WHPYR** \$16 a running foot in 3 foot wide rolls-white **BLKPYR** \$16 a running foot in 4 foot wide rolls-black

Free flooring samples available - call 507-344-8024.

Chris Craft Decals

Peel and stick Chris Craft pre and post war style decals. Apply to the second plank down of your boat.	Chris-	Craft
DECAL Post-war Silver and W	hite	\$15
DECPRE Pre-war Gold and Bl	ack	\$15
DECHOL Holiday decal with 3	3 stars	\$23
DECGAR Garwood decal		\$19

Crash Pad

Half round 1 1/2 inch diameter closed cell material. Will not absorb water. Sold by the running foot or by 100' roll.

CRASHCrash Pad price per foot\$4CRASHREELCrash Pad 100 ft reel\$310

Open M-F, 9 am to 4 pm Central 507-344-8024 Orders shipped same day

MasterCard

Chris + Craft

Silicon Bron			Silicon Bronze Flat Head Square Chromed Brass Wood Screws				
	od Screw 100		Drive Wood Screv				
SBFF634	6 X 3/4	\$12.50	SBSQF634 6 X	3/4 \$12.75	CHRM612	6 X 1/2	\$32.00
SBFF61	6 X 1	\$14.00	SBSQF61 6 X	1 \$13.50		6 X 3/4	\$37.00
SBFF6114	6 X 1 1/4	\$19.75	SBSQF834 8 X	3/4 \$16.85		6 X 1	\$41.00
SBFF6112	6 X 1 1/2	\$21.00	SBSQF81 8 X	1 \$19.65	CHRM6114	6 X 1 1/4	\$46.00
SBFF834	8 X 3/4	\$16.25	SBSQF8114 8 X	1 1/4 \$23.75	CHRM6112	6 X 1 1/2	\$48.50
SBFF878	8 X 7/8	\$17.00	SBSQF8112 8 X	1 1/2 \$29.25	CHRM81	8 X 1	\$49.00
SBFF81	8 X 1	\$19.75	SBSQF8134 8 X	1 3/4 \$38.85	CHRM811 4	8 X 1 1/4	\$53.00
SBFF8114	8 X 1 1/4	\$22.50	SBSQF82 8 X	2 \$40.25	CHRM8112	8 X 1 1/2	\$59.00
SBFF8112	8 X 1 1/2	\$26.50	SBSQF101 10 X	X 1 \$35.25	CHRM813 4	8 X 1 3/4	\$73.00
SBFF8134	8 X 1 3/4	\$35.25	SBSQF1011410 X	\$36.50	CHRM82	8 X 2	\$74.00
SBFF82	8 X 2	\$36.50	SBSQF1011210 X	X 1 1/2 \$42.00	CHRM101	10 X 1	\$75.00
SBFF101	10 X 1	\$37.75	SBSQF1013410 X	X 1 3/4 \$43.55	CHRM1011	2 10 X 1 1/2	\$77.00
SBFF10114	10 X 1 1/4	\$34.00	SBSQF102 10 X		CHRM141	14 X 1	\$107.00
SBFF10112	10 X 1 1/2	\$39.00	SBSQF1021210 X		Screws sold	as singles [pi	rice each]
SBFF10134	10 X 1 3/4	\$41.25			CHRM1411	E 14 X 1	\$1.50
SBFF102	10 X 2	\$50.25	Statutory Bronze	Plated Stain-	CHRM1413	34E 14 X 1 3/4	\$1.75
SBFF10212	10 X 2 1/2	\$66.50	less Steel 100 Pa		Call for oth	er chrome sci	ews sizes
SBFF103	10 X 3	\$74.00			Chromod B	rass Wood So	rows
Screws sold	as singles [pri		Phillips Self-Tap			otted 100 Pac	
SBFF12114F		\$.75	BPOP6112 6 X 1				
	12 X 2	\$.85	BPOP81 8 X 1	\$24.00	CS612	6 X 1/2	\$32.00
SBFF12212F		\$1.00	BPOP8114 8 X 1		CS634	6 X 3/4	\$37.00
SBFF123E	12 X 3	\$1.20	BPOP8112 8 X 1	1/2 \$28.00	CS61	6 X 1	\$41.00
SBFF12312F		\$1.35	Statutory Bronze	Plated Silicon	CS6112	6 X 1 1/2	\$44.00
SBFF124E	12 X 4	\$1.60	Bronze 100 Packs		CS81	8 X 1	\$49.00
	er and longer s				CS8114	8 X 1 1/4	\$53.00
bronze screw	0		Frearson Wood S		CS 8112	8 X 1 1/2	\$59.00
Silicon Bron			BPOF61 6 X 1	\$42.00	CS8134	8 X 1 3/4	\$73.00
	d Screw 100 l	Parks	BPOF6114 6 X 1		CS101	10 X 1	\$75.00
SBSF612	6 X 1/2	\$10.50	BPOF6112 6 X 1		CS10112	10 X 1 1/2	\$77.00
SBSF658	6 X 5/8	\$10.30 \$11.20	BPOF81 8 X 1	\$42.00		as singles [p	
SBSF634	6 X 3/4	\$11.20 \$11.50	BPOF8114 8 X 1		CS121	12 X 1	\$1.25
SBSF61	6 X 1	\$16.00	BPOF8112 8 X 1	1/2 \$53.00	CS141	14 X 1	\$1.50
SBSF6114	6 X 1 1/4	\$18.75	Stainless Steel 0	val Phillips		er chrome sci	
SBSF6112	6 X 1 1/4	\$20.00	Self-Tapping Scr	•	Wood Sci	rew Shank	Sizes
SBSF834	8 X 3/4	\$19.50	STOP 61 6 X 1	\$9.75	No. 6	No.12	
SBSF81	8 X 1	\$19.75	STOP 6114 6 X 1		No. 8		
SBSF8114	8 X 1 1/4	\$23.50	STOP6112 6 X 1		No. 10	No. 14	
SBSF8112	8 X 1 1/4 8 X 1 1/2	\$25.50 \$26.50	STOP81 8 X 1		NO. 10	110. 14	
SBSF8134	8 X 1 3/4	\$35.25	STOP8114 8 X 1		We try to st	lick to our por	tod)
SBSF8134 SBSF82	8 X 2	\$35.23 \$36.50	STOP8112 8 X 1			tick to our pos	
SBSF82 SBSF101	0 A 2 10 X 1	\$30.30 \$32.75				ces, but recei	
SBSF101 SBSF10114	10 X 1 10 X 1 1/4	\$32.73 \$34.00	Frearson 2 Inch D			in fuel & meta	
	10 X 1 1/4 10 X 1 1/2	\$34.00 \$39.00	F1 For #6 screws	\$7		very hard to p	
SBSF10112 SBSF10134	10 X 1 1/2 10 X 1 3/4	\$39.00 \$41.25	F2 For #8-10 screw			t our web site	
SBSF10154 SBSF102	10 X 1 5/4 10 X 2	\$41.25 \$51.25	F3 For #12-14 scre			icboatconnec	uon.com
SBSF102 SBSF10212	10 X 2 10 X 2 1/2	\$66.50	Long enough for couns screws. <i>Not</i> the same a		for up to da	ite prices.	J
SDST 10212	10 A 2 1/2	φ 00. 50	screws. <i>Not</i> the same a	s puunps.			

Silicon Bronze Carriage Bolts 1/4" x 20 threads per inch

	s per men
SBOLT142	1/4 X 2 \$6.50
SBOLT1421/4	1/4 X 2 1/4 \$6.65
SBOLT1421/2	1/4 X 2 1/2 \$6.75
SBOLT143	1/4 X 3 \$6.85
SBOLT1431/2	1/4 X 3 1/2 \$7.00
SBOLT144	1/4 X 4 \$7.10
SBOLT1441/2	1/4 X 4 1/2 \$7.25
SBOLT145	1/4 X 5 \$7.50
SBOLT1451/2	1/4 X 5 1/2 \$7.75
SBOLT146	1/4 X 6 \$8.00
SBOLT1461/2	1/4 X 6 1/2 \$8.50
SBOLT147	1/4 X 7 \$9.00
SBOLT148	1/4 X 8 \$10.00
SBOLT149	1/4 X 9 \$11.00

Silicon Bronze Hex Nuts

1/4" x 20 threads per inch

SBNUT14 1/4" Hex Nut \$.20

Silicon Bronze Washers - 1/4" Flat Washers SBWASH14 1/4" Flat Washer \$.20 Lock Washers

SBLOCK14 1/4"Lock Washer \$.20

Silicon Bronze Carriage Bolts 5/16" x 18 threads per inch

5/16 X 2 **SBOLT5162** \$8.00 SBOLT51621/2 5/16 X 2 1/2 \$8.20 SBOLT5163 5/16 X 3 \$8.25 SBOLT51631/2 5/16 X 3 1/2 \$8.35 SBOLT5164 5/16 X 4 \$8.50 SBOLT51641/2 5/16 X 4 1/2 \$8.75 SBOLT5165 5/16 X 5 \$9.00 SBOLT51651/2 5/16 X5 1/2\$10.50 SBOLT5166 5/16 X 6 \$11.00 SBOLT51661/2 5/16 X6 1/2\$13.75 **SBOLT5167** 5/16 X 7 \$14.00 **SBOLT5168** 5/16 X 8 \$14.75

Silicon Bronze Hex Nuts 5/16" x 18 threads per inch SBNUT516 5/16" Hex Nut \$.30

Silicon Bronze Washers - 5/16" Flat Washers

SBWASH5165/16"Flat Washer \$.25 Lock Washers SBLOCK5165/16Lock Washer \$.25

Silicon Bronze Carriage Bolts 3/8" x 16 threads per inch 3/8 X 2 SBOLT382 \$7.75 SBOLT3821/2 3/8 X 2 1/2 \$8.00 SBOLT383 3/8 X 3 \$8.50 3/8 X 3 1/2 \$8.75 SBOLT3831/2 SBOLT384 3/8 X 4 \$9.25 3/8 X4 1/2\$10.00 SBOLT3841/2 SBOLT385 3/8 X 5 \$10.25 3/8 X5 1/2\$10.50 SBOLT3851/2 3/8 X 6 \$11.00 SBOLT386 SBOLT387 3/8 X 7 \$11.75 SBOLT38712 3/8 X7 1/2\$12.00 SBOLT388 3/8 X 8 \$12.50 Silicon Bronze Hex Nuts 3/8" x 16 threads per inch SBNUT38 3/8" Hex Nut \$.40 Silicon Bronze Washers - 3/8" Flat Washers SBWASH38 3/8" Flat Washer \$.30 Lock Washers SBLOCK38 3/8" Lock Washer \$.30 Slotted Oval Head Silicon Bronze Strut Bolts 1/2"-13 **SBOVSB123** 1/2 X 3 \$10.75 SBOVSB123121/2 X 3 1/2 \$11.15 **SBOVSB124** 1/2 X 4 \$12.70 SBOVSB124121/2 X 4 1/2 \$13.85 **SBOVSB125** 1/2 X 5 \$14.15 **SBOVSB126** 1/2 X 6 \$14.40 **SBOVSB127** 1/2 X 7 \$16.20 **SBOVSB128** 1/2 X 8 \$16.95 **SBOVSB129** 1/2 X 9 \$17.50 **SBOVSB1210** 1/2 X 10 \$18.80 \$22.50 **SBOVSB1212** 1/2 X 12 Slotted Oval Head [Domestic] Silicon Bronze Strut Bolts 3/8"-16 **SBOVSB383** 3/8 X 3 \$9.15 SBOVSB384 3/8 X 4 \$9.75 SBOVSB385 3/8 X 5 \$10.30 3/8 X 6 \$10.60 SBOVSB386 3/8X 7 \$12.30 SBOVSB387 3/8 X 8 \$12.60 SBOVSB388 3/8 X 9 \$13.55 SBOVSB389 **SBOVSB3810** 3/8 X 10 \$14.30

Cylinder Head Stud , Nut & Washer [Fits Hercules K & M series engines] STUDBOLTStud, Nut,Washer \$10.30

Still can't find what you need?



This is only a small selection of the available fasteners from Classic Boat Connection. If you need it for your boat, chances are we have it! Some of the other fasteners we have include oval and round head wood screws, flat slotted machine bolts, lag bolts, and a full variety of nuts, nails, screws and washers. Call us with your fastener needs!

Statutory Brass 100 Packs Flush Type Finishing Washers

 BPFFW6 S. Brass Washer #6
 \$16

 BPFFW8 S.Brass Washer #8
 \$17

 BPFFW10 S.Brass Washer #10 \$18

Brass Finishing Washers Flush type 100 pack

 BFFW8 Brass Washer #8
 \$4.75

 BFFW10 Brass Washer #10
 \$7.38

Silicon Bronze P-M Nuts 100 pack SBPMN1024 10-24 P-M Nut \$19

SBPMN1024 10-24 P-M Nut \$19

Silicon Bronze Frearson Flat Head Machine Screw 100 pack

FFMS1011410-24 x 1 1/4\$35FFMS1011210-24 x 1 1/2\$37FFMS10210-24 x 2\$46

Silicon Bronze Threaded Nails 6,8,10,12,14, & 15 gauge in sizes from 1/2 to 5" for \$21 per pound

Interlux Filler Stains

STAINCC is the familiar red mahogany color used on most Chris Craft boats.STAINGAR is a browner mahogany color used on Gar Wood boats.



SANDUSKY

FILLER STAIN

PAIN

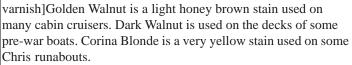
STAINCEN is a redder mahogany used on Century boats. All of these stains should be thinned with Interlux 333 thinner to roughly the consistency of thick paint. One can of stain will do a 17 foot boat inside and out. We recommend lint free

cotton rags for wiping down your boat after your filler stain dries.

STAINCC Interlux 573 Chris Craft Mahogany	\$30 pt
STAINGAR Interlux 42 Brown Mahogany	\$31 pt
STAINCEN Interlux 1579 Red Mahogany	\$35 pt
333 Interlux 333 Thinner	\$20 qt
RAGBOX 4 1/2 lb box of lint free cotton rags	\$25

Sandusky Filler Stains

Cordova is a sandy brown stain used on Chris Craft Continental, Capri, and Riviera king planks. Natural is an uncolored base used on king planks in many boats. [It appears gold after 8+ coats of



STAINCOR Sandusky Cordova Stain	\$35 qt
STAINGW Sandusky Golden Walnut Stain	\$35 qt
STAINWAL Sandusky Dark Walnut Stain	\$35 qt
STAINNAT Sandusky Natural Stain	\$35 qt
STAINCORIN Sandusky Corina Blonde Stain	\$35 qt
STAINLYMAN Sandusky Lyman Stain	\$35 qt
STAINSANCC Sandusky Chris Craft Stain	\$35 qt
STAINDRKPT Dark Pettit Mahogany Stain	\$35 qt
Call for other Sandusky Filler Stains.	

Pettit 1959 Copper Hard Racing Bronze Bottom Paint

When going down to bare wood, first apply a coat of Pettit Hard Racing Bronze thinned 25% with Pettit Brushing Thinner. Then follow up with two coats full strength of Pettit Hard Racing Bronze. Generally, 18 - 20 foot boats will use about one quart of bottom paint per coat and 23 foot boats will use about one and 1/2 quarts. Hard Racing Bronze won't stick to anti-fouling paint.



BRZRACE Pettit 1959 Hard Racing Bronze **BRZTHINNER** Pettit Brushing Thinner

Interlux Y999 Anti-fouling Hard Bronze Bottom Paint

Thin first coat 10% with Interlux 216 Special Thinner. Sand old paint with 120 grit paper. This product will only stick to other coats of hard antifouling paint. It will not stick to soft anti-fouling or non anti-fouling paint. Always sand lightly between coats. It is only available in gallon cans.



\$73 qt

\$22 qt

BRZANTIGY999 Interlux Anti-fouling Bronze\$189 gal216Interlux 216 Special Thinner\$18 qt



Phillipine Mahogany Bungs

Put a dab of yellow carpenter glue in hole and force bung in with pliers. Line up grain. Do about 40 at a time, scrub off excess glue with a brush and warm dish soap and water. After the glue dries, hack off bung with a chisel. Classic Chris Craft boats typically use 3/8" bungs.



BUNG 100 Pack 3/8" Mahogany Bungs	\$23
BUNG50 50 Pack Mahogany Bungs	\$12
BUNG14-50 50 Pack 1/4" Mahogany Bungs	\$10
BUNG12-50 50 Pack 1/2"Mahogany Bungs	\$13

Countersink & Plug Cutter Kit

Sturdy solid mahogany tool case contains five countersinks for wood screw sizes 6, 8, 10, 12, and 14 with 3/8" and 1/2" cutting diameters: five matching taper point drills, 3/8" and 1/2" stop collars; 3/8" and 1/2" wood plug cutters, and two hex keys.



\$133

\$19

\$43

COUNT CountersinkKit

COUNT964 Replacement 9/64"Countersink	\$10
COUNT1164 Replacement 11/64"Countersink	\$10
COUNTHEX Replacement 3/32" Hex Key	\$1
COUNTST38 Replacement 3/8"Stop Collar	\$4
COUNTST12 Replacement 1/2"Stop Collar	\$4
PLUG38 Replacement 3/8" Bung Cutter	\$15
PLUG12 Replacement 1/2" Bung Cutter	\$19
BIT6 Replacement 9/64" Taper Point Drill Bit	\$7
BIT8 Replacement 11/64" Taper Point Drill Bit	\$7
BIT10 Replacement 13/64" Taper Point Drill Bit	\$8
BIT12 Replacement 7/32" Taper Point Drill Bit	\$8
BIT14 Replacement 1/4" Taper Point Drill Bit	\$9

Git-Rot

Git-Rot is a two part epoxy that penetrates wood and prevents further spread of dry rot. It cures to a hardness greater than the original untreated wood. Git-Rot fills the hairline cracks to completely saturate the wood.



GIT4 Git-Rot 4 oz GITPT Git-Rot pint

Special order parts

Looking for a part that you can't find in our catalog? Either give us a call at 507-344-8024, email us at mail@classicboatconnection.com, or fax us a request at 507-344-8056. Try to give us a description of what you are looking for, and we will see what we can do. [Chris Craft part numbers are a big help, along with dimensions of the part.] Locating hard to find classic and antique boat parts is our specialty. Give us a call with your wish list.

Famowood Mahogany Wood Putty

Famowood putty is the only thing you should use to fill nicks and gouges where wood is to be stained and varnished. Readily accepts stain and sands easily. Cannot be shipped to Canada. Must be shipped in U.S. by ground shipment. Famowood tends to dry out very quickly. It is a good idea to also buy the Famo Solvent to refresh the putty as it dries out.



FAMO Famowood Wood Putty pint \$8 \$8 FAMOASH Famowood Ash [for blonde wood]pt FAMOSOL Famowood Wood Putty Solvent pint \$7 \$3 **CAULKTUBE** Empty caulk tube

BoatLife Release Caulk Remover

BoatLife Release is a sealant and adhesive remover that works on silicone, polyeurethane and polysulfide caulk. [It works on Life Caulk, Sikalflex and 3M 5200.] It also is good at removing glue and adhesive residue.



RELEASE Caulk and Adhesive remover [pint]

Sikaflex 291L0T Caulk

High quality permanent polyurethane white caulk that stretches or compresses up to 25 %. We recommend this caulk for deck and bottom seams no greater than 1/8". Sikaflex 291LOT cures in 5 days and can be painted over. Deck seams should be caulked after varnishing is complete. First clean varnish out of the seams, then mask off seams with 3M Fine Line Tape. Smooth the wet caulk with a teaspoon to leave a concave surface. Be careful with the removal of the Fine Line Tape in order to avoid a jagged edge on your seams. Generally it is time to strip the tape from the first seam after you have finished caulking your last seam. Do not leave tape on over night.

SIK291LOTW Sikaflex White Caulk 10.3oz \$13 SIK291LOTM Sikaflex Mahogany Caulk10.3oz \$13

Life Caulk

Life Caulk is a non permanent, easily removable mahogany seam caulk. It is especially good for 1/8 to 1/4" bottom seams where Sikaflex can't be used. Life Caulk can also be applied underwater and used for emergency repairs.

LIFEM Mahogany Life Caulk [1/12 of a gallon] **LIFEW** White Life Caulk [1/12 of a gallon]

Old parts wanted

Do you have old boat parts on that back shelf in your garage that you will never use? Running out of room in your workshop? Give us a call at 507-344-8024 or fax us a list at 507-344-8056 with your list of extra parts. If it is something we think we can use, we can either trade you restoration supplies for it or in some cases, pay you cash for your old parts. That old extra part may be the one part another one of our customers still needs. Give us a call and we will deal.

\$22

\$22

Smith's Clear Penetrating Epoxy Sealer [CPES]

Smith's Clear Penetrating Epoxy Sealer [CPES] is a two part epoxy that is used for sealing and stabilizing wood. It forms a semi-permeable membrane that slows absorption, yet allows evaporation if water absorption happens. It is especially good for use as a sealer of a new boat bottom [apply two coats] before it is bedded in 3M 5200.



SMCPESWPT Smith's CPES 2 Pint Kit\$44SMCPESWQT Smith's CPES 2 Quart Kit\$64SMCPESWGL Smith's CPES 2 Gallon Kit\$225

Smith's Tropical Hardwood Epoxy

Smith's Tropical Hardwood Epoxy glues any wood, hard or soft. Originally developed for marine applications, it will hold up to the constant beating and vibration common in everyday boat use. Due to a special wetting additive, oily woods, such as teak, need no special pretreatment beyond a fresh sand or sawcut surface. When cured it will have a toughness and hardness comparable to hardwood while still remaining highly flexible, so as to distribute stress over a wider area. Smith's Epoxy Cleanup Solvent



will disolve and clean up excess Tropical Hardwood Epoxy before it is cured. Use only in tempatures above 50 degrees. **SMHDEPOXY** Smith's Hardwood Epoxy 12oz \$28

Smith's Fill-It Epoxy Filler

Smith's Fill-It Epoxy Filler is a two part non-sag epoxy filler for the restoration of wood. It is easily sanded and cures overnight. Wood should first be prepared by cleaning and removing any loose finish, followed by sealing with Smith's



CPES [a few hours drying time is necessary on sanded wood before application of filler]. Smith's Fill-It Epoxy Filler should dry to a full cure overnight with tempatures at 68 degrees and above. **SMFILL12OZ** Smith's Epoxy Filler 2 Part 12 oz Kit \$28 **SMFILLQTS**mith's Epoxy Filler 2 Part QuartKit \$61

Smith's Epoxy Clean-Up Solvent

Smith's Epoxy Clean-Up solvent is the best way to clean up uncured Smith's Clear Penetrating Epoxy [CPES] or Hardwood Epoxy Adhesive.

SMCLEANUP Smith's Clean Up Solvent Quart \$17

3M 6000 Series Half Facepiece Respirators

3M 6000 Series Half Facepiece Respirators are commonly used for stripping, sanding, painting, sealing, and for mixing and applying two part epoxy systems. Each of our halfpiece assembly includes: one face piece, one pair of 3M 6001 organic vapor cartridges, two pairs of 5P71 Particulate



Prefilters, and one pair of 501 Particulate Filter Retainors. We also sell the replacement Organic Vapor [OV] cartridges for this respirator. Classic Boat Connection strongly recommends you use a respirator when working on restoring your boat.

3MRESPM 3M Respirator [medium]	\$41
3MRESPL 3M Respirator [large]	\$41
3MRESPC 3M Replacement OV Cartridge [pair]	\$16

Interlux Interprotect 2000E Barrier Coat

Interlux Interprotect 2000E is a two part self priming epoxy for protection against water absorption. It is used on bottoms after sealing them with two coats of Smith's CPES. [Allow the CPES to cure for 24 to 48 hours.] Apply 3 or 4 coats of Interlux Barrier Coat and allow it to cure 48 hours



\$122

before applying your bottom paint. It helps your bottom planking from absorbing water and thus expanding and contracting.

INTEPOXY Interlux Interprotect 2000E

3M 5200

3M 5200 Mahogany polyurethane caulk remains workable 4 hours after application, is tack free in 48 hours, and cures in 5 to 7 days. It is an extremely permanent caulk and should be used with some caution because it can be very difficult to remove.

3M5200M Mahogany 3M5200 Caulk [10 oz]	\$24
3M5200MCASE Mahogany 3M5200 Caulk - Case of 12	\$259
3M5200W White 3M5200 Caulk [10 oz]	\$16
3M5200WCASE White 3M5200 Caulk - Case of 12	\$156

Need restoration information for your project? Our website has, torque sequences, engine specifications, Chris Craft propeller specs, detailed pictures of our windshield rubber, bowlight lenses and stern pole globes, in depth product information and much more. We also feature internet specials for limited number items. Visit our website at: Classicboatconnection.com

6

Classic Boat Connection's tips for staining and varnishing your classic boat

Surface Preparation

Begin sanding mahogany with an 18 inch sanding board and 80 grit sandpaper, finish with 100 grit. Finer paper will not leave enough surface texture to fill with filler stain. An air file will get the job done the fastest, fairing out wavy or gouged planks remarkably well, but must be handled carefully or damage will result just as quickly. Do not sand with a disc sander, a belt sander, or an orbital finishing sander. You need the long block to get a level finish.

Staining

Use the correct filler stain for your model boat. Filler stain is a thick paste and is thinned with Interlux 333 thinner to a consistency of thick paint prior to use. Paint it on with a brush, there is no need to rub it in. Try to stain one whole side of the boat before the stain begins to dry. Rub with clean, lint free cotton rags. [We sell 4 1/2 lb boxes of lint free cotton rags in the filler stain section on page 4.]. If you allow it to become too dry, it will be very difficult to rub out. If you don't leave it on long enough, it will be too light. The amount of time required to set up will depend on temperature, humidity, and how much 333 you put in your stain mixture.

Sealing

Allow the stain to dry 3 to 4 days before sealing. Seal either with Pettit 2018 Clear Sealer or with varnish thinned 50 percent. We have better results with the Pettit Sealer. When using sealer, wear an organic vapor mask and have maximum ventilation. Do not use sealer by any open flame, it is extremely flamable. Apply two coats of sealer with a bristle brush. A sponge [foam] brush can disturb your stain. Just slop the sealer on like water, don't worry about the runs. Do not sand between coats of sealer, the sealer is too thin.

Sanding Board and Sandpaper

You should not use an electric finishing sander on your wood hull. A finishing sander will leave a wavy surface that is noticeable after varnishing. Our professional quality sanding board gives

you the large sanding surface you need to get a level finish on your boat. Start stripping with



\$32

Dayco Marine Stripper and a scraper. Then get the remaining stain out of the grain with a brass bristle pot scrubber brush [available at most grocery stores] and more Dayco Stripper. Do not begin sanding until the wood is completely clean. Start sanding with 80 grit paper and finish with 100 grit. Finer paper will not leave enough texture to fill with filler stain. 3M Gold Resin Bond Aluminum Oxide Paper is a very high quality sandpaper that

outlasts other sandpapers and resists loading. **BOARD** Sanding Board 16 x 2 3/4"

3M Gold Resin Bond Aluminum Oxide Paper 2 3/4"		
BOARD80	80 Grit 25 Yard Stick-It	\$64
BOARD100		\$64
BOARD120	120 Grit 30 Yard Stick-It	\$64
BOARD220	220 Grit 30 Yard Stick-It	\$64

Varnishing

When applying Epifanes varnish over existing varnish or urethane, wash the old surface with soap and water before sanding. Wash with large amounts of denatured alcohol and clean rags between every coat. Do not wipe down with mineral spirits, as it will dull the finish. Sweep your varnishing room the day before, allowing time for dust to settle. Hose the room down before varnishing, being careful not to get your boat wet. Your boat builds up a negative charge when you stroke it with the varnish brush. This charge attracts dust particles in the air. Spray your clothing and any plastic material with "Static Guard." Don't varnish on a windy day. When brushing Epifanes varnish or wood finish gloss, thin the first coat 50%, the second coat 25%, the third coat 15%, and additional coats anywhere from 0 to 7%. [If you use sealer, thin your first coat 25%.] Load the brush with just enough varnish for one stroke. Trust the flowing capabilities of Epifanes varnish. The brush marks and bubbles will flow out on their own. The most glossy finish is achieved with a minimum of brush strokes. Do not wipe the brush against the side of the can, as this will introduce air bubbles. When varnishing very large surfaces, you may use Epifanes Easy-Flow to extend the wet edge time.

Sanding

Do not sand the first two coats of sealer. Sand the first coat of varnish with 220 grit paper. Sand the second to sixth coat with 180 grit and the seventh to twelth coats with 220 paper. You should use at least 12 coats of Epifanes varnish for good ultra-violet protection. If you try to get by with fewer coats, the sun can penetrate to the lowest layer and lift it. If your boat gets a lot of use, you will need to apply a couple of coats of fresh varnish every two years to maintain proper ultra-violet protection.

Which should I use on my boat, Epifanes High Gloss Varnish or their Wood Finish Gloss?

Epifanes High Gloss Varnish and their Wood Finish Gloss are both tung oil, alkyd resin based finishes that are unsurpassed in their ultra-violet protection. There is, however, one very big difference. Wood Finish Gloss does not need to be sanded between coats as long as you recoat within 72 hours. This feature can save you an incredible amount of time and work when refinishing your boat. You only need to sand for appearance, not for adhesion. [If you need to wait longer than 72 hours between coats, you do need to sand the Wood Finish Gloss just as if you were using High Gloss Varnish.] We do, however, recommend you use the High Gloss Varnish for your last coat. The Varnish tends to flow out slightly better than the Wood Finish and makes the all important last coat just a little bit smoother.

Either way you choose to refinish your boat, you can rest assured that with either Epifanes High Gloss Varnish or Wood Finish Gloss, you will have the best ultra-violet protection for your valuable boat that money can buy.

Worried about shipping your supplies in cold weather? All of our products can handle any cold that Minnesota [or the rest of U.S] can throw at it! Nothing we carry is harmed by cold temperatures.

Epifanes Clear High Gloss Varnish and Wood Finish Gloss

Epifanes Clear High Gloss Varnish

Epifanes, the best marine finish money can buy, is favored by restorers and boat builders the world over for its mirror like finish, super fast build, and the longest life of any varnish on the market. Manufactured with tung oil, more ultraviolet filter than other varnishes, and urethane resins for superior exterior protection, it is simply the best finish available for your wooden boat. It provides a tough high-gloss finish. Contains no extra thinners - you thin it



yourself for greater control. Thin the first coat 50%, the second coat 25%, the third coat 15%, and additional coats anywhere from 0 to 7%. [If you used sealer, thin your first coat 25%.] Do not thin your last one or two coats. Apply 12 to 14 coats for base coats, then every year or two, add two coats to maintain your ultra-violet protection, as this protectant is used up by exposure to the sun. You need at least 12 coats to get good u.v. protection. If you try to get by with fewer coats, you may have lifting and flaking after one summer in the sun.

EPVAR1 Epifanes Clear High Gloss Varnish liter \$34 **EPVAR6** Epifanes Varnish 6 liter case price \$192 [Save \$2 a can, only \$32 per liter]

Epifanes Varnish [and Wood Finish Gloss] Accelerator

Epifanes Accelerator speeds the curing process of brush applied varnish and wood finish gloss without affecting gloss, longevity, or flowing capabilities. Although it does not allow you to shorten the time between coats, it speeds the curing process so the danger of dust wrecking your finish is greatly reduced. For cold or humid conditons, or any conditions, indoor or out, where dust is present. A little accelerator goes a long way. Add 5 to 7% accelerator to your varnish or wood finish gloss. [One liter will treat 3 cases of varnish or wood finish gloss.]



ifanes verharder & varnish accelerato



\$34

EPACC Epifanes Varnish Accelerator liter

Epifanes Easy-Flow [replaces Epifanes Stunt Oil]

Easy-Flow slows the curing time of Epifanes Varnish and Wood Finish Gloss, along with other single part and half synthetic paints and varnishes. Add between 5% and 10% when you are varnishing large surfaces and desire a longer wet edge time. \$25 **EPFLOW** Epifanes Easy-Flow liter

We encourage you to compare our Epifanes prices with other retailers. Buy from us and save up to 40% off retail.

Epifanes Wood Finish Gloss

Epifanes Wood Finish Gloss is very similar in every way except one to Epifanes Clear High Gloss Varnish, it can be recoated within 72 hours without sanding. You only need to sand for appearance, not adhesion. It can save you an incredible amount of time and work. Follow the same instructions for thinning as for the regular varnish on the left. Unlike varnishes, Epifanes Wood Finish Gloss also works as a finish on teak. Although we have only carried this product for a few



years, it already has developed such a following that it out sells the High Gloss Varnish. Next time you refinish your boat, give it a try and see what others have already discovered. We think you will agree that Epifanes Wood Finish Gloss will provide you with a superior finish with a lot less work.

EPWOOD1 Epifanes Wood Finish Gloss liter \$37 **EPWOOD6** Wood Finish Gloss 6 liter case price \$210 [Save \$2 per can, only \$35 per liter]

Epifanes Brushing Thinner

Thins both Epifanes Clear High Gloss Varnish and Wood Finish Gloss. Do not use mineral spirits, it will dull your finish. You will need about two to three liters of thinner per case of varnish or wood finish gloss.



Epifanes Spraying Thinner

Epifanes S.B.P. [Special Boiling Point] thinner for spray applications. Works with both Epifanes Clear High Gloss Varnish and Wood Finish Gloss. Thin as needed up to 15% with wood finish gloss and up to 20% with varnish.



\$12

\$14



EPSBP Epifanes S.B.P [spraying] Thinner liter

Epifanes Natural Bristle Varnish Brushes

Regardless of advances in the quality of artificial bristle brushes, none come close to the quality of these Epifanes natural bristle brushes. Once used, your brush should never be allowed to dry. Suspend it in mineral spirits or diesel fuel, being careful that the bristles do not touch the bottom of the container. Make sure the container is covered. Do not use your brush for painting, you will never get it clean enough again for varnishing. We make a brush holder especially designed to keep your brushes suspended in mineral spirits or diesel fuel that will help you keep your brushes in tip top shape.



BRUSH 3 Inch Natural Bristle Brush	\$48
BRUSH112 1 1/2 Inch Natural Bristle Brush	\$27
BRKEEPER Brush Keeper	\$36

Epifanes Roller Cover, Handle, and Tray

These high density 4 inch rollers are very well suited for application of Epifanes Varnish, Wood Finish, and Rapid Coat products. [You apply the product with the



roller and gently tip it with a high quality brush.] The covers, imported from Germany, are low profile and made with a high density foam with a 3/8" nap. The 5 1/2" by 11" trays are perfectly suited for the roller cover and 10" handle

EPROLLER Epifanes Roller Cover, Handle, Tray \$15.95 **EPPAD** Epifanes Roller Replacement Pad \$2.75

Woodfinish Matte and Rubbed Effect Varnish

Epifanes offers a 'no sand' option for non-gloss finishes. Epifanes Wood Finish Matte, the companion product to Wood

Finish Gloss, offers a no sanding solution in a matte finish. It is a one component varnish alternative based on urethane alkyd resins and tung oil and contains U.V. absorbers. Wood Finish Matte looks its best when applied over multiple coats of Wood Finish Gloss, Epifanes Clear Gloss Varnish or Epifanes polyurethane Clear Gloss. Its finish is a rich matte with a clear amber color and has the appearance of being hand-rubbed. It offers superior flow, durability, excellent scratch resistance and exterior weather resistance. For quick and easy interior

maintenance, Epifanes 'sand-free' Wood Finish Matte goes on over old or new finishes with no sanding between coats [as long as you recoat within 72 hours]. For the look of a classic tung

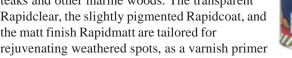
oil finish, use Epifanes Rubbed Effect varnish as a final coat. Epifanes Woodfinish Matte and Rubbed Effect Varnish are intended for interior use only.

EPWOODMATT Epifanes Woodfinish Matte ltr \$44 **EPRUB** Epifanes Rubbed Effect Varnish liter \$35

Epifanes Rapidclear, Rapidcoat, & Rapidmatt

Epifanes Rapidclear, Rapidcoat, and Rapidmatt bring durable beauty to wood with a lot less effort. They bond extremely well to all woods, preventing discoloration and highlighting the natural grain. Plus with only six hours drying time required and no sanding between applications, you can lay down three coats in as little as 18 hours. These long-lasting semi-gloss finishes help you preserve the lustrous glow of high quality teaks and other marine woods. The transparent Rapidclear, the slightly pigmented Rapidcoat, and the matt finish Rapidmatt are tailored for





coat, or as a total system for the best in an easy satin finish with U.V. protection.

EPRAPID Epifanes Rapidcoat 750 ml	\$33
EPCLEAR Epifanes Rapidclear 750 ml	\$33
EPMATT Epifanes Rapidmatt 750 ml	\$33

Epifanes Yacht Enamel

The mirror like gloss, color retention and intensity of this enamel surpass those of traditional enamels. Its longevity, surface hardness and flexibility prove it is the ultimate finish for wood, fiberglass, steel and aluminum. This one component yacht coating based on oil modified alkyd resins comes in 46 colors [see our website,



www.classicboatconnection.com for a list of available colors and a color chart]. Epifanes Yacht Enamel has superior flow, gloss and durability, with outstanding wet edge and covering properties. Colors available include:

#2 Beige, #3 Wheat, #4 Buff, #6 Tropic Green, #7 Bright Blue, #8 Dark Blue, #9 Sea Green, #11 Dado Brown, #12 Dark Brown, #13 Black Brown, #14 Mahogany, #16 Bright Red, #17 Bold Yellow, #18 Light Gray, #19 Black, #21 Orange, #23 Deep Red, #24 Light Oyster, #25 Alpine White, #27 Gray Mist, #28 Water Blue, #29 Ocean Blue, #30 Teal Green, #31 Turkish Blue, #33 Light Brown, #34 Chocolate Brown, #35 Red Brown, #40 Off White, #48 Light Green, #62 Atlantic Green, #65 Deep Green, #72 Dark Green, #75 Green, #85 Racing Red, #205 Deep Blue, #206 Blue Gray, #210 Antique Ivory, #212 Gray, #213 French Gray, #214 Dark Gray, #215 Sky Blue, #216 Pearl Gray, #217 Light Blue, #218 Jade Green, Aluminum, Ultra White, White. \$39 **EPPAINT** Epifanes Yacht Enamel 750ml

Varnishing tips

Having problems with your varnish job? Not sure what went wrong? Here are some common problems we all run in to and their possible causes.

BLISTERING: Causes: A) The application of varnish over a surface containing excessive moisture or solvent. B) Inadequate film thickness, permitting moisture to pass through. C) Varnishing on sun heated surface, trapping air as it expands out of the pores of the wood, or moving the work out into the sun after varnishing. D) Varnish dries too fast will trap its own volatile agents in the film. Cure: sand and refinish. BLOOMING: A whitish appearance on the varnished surface caused by the finish absorbing moisture while drying. CHECKING: Shallow hairline cracks which develop in varnish due to uneven shrinkage through the cross section of the film layers. Causes: A) Insufficient drying time between coats. B) Excessive heavy coats. C)Recoating a previously checked surface. Cure: sand down through the checked layers. CRAWLING: The material appears to creep away from certain spots, leaving them uncoated. Causes: water, low temperature, excessive viscosity, grease, wax, silicone, unsanded surfaces. CRYSTALLIZING: Rough surface caused by lack of fresh circulating air, gas fumes which reduce the oxygen content of the air, on by a cold draft blowing on the film before it is dry. DULLED FINISH: Imperfectly dried undercoats, porous undercoats, excessive thinning of varnish, exposure to dew or moisture while still wet. Hint: do not varnish at the end of the day, as dew may form as the temperature drops. ORANGE PEEL When a sprayed finish does not level out. Caused by under reduction, wrong solvent, too rapid drying or improper air pressure.



Operators manual and parts list. Valve adjustments, schematic of Covers A, B, K, KL, KBL, KFL, KLC, M, ML, MBL, MCL, W and hydraulic reverse gear, 12 volt wiring diagram, exploded views of WB. Contains information needed for rebuilding and adjustment. engine, transmission, and cooling system. MAN Chris Craft 4 & 6 Cylinder Engine Manual \$6.00 MANV8F 283F and 327F [flywheel aft, HF7] SPECS Chris Craft 4 & 6 Cylinder Specifications \$3.00 hydraulic transmission] \$24.95 MANV8M 283 and 283M [flywheel forward, HF2 Chris Craft 4 & 6 Cylinder Parts Lists hydraulic transmission and manual transmission] \$24.95 [Contains all the information included in the specifications along with a parts list. Specify engine when ordering] MANPTL Parts list [specify engine] \$6.99 Can't find the engine manual you need listed? Give us a call. We have an extensive collection of Zenith Carburetor Manual engine manuals of both inboard and outboard MANZ Zenith 63 Series single updraft carb manual \$6.00 drive motors besides the few we list here and we are always adding more to our collection. Wiring Diagrams We do not have diagrams for every classic Chris Craft, but our The Real Runabouts packet of diagrams should contain enough information to answer Bob Speltz's series, is considered the your basic questions. Contains: best all around source on the manufac-Pre war wiring diagram, 6 volt turers of wooden runabouts. Speltz's 1952 engine wiring for 6 cylinder engines, 6 and 12 volt work in unrivaled in its breadth. 1958 engine wiring for 17' Chris Craft Sportsman Contained in these seven volumes is 1967 engine wiring for 283F, 327F, 427 V8 engines information on 270 different boat 1952 runabout, single engine boat, 6 volt system builders. These informative and 1957 runabout, twin engine boats, 6 and 12 volt entertaining books are loaded with \$6.00 WIREDIAG Wiring Diagram Packet photos of hundreds of classic boats. These books are currently out of print and we have limited Chris Craft Operator's Manual numbers of most of the series available. For current availability, please check our website classicboatconnection.com 1957 booklet "An Introduction to Your New Chris Craft." MANCC Chris Craft Operator's Manual \$8.00 **Chris Craft: The Essential Guide** Chris-Crafts are revered, restored, All In One and enjoyed by people around the Chris + Craft The complete packet to get you started on your boat. It contains: world. Chris Craft: The Essential The Essential Guide The 4 &6 Cylinder Engine Manual, one parts list, The Zenith Carb Guide, by Jerry Conrad, the head Manual, The Wiring Diagram Packet, and The Chris Craft archivist of the famed Mariner's Operator's Manual for only \$24.99. You save \$6.99 on the indi-Museum, provides full vidual prices. specifications from hull materials MANALL All In One Manual Packet \$24.99 and fuel capacity to upholstery colors and numbers built for every Paragon Service Manual for Manual Reverse Gears cruiser, runabout, Roamer, kit boat, For models OXKB, 1XE, 2XE 25XE, 3XE 35XE, 4XE3 [used in and other pleasure craft ever built Chris Craft flat heads and 283's with manual gears.] Your transby the legendary Chris Craft erry Conrad mission model number is listed on the clutch drum, under the Corporation. No other book on transmission cover. Chris Craft boats provides such a MANPAR Paragon Service Manual \$12.00 comprehensive at-a-glance summary of these marvelous craft, **Chrysler Ace/Crown** which became icons for profound changes in American boating culture in the 20th century. This 720 page book is illustrated with M46-4, M46S-3, M47-4, M47S-3, M47S-4. Six cylinder maintemore than 700 black and white photographs, many never before nance manual includes service procedures and exploded views of published. This reference work will be a fundamental addition to all parts and systems. the libraries of Chris Craft and powerboat enthusiasts. MANCHRY Chysler Ace/Crown Manual \$35.00 **CCGUIDE** Chris Craft: The Essential Guide \$54.95 3070, 3270, 3500 Parts list Parts list for Chris Craft 307Q, 327Q, 350Q series engines. Visit our website classicboatconnection.com for a full Contains parts list, adjustment information and specifications, listing of classic boat books available as well as our and general maintenance information. full line of classic boat gift items. MAN307Q 307Q, 327Q, 350Q Parts List \$25.00

Chris Craft 4 & 6 Cylinder Engine Manual

Chris Craft 283F/327F and 283/283M Manuals



RE-CRAFTING THE BEAUTY AND PRECISION OF THE PAST.

Instrument Restoration & Repair

CCGAUGES.COM 651-968-6566



MINNESOTA'S LARGEST SUPPLY OF MARINE PLY WOOD. 952-297-5414

Master craftsmen keeping the classics afloat.

BOAT DESIGNS, RESTORATIONS, NEW BUILDS & ENGINE SHOP.



Forest Lake, MN sunriseriverboatworks.com 952-297-5414

Gasket	S		Fuel Pumps
GASB GASK	Chris Craft steel head gasket A or B 4-cyl engine Chris Craft copper head gasket K 6 cyl series	\$59 \$99	Rebuilt fuel pumps for Chris Craft 4 and 6
GASM GASBS GASKS	Chris Craft Copper head gasket M 6 cyl series Chris Craft A/B set without head gasket Chris Craft K set without head gasket	\$125 \$258 \$194	cylinder engines. The FP1 and FP2 do not fit MCL engines. None of these pumps
GASKLS GASMS GASMCLS	Chris Craft KL/KLC/KBL/KFL set without head Chris Craft M/ML/MBL set without head gasket Chris Craft MCL set without head gasket	\$204 \$209 \$219	fit V8 engines. Please do not remove glass bowl or you will not get full credit for the core.
GASV8 GASV8S	Chris Craft 283 fiber head gasket Chris Craft 283marine set without head	\$30 \$249	\$195 Fuel Pump Fuel Pump Core Charge is \$95
GASACE GASACES	Chrylser Ace head gasket Chrysler Ace marine set without head	Call Call	FP1 K, M Series - bowl is in line with mount FP2 K, M, Series - bowl is at 90 degree angle to mount FPKIT Rebuild kit for FP1 or FP2 pump \$65
GASCROWN GASCROWN	5	Call Call	FPKIT Rebuild kit for FP1 or FP2 pump\$65FILTERB Glass Bowl Fuel Filter for FP1 or FP2\$8FUELSEND 12V fuel sending unit\$56
GASMANK GASMANM GASINKL	Chris Craft manifold to block K series Chris Craft manifold to block M series Chris Craft intake manifold KL/KLC/KFL/KBL	\$35 \$35 \$25	FP283 283 Fuel Pump\$279Call for price and availability of other mechanical
GASELBOK	Chris Craft intake manifold M/ML/MBL/MCL Chris Craft exhaust elbow/Exh Manifold end cap E Chris Craft exhaust elbow/Exh Manifold end cap F	K \$12	fuel pumps and rebuild kits. Classic Boat Connection can often rebuild the pump off of your classic boat.
GASELBOM	L Chris Craft exhaust elbow KL/KFL/KBL/KLC Chris Craft exhaust elbow M/ML/MBL/MCL vailability of other gaskets and gasket	\$12 \$12 # sets	12 Volt Rebuilt Generators with one wire regulator Upgrade your 6 volt system to12 volt for Chris Craft K and M
Cast bronze C check the cas	t Elbows Chris Craft Hercules exhaust elbows. Please sting number [the last four digits of stock inted on the elbow] before calling.		series motors. Bolts onto your engine the same way as your old 6 volt generator. Belt driven. [Do not use on a Chrysler engine.]
ELBO507 ELBO507	2 KL, KLC, KBL goes straight out0 K goes straight down	Call Call	12VGEN Upgraded 12 Volt Rebuilt Generator\$46412VGENC Generator Core Charge\$125
ELBO149	 5 prewar M, KB in barrel backs 4 B 5 (Same as 1422) B goes straight down 	Call Call Call	GENBELTHER Hercules Generator Belt\$17GENBELT283 Chris Craft 283 Generator Belt\$35GENPULL Replacement Generator Pulley\$95
ELBO402	 0 KL, KLC, KBL goes to port 8 M, MBL goes straight down 4 MBL goes to port 	Call Call Call	Note: When upgrading to a 12 volt system, remember you must also change your bilge pump, coil, light bulbs, and search light bulb. Your 6 volt starter and fuel sending unit usually work fine
ELBO164	3 K goes to port 4 K goes to port	Call Call	with a 12 volt system. Hercules Starter
	4 KBL, KFL, KL, KLC goes down 1 MCL cruisers goes straight down	Call Call Call Call	Hercules [Chris Craft] 'M' and 'K' series starter for 6 & 12 volt systems. STARTER Hercules K and M Series Starter \$299 STCORE Starter Core Charge \$95
ELBOCO ELBOCO ELBONU'	LL Collar for 2 3/4" elbow LS Collar for 2 1/2" elbow TL Nut for 2 3/4" elbow TS Nut for 2 1/2" elbow	Call Call Call Call	Spark Plugs and Wire Sets 7mm spark plug wire sets for Chris Craft K and M series engines. The plug end has a 90 degree boot and the distributor end has a vertical boot.
ELBOFTO ELBOSTO EXROPE	DVR Elbow overflow fitting J D stud for exhaust elbow Exhaust rope, per foot	\$50 \$11 \$5	SPARKWK K Series Spark Plug Wire Set\$59SPARKWM M Series Spark Plug Wire Set\$59SPARK283 283/283M Spark Plug Wire Set\$79
	d exhaust pipe at elbow, flattens into gask ailability of other exhaust elbows.	let.	SPARKJ6 Medium temperature spark plugs[283]\$3SPARKJ8 High temperature spark plugs [Hercules]\$3

Engine	Distributor	Points	Condenser	Rotor	Сар
A & B	IGW-4152	4152PT \$16	4152CR \$11	4152RT \$15	4152CP \$24
	IAY-4010	4010PT \$23	4010CR \$18	4010RT \$11	4010CP \$25
K & M	IGW-4149A	4149PT \$16	4149CR \$11	4149RT \$15	4149CP \$35
Series	IAY-4009	4009PT \$23	4009CR \$18	4009RT \$11	4009CP \$30
W,WB	IGC-4279	4279PT \$16	4279CR \$9	4279RT \$12	4279CP \$20
283	IBB-4109A	4109PT \$14	4109CR \$12	4109RT \$15	4109CP \$35
	IBB-4201A&B	4201PT \$14	4201CR \$12	4201RT \$15	4201CP \$35
	IBB-4301A&B	4301PT \$14	4301CR \$21	4301RT \$15	4301CP \$35
	DELCO 1110630	DELCOPT \$31	DELCOCR \$21	DELCORT\$12	DELCOCP \$26

Zenith Carburetor Kits Rebuilt Distributors & z35,z82 \$59, z02,z18 \$79, z93 \$104, z76 \$170 Pertronix Electronic Ignition Kits

YEAR	MAKE	ENGINE	TAG#	STOCK#
1946-56	CHRIS	KBL	OS1484	Z02
1942-55	CHRIS	A & B	8963	Z18
1957-67	CHRIS	В	12206	Z18
1942-56	CHRIS	К	8983	Z35
1939-48	CHRIS	W	9183	Z93
1942-54	CHRIS	MB,ML,MBL	9776	Z93
1948-56	CHRIS	KL	10762	Z82
1950-55	CHRIS	KLC	11168	Z93
1954-58 1955-60 1955-59 1954-59 1955-59 1956-58	CHRIS CHRIS CHRIS CHRIS CHRIS CHRIS	WB-190 ML-MBL M KLC MCL WB200	11715 11810 11839 11849 12009 12031	Z76 Z76 Z76 Z76 Z76 Z76
1956-58 1956-57	CHRIS CHRIS	KFL KL	12055 12094	Z82 Z82
1956-62	CHRIS	К	12091	Z35
1949-52	CHRY	46,47,48S,49	10970	Z82
1953-66	CHRY	M47,47S,46S	11583	Z82
1967-71	CHRY	CHRY465	13269	Z82
1946 1945-57 1941-54 1946-56	GRAY GRAY GRAY GRAY	Cont'l A600 Cont'l F6218 Gray 6-125 Gray PH475	OS1359 9685 9795 10296	Z35 Z35 Z35 Z35 Z35

MAN-Z Zenith Carburetor Manual

Chris Craft 283 Carb Rebuild Kits

ZWCFB Carter WCFB Carb Rebuild Kit	\$59		
ZROCH4 Rochester 4 bbl Carb Kit	\$59		
ZAFB Carter 4 bbl Carb Kit	\$59		
Call for prices of other kits and carburetor parts.			

\$6 Rebuilt distributors for Chris Craft [Hercules] 6 cylinder K & M series motors. Please check your distributor tag number before you call. If your tag is missing and if the condenser is on the outside of the distributor body, it is a IGW-4149A. If it is on the inside, it is a IAY4009.



Upgrade your distributor with an electonic ignition kit and improve your boat's starting, top RPM, fuel consumption, and your classic boat's general overall performance. You can either buy a converted distributor, or convert your own with an easy to assemble kit. Please specify distributor voltage.[6 or 12 volt] **DIST1** IGW4149A Rebuilt Distributor \$195 **DIST2** IAY4009 Rebuilt Distributor \$190 DIST1E IGW4149A Rebuilt with Pertronix ignition kit \$340 **DIST2E** IAY4009 Rebuilt with Pertronix ignition kit \$313 EKIT4149 IGW4149A Pertronix Ignition Kit \$154 EKIT4009 IAY4009 Pertronix Ignition Kit \$127 **EKIT4152** IGW-4152 Pertronix Ignition Kit [4 cyl] \$109 **EKIT4010** IAY4010 Pertronix Ignition Kit [4 cyl] \$115 **EKITIBB** V8 IBB-4301 Pertronix Ignition Kit \$105 **EKITIBM** V8 IBM-4115 & 6 Pertronix Ignition Kit \$98 **EKITDELCO** Delco 1110630 Pertronix Ignition Kit \$109 **DISTCORE** Distributor Core Charge \$95 **DISTGEAR** Hercules Distributor Gear \$58 Call for the availability of other rebuilt distributors.

Coils

Your coil could be over 30 years old. You should keep a spare in your boat. One symptom of an old coil is that your engine will kill and not start again until it has cooled for about 20 minutes. Then when it does start, you may only go for a quarter mile before it kills again.

COIL6	6 Volt Coil	\$65
COIL12	12 Volt Coil	\$05 \$75
		$\psi I J$

Water pumps and Impellers





WP283F Chris Craft 283F, 327F, 427 **WPMB** Chris Craft M Series [brass gears] **WPMR** Chris Craft M Series [rubber imp] **WPKB** Chris Craft K Series [brass gears] **WPKR** Chris Craft K Series [rubber imp] WPCORE Core charge \$95 Call for the price and availability of new and rebuilt water pumps. K water pumps will also work for Model B 4 cyl engines, but you must install a bushing to reduce the discharge from 1/2 to 3/8". Rubber Water Pump Impellers [intake] IMP283 Chris 283 V8, 2 1/4" outer diameter \$43 WP283RK Chris 283 Repair Kit \$159 **IMPFIN** 16 loose impeller fins for Chris 283's \$88 **IMP327** Chris 327 V8, 2 9/16" outer diameter \$38 \$39 **IMPMS** Chris M series [Sherwood] 27/16" OD IMPMKJ Jabsco Chris K & M series 2 1/4" OD \$38 **IMPK** Chris K series [Sherwood] \$99 Call for price & availability of other water pumps and impellers. Please have your engine type and note any company names and casting numbers on your pump before calling. It will help us to identify your pump and make it easier for us to find impellers and replacement options available.

Water Pump Grease

Castrol Pyroplex Gold is the best available grease for use in your water pump.

WPGREASE Castrol Pyroplex Gold 15oz

New Old Stock Oil Cap for M & 283 Engines



\$15

New Old Stock Oil Cap for Chris Craft Hercules M series and for Chris Craft 283 Engines. Fits an 1 1/2" filler tube.[Does not fit Chris Craft Hercules K series engines]

OILCAP NOS Oil Cap for Chris M and 283 Engines\$15

Chris Craft Hatch Handle

Reproduction Chris Craft chromed hatch handle used on both prewar boats [including barrelbacks] and on the forward hatches of Chris Craft postwar U22's



CCHATCH Chris Craft Chromed Hatch Handle \$69

Tach Cables

New cables [both inner and outer cable is new, including ferrules] for Chris Craft boats. Available in 10, 12, 14, 16', lengths.

TACH10\$133TACH12\$160

TACH14 TACH16

\$187 \$214

\$209

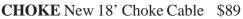
Tach Reverse Rotation Adaptor

Tach reverse rotation adaptor reverses the tach cable to turn the opposite way.

TACHREV Tach Reverse Rotation Adaptor

Choke Cable

New 18' choke cable with chromed dashboard knob with a letter "C."



Motor Mounts

New motor mounts for Chris Craft Hercules enginesMOUNTK All K series engines 3 1/4 x 3 3/4"\$69MOUNTM All M series engines 4 x 4 1/2"\$76Call for price and availability of other motor mounts.

Transmission Oil Seals

For Paragon manual transmissions on Chris-Craft 6 cyl engines.			
Not for hydraulic transmissions.			
TRANSK	For K, KL, KBL, KFL, KLC	\$14	
TRANSM	For M, ML, MBL, MCL	\$27	

Fuel Water Separator, Filter

In line filter removes water and protect your carburetor from fuel tank crud. Mounting bracket attaches to your [wood] engine stringer. For inboard engines. **FILTER1** Fuel Filter with Mounting Bracket



FILTER1R Fuel Filter Replacement Cartridge \$10

Chris Craft Nameplates Charles Charles

Chromed logo with center star and countersunk mounting holes. Logos are measured from the start of the 'C' in Chris to the end of the 't' in Craft and contain one each of Chris - Star - Craft. **LOGO9** 9" chromed zinc Chris Craft Logo Call **LOGO15** 15" chromed Chris Craft Logo Call **LOGO26** 26" chromed Chris Craft Logo Call

Chris Craft Valve Cover Engine Decals

Chris Craft Valve Cover Engine Decals available for 283, 327F, or 427 engines. Price is per decal, not pair.



DECAL283 Chris Craft 283 Valve Cover Decal\$15**DECAL327** Chris Craft 327F Valve Cover Decal\$15**DECAL427** Chris Craft 427 Valve Cover Decal\$15**We have many more valve cover engine decals.**\$15**Call for availbility of your engine's decals.**

Round Chris Craft Reproduction Stern Poles New mahogany stern poles with 7/8 inch top. They require stain and varnish. Will work with our post war [FIXTURE1] or pre war [FIXTURE2] light fixtures.	Bow Poles New replacement bow poles. They require stain and varnish. Bow 1 is made of mahogany and Bow 2 is made of sitka spruce.
	BOW1
ROUND30NL 30" without light 16-17' boats \$145	BOW2
ROUND32NL 32" without light 18-20' boats \$145 ROUND36NL 36" without light 21'+ boats \$149 Do you need a stern pole shorter than 30" or longer than 36"? Call us for pricing on custom length stern poles.	BOW1 18" Round Bow Pole \$35 Stain with Interlux 573 Mahogany BOW2 Capri/Continental/50's Custom tear-drop 23 1/2" Call
Continental Reproduction Stern Poles	Streamline Open Chock
	Chromed open chock 4 5/8" long by 1 1/4" wide
Const Departmention Sterre Deles	CHOCKOPENC \$85
Capri Reproduction Stern Poles	Streamline Bumper Cleat
	Streamline cleat 1 3/4" long by 1 1/8" wideCLEAT134[UNCHROMED]\$33
New sitka spruce stern poles with 1 1/4 inch top. They require	CLEAT134CH [CHROMED] \$47
stain and varnish. Will work with our FIXTURE3 light fixtures. Call for price and availability	Chromed Stern Light Deck Socket
Post War Light Fixture Chromed light fixture with glass globe. Fits our round poles listed above or other poles with 7/8" top. Does not fit Capri or Continental Poles. Does not fit any metal	Above and below deck chromed stern pole deck sockets. They fit our round 30", 32", and 36" round reproduction poles. SOCKETA Above Deck Stern Light Deck Socket \$139 SOCKETB Below Deck Stern Light Deck Socket \$129
poles. FIXTURE1 Post War Fixture with Glass Globe \$150 GLOBEGLASS Replacement Glass Globe \$35	Hatch supports HATCH1114 11 1/4 inch \$44 HATCH1278 12 7/8 inch \$44
Pre War Light Fixture "Bee Hive" glass globe and reproduction chromed fixture. Fits 7/8" inch pole top. Use with our round poles. [see poles above]	Straight or raked [slanted] hole in top fits our 18" round bow poles. Uses plastic lens listed below. Plastic lens fit original bowlights with
FIXTURE2Chrome Beehive Fixture with Globe\$175GLOBEBEEGlass Beehive Globe\$35	a casting number of 5505. BOWLIGHT1S Bowlight with straight hole \$399
Capri/Continental Light FixtureReproduction chromed light fixture with glass globe.Fits 1 1/4 inch pole top. Fits original or our reproductionContinental or Capri pole.FIXTURE3 Capri/Continental Fixture\$180FIXTRING Knurled Ring Only [also fits FIXTURE1] \$44	BOWLIGHT1R Bowlight with raked hole\$399LENSREDRed lens\$20LENSBLUBlue lens\$20BULB6 Replacement 6V bulb [also for stern lights]\$3BULB12 Replacement 12V bulb [also for stern lights]\$3Replacement glass lenses available for \$56 each.
GLOBEGLASSReplacement Glass Globe\$35Chris Craft Chromed Prop LogoNew reproduction Chris Craft prop logo. CCPROPLOGO Chris Craft Prop Logo \$120	Chris Craft Engine Box Vents. Chris Craft Engine Box Vents are chromed and ready to install on your utility's engine box. The inner diameter of the vent is about 1 1/4" and the outer diameter is about 1 7/8". Our
Iva Light Spotlight BulbsIVABULB66 Volt Iva Light Replacement Bulb\$49IVABULB1212 Volt Iva Light Replacement Bulb\$49	engine vents come complete with three 1" nickel plated brass nails ENGINEVENT Chromed Chris Craft Engine Vents \$19

Windshield bracket 3 piece set Reproduction 3 piece sand cast bronze bracket sets. You buff and chrome. DEL 1947-54 Racing Runabout PRE 1934-35 16/18' Runabouts Gas Caps Chrome plated gas cap with knurled edge, internal threads, and chain and anchor. For a 2'' filler tube CAPFUEL "FUEL" imprint, CAPPLAIN without imprint, CAPPLAIN without imprint, CAPPLAIN Chain and Anchor Only Centineentel & Council & Deet Side Teil

1947-54 Racing Runabout 1947-52 Special Runabout 1949-54 16/18' Sportsman 1951-55 17' Sportsman 1953-54 Deluxe/Rocket 1954-55 20' Sportsman 1934-35 16/18' Runabouts 1936-38 19' Custom Rnbt 1941 17' Special Runabout 1939 17' Sportsman 1938 15 1/2 Deluxe Rnbt 1938 15 1/2 Sportsman



RIV

All Rivieras and 1946-50 17' Deluxe Runabout **RIV** [Riviera] windshield bracket set **DEL or PRE** windshield bracket set

\$450 \$399

Windshield rubber and windshield gasket



Black or white windshield rubber for the lower edge of windshield.

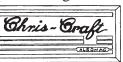
WSRUBBER Black Windshield rubber per foot	\$4	
WSRUBBERW White Windshield rubber per foot	\$5	
WSGASKET Windshield gasket per foot	\$2	
Black gasket for lining windshield end brackets. Wet gasket with water and dish soap before inserting glass. Trim excess material with razor after installing glass.		
Dealer Prices		
WSRUBDLR 30 feet of Black Windshield Rubber \$	100	

WSGDLR 100 feet Windshield Gasket \$150

Step pads and frames

SBC Black Chris Craft 2 1/2 x 7 1/2 [1954 on]	\$16
SWR White Ribbed 2 1/2 x 7 3/4 [1931-54]	\$16
SBR Black Ribbed 2 1/2 x 7 3/4 [1931-54]	\$16
SWC White Chris Craft 2 1/2 x 7 1/2 [1954 on]	\$16
LBCPOST 4 7/8 x 10 3/4 Black post war	\$25
LBCPRE 4 7/8 x 10 3/4 Black pre war Algonac	\$25





STEPFRAME Chromed frame for small pads\$148STEPFRAMES Stainless frame for for small pads\$70STEPFRAMEL Stainless Steel frame for large pads\$85STEPWEDGE Wooden wedge for behind steppads\$16



\$145.00 \$8.95

\$159.00

Continental & Capri 2 Part Side Trim

Chris Craft side trim used on Continentals, Capris, 24' Sportsman, 23' and 24' Holidays, Ski Boats, and other Chris Craft boats. **2PARTTRIM** 2 Part Chris

side trim-4 foot piece \$125

Black Alligator Vinyl

Alligator vinyl was used in 1955-56 Continentals, 1955-58 Capris, and all Cobras and some Holidays. Rolls are 54 inches wide. **GATOR** Alligator vinyl 54 inch roll, per foot \$9

Push-Pull Switch

Chrome plated brass knob, gasket sealed case for 6-36 volt DC systems. Fits dash panels up to 3/4 inch.



SWPUSH Chrome plated push-pull switch \$16.95

Plastic CCC Arrows

The arrows look just like the originals and have the fastener holesin the same places. The 33 1/2" are gold and the 44 1/2" are silver.CCC33P33 1/2 inch Port\$125CCC33S33 1/2 inch Starboard\$125CCC44P44 1/2 inch Port\$140CCC44S44 1/2 inch Starboard\$140

Classic Style Cloth Wrapped Wire

Modern rubber insulation with classic cloth wrap, per foot.

WIRE8	8 gauge yellow	\$1.30		
WIRE10	10 gauge yellow/green	\$2.00		
WIRE12	12 gauge yellow/black	\$2.00		
WIRE14RY	14 gauge red/yellow	\$1.30		
WIRE14RB	14 gauge red/black	\$1.30		
WIRE16	16 gauge black/yellow	\$1.30		
Bronze Insulated Staples				
WSTAPLE5	8 1/4 x 5/8" box of 50 staples	\$7.00		
WSTAPLE3	4 $1/2 \ge 3/4$ " box of 40 staples	\$7.00		

Cleaning out the garage and you have reached the shelf in the back full of old boat parts you will never use? Give us a call with what you have to sell. We either trade or pay cash for many old boat parts.

1960's Push Pull Switch

Reproduction of the push pull switch common on many Chris Crafts of the 1960's.

\$26

SWPUSH60 1960's Push Pull Switch

Keyed Ignition Switches

Generic keyed 2 & 3 post ignition switches. [Two post require a separate starter button.]

SWIGN2 2 post switch \$39 SWIGN3 3 post switch \$39

Keyed Ignition Switches with original looking bezel



Reproduction keyed ignition switch

with bezel for Chris Crafts. A similar style was used on Chris Crafts from the 1940's to mid 1950's. Two keys are included. **SWIGNBZ** 2 post switch with bezel and 2 keys \$78

Starter & Horn Buttons

We offer two versions of starter buttons. Our SWSTART1 has the correct stepped trim ring found on most Chris Craft boats from the 30's to the 60's. Our SWSTART2 is a good quality

\$57

\$19

generic starter switch with a nonstepped trim ring. #1 #2 SWSTART1 Chris Craft Stepped Starter Button SWSTART2 Generic Starter Button

Chromed 11/16" bow pole and bow light lenses



Chromed 11/16" bow pole [fits most utilities from the late fifty's to the mid 60's.] It comes complete with screw eyes and a stained and varnished wooden ball on the top.

BOW3 Chromed 11/16" bow pole		\$119
LENS3RED	Red plastic lens	\$20
LENS3BLU	Blue plastic lens	\$20

Chris Craft Engine Tags



Chris Craft engine tags. Please specify the engine, the engine year, and

the firing order. One tag is needed per manifold. The smaller tags are used on pre and post-war Chris Craft 6 cylinder engines with Chris Craft script manifolds. The larger tag is used on post-war 6 cylinder engines with ribbed manifolds and V8's.

ENGINETAGS Chris Craft Small Engine Tag \$49 **ENGINETAGL** Chris Craft Large Engine Tag \$49

Chris Craft Hull ID Tag

Chris Craft Hull ID tags used in post-war runabouts and utilities. Specify Algonac or Pompano. HULLTAG Chris Craft Hull ID Tag \$49



Chris Craft Exhaust Manifolds

Cines-thest Marine

Classic Boat Connection carries a variety of exhaust manifolds including those for Chris Craft B, K, KL, M and V8 engines. Call us with your manifold needs and we can discuss your options. Depending on the engine, we carry both original pressure tested and new replacement manifolds.

Aluminum Bow Pole 1" x 22 1/2"

Aluminum 1" bow pole [fits 1960's Holidays and Super Sports]. It comes complete with screw eyes and a stained and varnished wooden ball on the top.



BOW4 Aluminum 1" x 22 1/2" Bow Pole

Chris Craft Stanchion Base These replacement stainless steel stanchion bases are much more durable than the original pot metal ones. The original Chris part number is 0444-63813. **STANCHION** Replacement base \$59



Plastic Chris Craft Wave Emblem

These emblems look just like the originals. They are painted gold and have the fastener holes in the same place as the originals. Starboard and port emblems are identical.

CCWAVE 33 1/2 inch Chris Craft Wave Emblem \$125

Space Ship Globe Lense

Replacement clear globe lense for Chris Craft Space Ship fixtures. This heavily stylized fixture is also known as a 'Jetson's globe.' This is the correct size replacement for both the runabout and the cruiser version of this popular fixture.



GLOBESPACE Replacement Space Ship Globe \$20

Chromed liftring & trim ring

Replacement chromed liftring is ready to screw on to your boat. The matching lift ring trim ring is also chromed and complete with the hard to find chrome nails.



\$105

\$35


LIFTRING Chromed Lift Ring LIFTTRIM Chromed Lift Ring Trim Ring

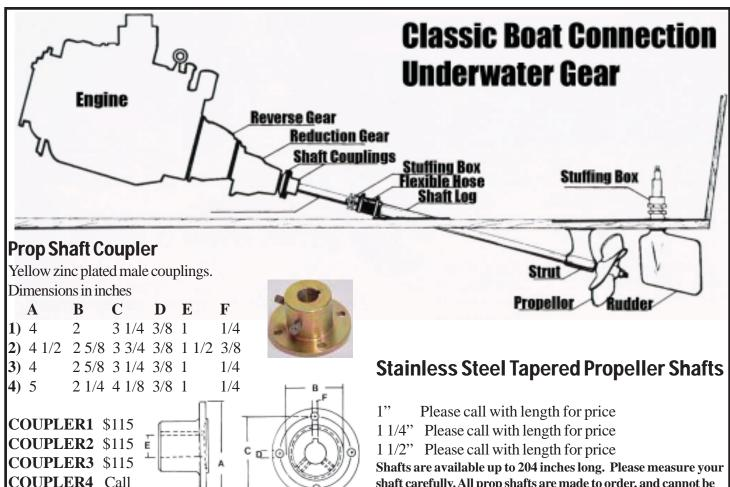
Steering Wheel Black Horn Button

Black Horn Button for classic steering wheels with the horn button located in the middle of the throttle lever.

BUTTON Steering Wheel Black Horn Button

\$35





Nut and Key Sets

Double nut	set, 2 nuts, 2 keys, and 1 cotter	pin
NUTKEV1	for 1 inch shaft	\$32

NUINEII	101 1 men shart	\$32
NUTKEY2	for 1 1/4 inch shaft	\$32
NUTKEY3	for 1 1/2 inch shaft	\$41
Single nut	set	
NUTKEY4	for 1 inch shaft	\$31

Bronze Water intake scoops

SCOOPK	'K' 3/4" bronze water intake scoop	Call
		Call
SCOOP28.	3 283 1 1/4" bronze water intake scoop	Call

Propellers

We carry both new and reconditioned bronze propellers. Call us to find out the proper prop size and pitch to use with your Chris Craft boat and engine. Please call for price and availability.

Prop Puller

Pulls 9 to 14 inch diameter props with 3/4 to 1 1/8inch shafts.	
PULLER Prop Puller	\$99

Flax Packing

FPACK 1/4 inch Flax Packing [per foot]

\$2

shaft carefully. All prop shafts are made to order, and cannot be returned.

Strut Bearing

Strut bearing measuring 1" inner diameter, 1 1/4" outer diameter x 4" long.

STBEARING 1" ID, 1 1/4" OD x 4" Strut Bearing \$62 Call for other size strut bearings [we need ID & OD]

Stuffing boxes, shaft logs, struts, and rudders



Classic Boat Connection can also supply other underwater gear such as stuffing boxes, shaft logs, struts, and rudders. Please call us with your boat's hull number and any casting numbers you can read on your old part. We will then try to track down your part and give you price and availability of what you need.





Quart kits

WEST105A Resin Quart	\$44
WEST205A Fast Hardener .44 pint	\$20
WEST206A Slow Hardener .44 pint	\$20
WEST300 Set of pumps [for quart or gallon kits]	\$17
Gallon Kits	
WEST105B Resin Gallon	\$106
WEST205B Fast Hardener .86 qt	\$48
WEST206B Slow Hardener .86 qt	\$48
WEST300 Set of pumps [for quart or gallon kits]	\$17
West System Maxi Repair Pack	
Enough material to do several repairs. Six 16-gram packets or resin, 3.2 gram packets fast hardener, 6 grams low density fill	
grams high density filler, 2 brushes, syringe, gloves intruct	ions
WESTMAX West System Maxi Repair Kit	\$35
Microfiber Filler	
West 403 is a thickening additive that blends easily with ep	oxy to
create a general purpose adhesive that is high strength and	l has
good gap filling capabilities.	611
WEST403 West System Microfiber Filler 8 oz	\$11

High Density Filler

A thickener for adding to your resin/hardener mixture. Good for wood boat bottoms, keels, and frames. Entire container will bring 1.2 quarts of resin/hardener mixture to a 'ketchup' consistency. The color is off white. It is very strong.

WEST404West System High Density Filler15.2oz \$15 Filleting Blend Adhesive Filler

This strong, wood toned filler is good for use in glue joints and fillets. It has good gap-filling properties. It cures to a dark brown.

WEST405 West Filleting Blend Filler 8 oz \$18

Colloidal Silica

Helps prevent sagging on vertical surfaces. Very strong, off white, good for fairing.

WEST406 West System Colloidal Silica 1.9 oz \$11 Low Density Filler

A thickener for adding to your resin/hardener mixture. Useful for fairing work. Easy to sand and carve. Cures to dark red-brown color. Contains microballoons. Entire container brings 1/2 quart of resin/hardener mixture to 'ketchup' thickness. 4 ounces.

WEST407 West System Low Density Filler 4 oz \$17 Microlight Filler

Mixes more easily than West 407 Filler and is about 30% easier to sand. Cures to light tan color. Not recommended for high heat exposure.

WEST410-7 West System Microlight Filler 5 oz \$35

Westbook

WESTBOOK West System Book

Classic Boat Connection Boat Trailers



Bunk Trailers

We carry single and double axle bunk trailers that are available in either black or white. Their standard features include waterproof lights, winch, white spoke wheels, bearing buddies and a swivel jack with a variety of different options including chrome wheels, guide-ons, spare tire carrier, extended tongue, and a variety of brake options. Please give us a call and tell us a little about your boat along with how you plan to use your trailer and discuss any special concerns you have with us. We will help you find the right trailer for your boat and your situation. Since our bunk trailers are custom made for each person's situation, please allow three weeks for their construction.



Wishbone Trailers

We offer single, double, and triple axle wishbone trailers with a variety of different options including bearing buddies, guide-ons, spare tire mounts, bow stops, adjustable winches, and fenders. Our wishbone trailers can also be configured with surge or electric brakes. Please give us a call and tell us a little about your boat along with how you plan to use your trailer and discuss any special concerns you have with us. We will help you find the right trailer for your boat and your situation. Since our wishbone trailers are custom made, please allow three weeks for their construction.

For more information on our trailers, please give us a call at 507-344-8024. Boat trailers can not be delivered and must be picked up in Mankato, Minnesota. \$5

Stainless Steel Hatch Binding

Stainless steel 1 1/4" hatch binding . Hatch binding is sold in 10 foot sections.

HATCHBND \$78

Stainless Steel Stem Bead

Stainless steel 1/2" solid back generic stem bead sold in 6 foot sections. **STEMBEAD** \$78

Stainless Steel Piano Hinge

Stainless steel 1 1/2" piano hinge. This is a very common size that was used in many boats. The hinges are sold in 6 foot sections. **PIANOHNG** \$89

Polished Stainless Steel Trim

Original 7/8 inch style used by Chris Craft. It is drilled for

#6 screws. Call for price and shipping costs. SS10 10 ft SS12 12 ft SS6 6 ft Spray Rail



Plexiglass Restore Kit

Plexiglass Lense restoration kit helps remove scratches, scuffs, and haze from plexiglass windshields and plastic navigation lenses.

PLEXIKIT


Plexiglass Restoration Kit \$13

Lubri-Gas

Lubri-Gas is simply the best gasoline additive available. It decreases oil consumption, increases compression and mileage, eliminates sticky rings and valves, gives more power, better piston seal, longer engine life, reduced exhaust emissions, longer spark plug life, makes engines start quicker and idle smoother, extends time between tune-ups and eliminates existing carbon deposits in valves.

One quartof Lubri-Gas treats 125 gallons of gas. You owe it to your classic boat [or car] to try a quart of Lubri-Gas and see the results of the gas additive everyone is talking about.

LUBQT Lubri-Gas quart





Boat Dolly

4000 pound capacity boat dolly [two dollies will support a 8000 pound boat, a 17' wood runabout typically weighs around 2000 pounds.] Strong 11 gauge steel frame with a high gloss polyurethane finish featuring large 2' long bunks. The dollies each



have four heavy duty 6" x 2"phenolic resin caster wheels that swivel on ball bearings. Two of the dolly wheels have locking mechanisms. The dollies can be shipped by UPS. For safety reasons, dollies must be used in pairs.

DOLLY Single 4000 Pound Capacity Boat Dolly \$265

Chris Craft Dashboard Tags

Replacement round and rectangular dash tags. Tags include: Navigation, searchlight, wiper, bilge, blower and instrument. Call for other available tags.



DASHTAG Specify which dashboard tag needed\$20**DASHTAGSET** Set of six dashboard tags\$100

Bilge Pumps Thru Hulls & 3-Way Switches

Rule bilge pumps will switch on and off manually from your dashboard and automatically while you are away.



RULE750 Rule-Mate 750 Gallon 12 Volt Bilge Pump\$99SW3 Three Way Switch [On-Off-Automatic]\$32THRUB Bronze Thru-hull for 3/4" hose\$28THRUCH Chromed Thru-hull for 3/4" hose\$35

Gold Braid Dock Line

Easy to handle dock lines can be stored wet. These rot mildew and abrasion resistant lines are unaffected by gas, oil, and marine growth. Fifteen foot rope has 1/2 inch diameter and has 12 inch loop at one end.

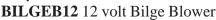


ROPE Fifteen Foot Gold Braided Dock Lines

Bilge Blowers

\$18

12 volt new bilge blowers for 3 inch exhaust hose. Bilge blowers are an extremely important safety feature on classic boats.





\$20

Classic Boat Connection Fax and Mail Order Form

Please complete the following information and either fax it to 507-344-8056 or mail it with a credit card number or check to:

Classic Boat Connection 1044 South Victory Dr, Suite 100 Mankato MN 56001 We are now at a new, larger location with even more parts and supplies for your classic boat!

Item	Quantity	Description	Total\$

Check & money order customers can call us at 507-344-8024 for shipping charges [credit card customers can just let us figure out the proper shipping charge for their order].

Please include an e-mail address on out of U.S. orders. Total amount of order \$_

Name	
Address	
City/State/Zip Code	
Day Time Phone #	
Credit Card Number	***Note: We only accept Mastercard & Visa!***
& Expiration & CSC#	

Classic Mahogany Runabout Slippers

We are sure this item will bring a big smile to everyone's face. These cloth, one-size-fits-all mahogany runabout slippers feature incredible detail right down to the sparkle of the chrome on the deck hardware! From the top of the windshield flap to the bottom non-skid surface, you will love these



comfortable slippers. And best of all, they never need bilge pumps and refresher coats of varnish!

SLIPPERS Classic Mahogany Runabout Slippers \$17.95

Classic Mahogany Runabout Hat

Our popular adustable cap features an embroidered mahogany runabout and cruiser. This cap is the perfect birthday, Father's Day, Mother's Day or holiday present for that special classic boat owner in your life.



We have also found that the hat is also a great conversa-

tion starter at the local boat show, marina, or boat launch. HAT3 Classic Mahogany Runabout and Cruiser Hat \$17.95

Chris Craft Authorized Logo Hats

These authorized Chris Craft adjustable caps are navy in color with either the Chris Craft Post War or Pre War logo in white. Unlike many of the hats you see for sale in other locations, these are authorized and produced by Chris Craft.



HAT4 Chris Craft Authorized Post War Logo Hat\$19.95HAT5 Chris Craft Authorized Pre War Logo Hat\$19.95

License Numbers & Letters

High quality Scotchcal vinyl film is gasoline resistant and is rated for 5 years of outdoor use in the sign industry. The

letters and numbers are 3" tall, which is the usual standard for boat registrations. Apply by marking a line on your hull side, press-apply the letters and numbers, and peel off the backing paper. They are gold with a black outline and thinner than a coat of varnish. Many people also use them for their boat's name. Price per letter A to Z or number 0 to 9 \$1.95

Classic Boat Prints



Classic Boat Connection carries a variety of classic boat art prints As with all our items, these prints can be shipped directly to a third party for a holiday or birthday present that your loved one will never forget. To view full color pictures of prints available, visit our web site at www.classicboatconnection.com.

Classic Motorboats 2016 Calendar

Elegant and fast, here are glorious examples of the golden age of motor boating. Sculpted in mahogany, brilliantly varnished, outfitted in chrome, and powered



by reciprocating engines of vast displacement, these personal power boats provided sense of exhilaration for their owners. **CAL2016** Classic Motorboats 2016 Calendar \$14.95

Steering Wheels





Need a steering wheel to finish off that project? Does the steering wheel that you have on your otherwise pristine boat look a little rough and could use a little work? Give us a call or drop us an email at mail@classicboatconnection.com [It is especially helpful if you can e-mail us a picture of the style of wheel you are looking for] and we will see what we can find for your boat.

Index

3M52006	Famowood5	Pertronix Electronic Ignition13
Bilge Paint4	Filler Stains4	Piano Hinge20
Bilge Pumps & Bilge Blowers20	Fine Line Tape4	Prop Logo15
Boat Dollies20	Flags and Flag Clips1	Prop Shaft18
Books10	Flax Packing18	Propellors, prop shafts, prop puller18
Boot Stripe4	Flooring1	Rags [for staining]4
Bottom Paint4	Frearson Bits2	Real Runabouts Book Series10
Bow Light & Bow Poles15,17	Fuel Pumps & Fuel Filters12	Sanding Board/Sandpaper7
Brushes	Fuel Sending Unit12	Screws & Fasteners2,3
Bungs5	Gas Cap & Gas Cap Anchor16	Sealer4
Calendar22	Gaskets12	Sikaflex5
Carb Kits and Manual13	Gator Vinyl16	Spark Plugs & Spark Plug Wires12
Carriage Bolts3	Generators12	Spray Paint4
Caulk5,6	Gift Items11,20,22	Stains4
CCC Arrows16	Git Rot5	Stanchions17
Chocks15	Glass Globes15,17	Starter Buttons17
Choke Cable14	Hats22	Stem Bead20
Chris Craft Authorized Hat20	Hatch Handle14	Step Pads & Step Pad Frames16
Chris Craft: The Essential Guide10	Hatch Support15	Stern Poles, Fixtures, Sockets15
Chris Craft Wave Emblem17	Horn Button17	Stripper4
Classic Runabout Slippers, Hat,22	Impellers14	Strut Bearings18
Cleats15	Interprotect Barrier Coat6	Tach Cables14
Coils13	Iva Light Bulbs15	Thru-hulls20
Continental & Capri 2-Part Trim20	License Numbers22	Trailers19
Countersink Kit5	Life Caulk5	Transmission Oil Seals14
Couplers18	Lift Rings & Lift Ring Trim Rings 17	Tune-up Parts12,13
CPES6	Light Fixtures & Bulbs15	Underwater Gear18
Crash Pad1	Logos14	Varnish8,9
	Lubri-Gas20	Vinyl Flooring1
Distributors13	Manifolds17	Water Pumps/Water Pump Grease.14
Dock Line20	Manuals & Parts Lists10	West System18
Engine Enamel4	Marine Stripper4	Windshield Brackets16
Engine Manuals10	Motor Mounts14	Windshield Rubber/Gasket16
Engine & Hull Tags17	Order Form21	Wire/Wiring Diagram, Staples16
Engine Vents15	Oil Cap14	Wood Finish Gloss8
Epifanes7,8,9	Paints4,9	Wood Putty5
Exhaust Elbows12	Pennants1	Yacht Enamel4,9

Special order parts/We buy old parts

Looking for a part that you can't find in our catalog? Either give us a call at 507-344-8024, email us at mail@classicboatconnection.com, or fax us a at 507-344-8056. Try to give us a description of what you are looking for, and we will see what we can do. [Chris Craft part numbers are a big help, along with dimensions of the part.] We also buy old classic boat parts. Call us with what you have, and we can make you an offer either in trade or in cash.

Return and Warranty Policy

We must receive all returns within 60 days of their original shipment date. All returns are subject to a 10% restocking fee. All rebuilt parts are guaranteed for 60 days after the original shipment date. Items [such as Pertronix ignition kits, Bilge Pumps, etc] that have manufacturer warranties must be returned directly to the manufacturer. All special order parts and cut material [such as flooring, wire, crash pad, windshield rubber and gasket, etc] are not returnable.

*Visa** 23

Classic Boat Connection 1044 South Victory Dr, Suite 100 Mankato MN 56001 Phone: 507-344-8024 Fax: 507-344-8056 classicboatconnection.com mail@classicboatconnection.com "Your one stop source for all of your classic and antique boat restoration needs." Hours: 9 a.m. to 4 p.m. Central

Classic Boat Connection 1044 South Victory Dr, Suite 100 Mankato MN 56001

PRSRT STD U.S. Postage Paid Aberdeen, SD PERMIT NO 200




Still can't find what you are looking for?

Visit our website classicboatconnection.com and follow the link to our 'internet specials' page. It features one of kind original parts, limited run items, and items too new to be included in our printed catalog.

Besides the items pictured in our catalog and on our website, we have thousands of original classic boat parts. Call 507-344-8024 or email us at mail@classicboatconnection.com with a description of what you need for your boat.

Scan the QR code with your smartphone to visit our website classicboatconnection.com





Wade Technology Inc.

Re-chrome with proven experience. Wade Technology Inc. has over 31 years experience in the field. Splendorize your Classic Boat! Call for quotes.

James Wade 445 North 11th St Philadelphia, PA 19123 215-765-2478; 215-765-2453 e-mail: wadeplating@msn.com