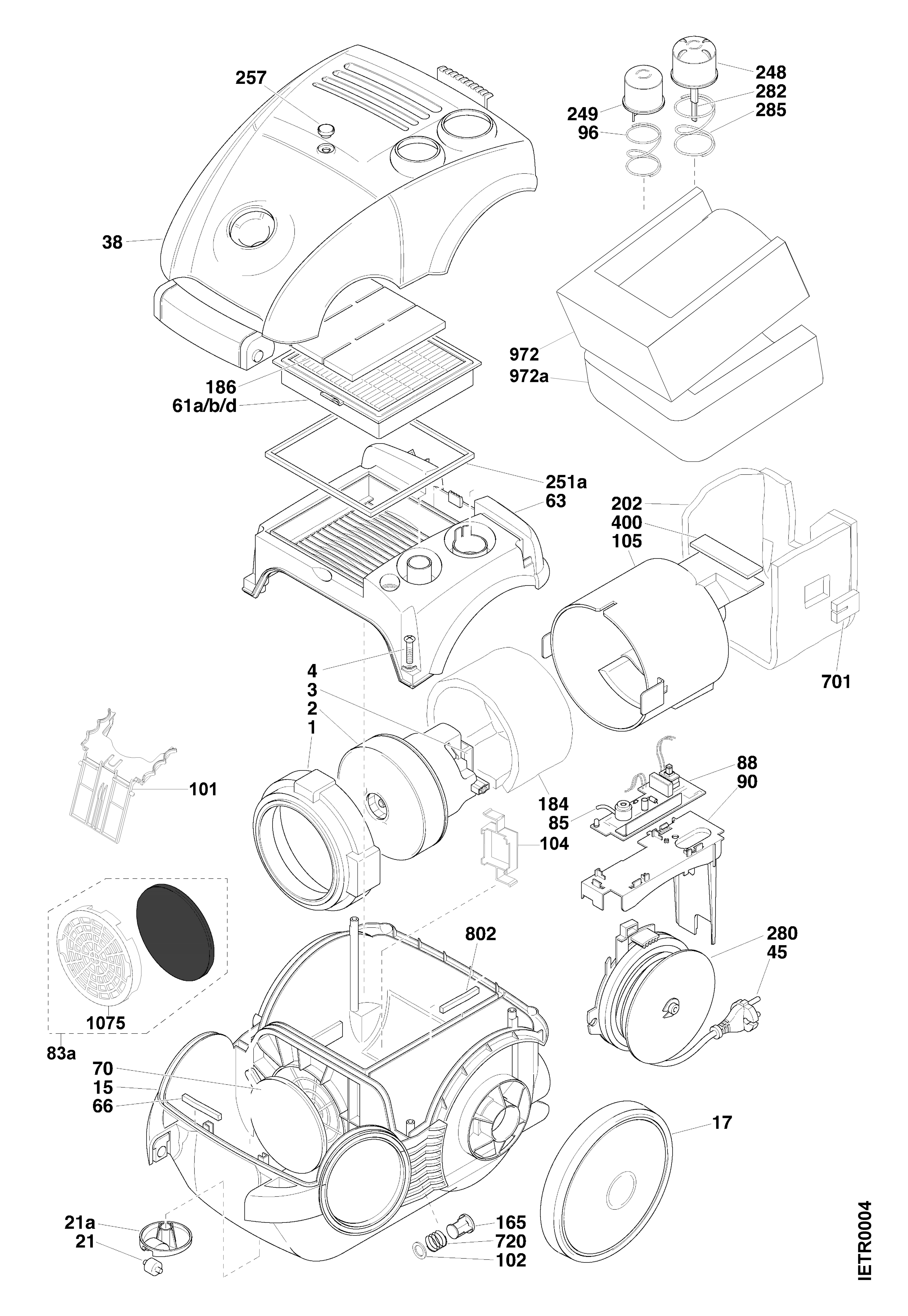


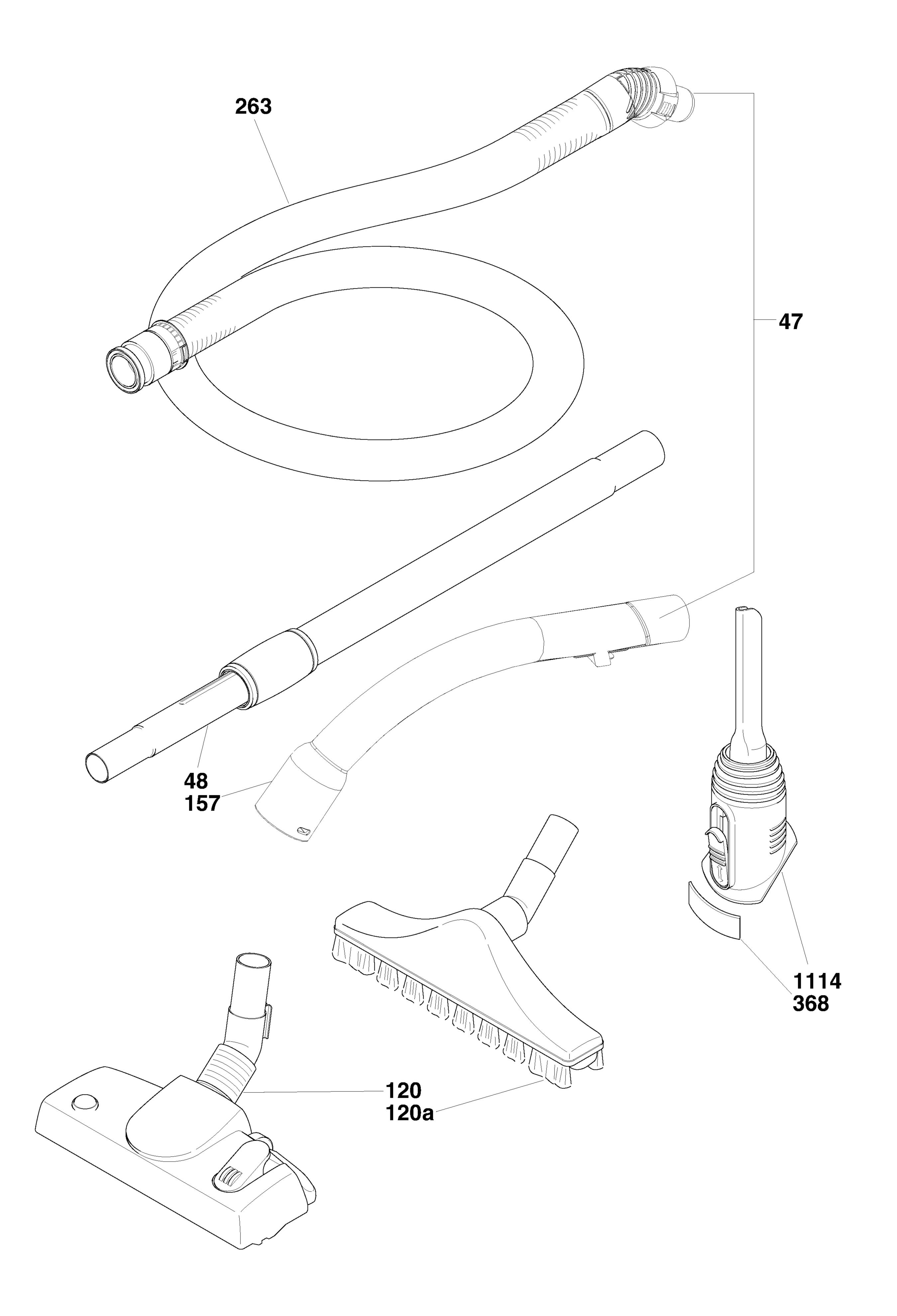


CANISTERS

39000711 TS2065 001

Service Manual





Assistenza Tecnica



39000711 TS2065 001 1019 (03/05/2010)

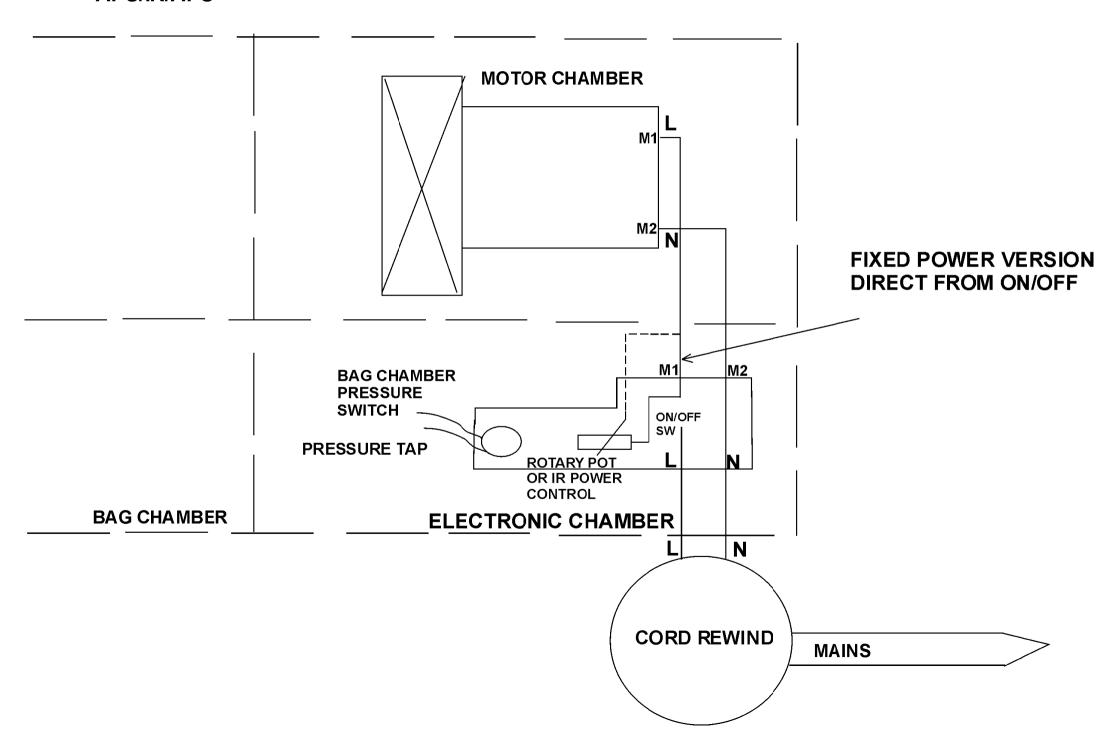
Ref.	Descrizione - Description - Beschreibung - Descripcion	Ricambio Part No. Piece E-Teil	Inizio Beginning Debut Begin	Fine Ending Fin End
	Motor mount - fan end	Pieza 48000582	Inicio	Fin
2b	Motor Kit	49019890		
}	Motor mount - commutator end	48000593		
ļ	Screw	02105005		
15	Chassis	48000863		
7	Rear wheel	48000864		
<u>!</u> 1	Castor wheel	04320016		
:1a	Castor support	48000865		
8	Top cover	48002405		
5	Plug and cord assembly	04635018		
7	Hose assembly	35600361		
8d	Telescopic extension tube	48000880		
1d	Hepa filter	04365062		
3	Motor cover	03726030		
6	Bag door seal	03875063		
9	Bag full indicator	03935011		
0	Pre-motor filter	03875166		
0a	Filter kit	09205469		
1	Disposal bag	35600392		
5	Pressure switch tube	06605089		
8	Electronic module	48000580		
0	Module housing (protection)	03645010		
2	Spring clip	03835008		
6	Spring	03835006		
01	Bag holder	03645055		
02	Seal	03870606		
05	Motor support	03715024		
20	Floor nozzle	04845090		
57	Handle tube upper (curved hose end)	48000874		
65	Valve	04350201		
84	Noise reducer	03945048		



39000711 TS2065 001 1019 (03/05/2010)

Def	Description Description Description	Ricambio Part No. Piece E-Teil	Inizio Beginning Debut	Fine Ending Fin
Ref.	Descrizione - Description - Beschreibung - Descripcion	Pieza	Begin Inicio	End Fin
186	Noise reducer	03945026		
193	Cord clamp	03610367		
202	Silencer	03945049		
248	On/Off pedal	48000867		
249	Cord reel pedal	48000866		
251a	Motor housing seal	03875167		
257	Roundel (Hoover emblem)	05165002		
263	Flexible hose without edges	35600360		
280	Cord reel complete	04685037		
282	Potentiometer spindle	03275004		
285	Button spring	03835005		
368	Litter picker	03955000		
400	Seal for partition	03875168		
701	Bulkhead gasket	03115004		
720	Spring	03835024		
302	Seal	03875052		
1075	Frame	03726033		
1114	Multi function tool	04865025		

SENSORY WIRING DIAGRAM
(ALL TYPES- FIXED POWER / ROTARY CONTROL (BASIC+ ENHANCED)
APS/IR/APS







SENSORY Fitting Notes (Base Models)

Access to Main components

Open fully the Bag cover using the moulded handle at the rear of the cleaner, if required to remove fully unclip at the front of Bag cover by prising the 2 lugs on front handle from the Lower body and remove.

Remove the Exhaust filter assy from the Motor cover, remove the 4 screws at each corner of the Motor cover and lift up.

Motor Removal

Procede as above Access to Main components

Remove the Motor Mount upper you now have access to the Motor. Make a note of the 2 wires attached to the Motor and remove, lift out the Motor along with the rubber mount and plastic motor support, unless damaged you can leave the Motor mount lower in place.

Cord Reel /Module (On/Off Switch) Removal

Procede as above Access to Main components

Module Removal

You now have access to the Cord reel and Module (Includes On/Off Switch), to remove the Module and On/Off Switch unclip the module from its housing and unclip the Bag check indicator tube.

Lift up the Module assy and the Cord reel enough to gain access to the leads on the Cord reel, next taking note of the connections remove the 2 leads to the Cord reel assy then remove the 2 leads at the motor and pull the leads through the aperture in the Lower body, replace the Module(On/Off Switch).

Cord Reel Removal

Procede as above Access to Main components

Lift up the Module assy along with the Cord reel assy, disconect the 2 leads to the module and unclip the Bag check indicator tube you can now remove the Cord reel.

When replacing the Cord reel refit in the aperture of the lower body, care needs to be taken that the Cord reel brake button is in place to engage when the Cord reel pedal is pressed.





Cord Reel /On Off Pedals Removal

Open fully the Bag cover using the moulded handle at the rear of the cleaner, if required to remove fully unclip at the front of Bag cover by prising the 2 lugs on front handle from the Lower body and remove.

You now have access to the Motor cover, remove the 4 screws at each corner and lift away, turn the Motor cover upside down the pedals are each located by 3 lugs using a Terminal screwdriver prise away one lug at a time and push down the Pedal and remove.

Rear Wheel Removal

Turn the cleaner upside down, using a flat bladed screwdiver feel for one of the 3 lugs holding the Rear wheel in position and push in, using your other hand push the wheel away from you and gently ease away.

Castor Wheel Removal

Turn the cleaner upside down, using a Terminal screwdriver gently ease away and pull away from cleaner.

Electrical Checks

Check condition of plug----- if the pins are burnt or body cracked take appropriate action.

Check condition of the mains lead -----if chipped or burnt, take appropriate action.

Insulation test

Open fully the Bag coverr Remove the pre - motor filter.

Use a Metrohm.

Bond the Live and Neutral pins with one of the meter clips and connect the other meter clip to a terminal screwdriver.

Insert the screwdriver through the grill onto the fan casing.

Select- The MEGOHMS SCALE = MINIMUM READING 1 MEGOHM

SENSORY





BAGS

PUREHEPA BAGS

H60

Product code: 35600392 EAN code: 8016361737204 N° of layers: HEPA Anti-

odour filtration

N° of bags in pack: 4

H52 replacement

PUREFILT BAGS



H30S

Product code: 09178278 **EAN code:** 5010418137415

N° of layers: 3

N° of bags in pack: 5

ALLERGY DEFENDER SPRAY



A30S

Product code: 35600450 **EAN code:** 8016361739758 10 bottles per display

ALLERGY DEFENDER GRANULES



A31G

Product code: 35600451 **EAN code:** 8016361739765 15 boxes per display

FILTERS

PREMOTOR FILTERS



S76

Product code: 03875166 **EAN code:** 8016361900639

Chinese production

EXHAUST FILTERS



T57

Product code: 04365030 **EAN code**: 5010418160932

Washable microfilter



S58

Product code: 03875043 **EAN code:** 5010418159455

Double layer premotor filter European production



T70

Product code: 04365062 **EAN code**: 8032767162198


Washable HEPA filter



U27

Product code: 09205469 **EAN code:** 5010418169904

HEPA exhaust filter+ both new and old premotor filter version to satisfy all customer



U28

Product code: 09205451 **EAN code:** 5010418169898

Washable exhaust microfilter+ both new and old premotor filter version to satisfy all

customer

HOSES

HOSE

E32

Product code: 35600360



EAN code: 8016361734104

COMPLETE HOSE

D79



Product code: 35600361

EAN code: 8016361734111

COMPLETE ZOOM TUBE

D92



Product code: 35600526 **EAN code:** 8016361743434

* Picture as an example

NOZZLES

CARPET & FLOOR NOZZLES



G72

Product code: 04845090

EAN code: 8016361900646

TURBO NOZZLES J22



Product code: 04845091

EAN code: 8016361900653



G51

Product code: 04845034

EAN code: 5010418146707



J19

Product code: 04845046

EAN code: 5010418158809



G57

Product code: 04845038

EAN code: 5010418164350



CARESSE NOZZLE

G50

Product code: 04845044 **EAN code:** 5010418158793



G67

Product code: 04345058

EAN code: 5010418150667

MINI TURBO NOZZLE



J20

Product code: 09200356

EAN code: 8032767166387