Help Line

 Australia
 + 1-800-33-11-77

 Canada
 + 1-800-665-4339

 México
 + 1-800-234-1185

 United States
 + 1-800-955-0959

Fellowes

+ 61-3-8336-9700 Australia Benelux + 31-(0)-76-523-2090 Canada + 1-905-475-6320 + 49-(0)-5131-49770 Deutschland + 33-(0)-1-30-06-86-80 France Italia + 39-071-730041 + 81-(0)-3-5496-2401 Japan + 82-2-3462-2884 Korea + 60-(0)-35122-1231 Malaysia Polska + 48-(22)-481-96-12 España + 34-91-748-05-01 + 65-6221-3811 Singapore United Kingdom + 44-(0)-1302-836836 + 1-630-893-1600 United States

www.fellowes.com

Fellowes. 1789 Norwood Avenue, Itasca, Illinois 60143-1095 • USA • 630-893-1600

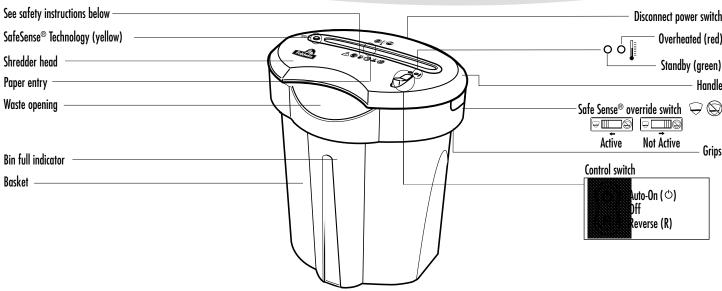
Australia Canada Deutschland France Japan Polska United Kingdom Benelux China España Italia Korea Singapore United States



ENGLISH

Sensor lights up

Model DS-3





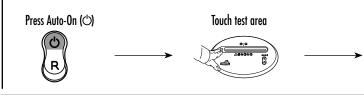
Breakthrough Safety Technology! SafeSense® stops shredding when hands are too close to the opening.

SET-UP

— To Test SafeSense® Technology

Place head on basket as shown. Disconnect power switch must be in ON (1) position to operate shredder.





CAPABILITIES

Will shred: Paper, small paper clips, credit cards and stables

Will not shred: Continuous forms, adhesive labels, transparencies, newspaper, cardboard, large paper clips, laminates or plastic other than noted above

Paper shred size:

Cross-Cut. . 5/32" x 2" (3.9 x 50mm)

Maximum:

maximom.	
Sheets per pass (Cross-Cut)	10
Cards per pass	
Passes per day	10-2
Paper width	
Continuous operation	· ·

*20 lb., 8.5"x11" paper at 120v, 60 Hz, 3.8Amps; heavier paper, humidity or other than rated voltage may reduce capacity.

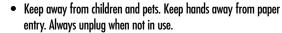
Fellowes SafeSense® shredders are designed to be operated in home and office environments ranging between 50 - 80 degrees Fahrenheit (10 - 26 degrees Celsius) and 40- 80% relative humidity.

IMPORTANT SAFETY INSTRUCTIONS — Read Before Using!

AWARNING

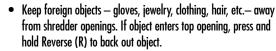










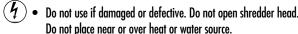


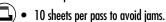


Avoid touching exposed blades under Cross-Cut shredder head.



• Never use aerosol, petroleum-based or other flammable products on or near shredder. Do not use canned air on shredder.





• The socket-outlet shall be installed near the equipment and shall be easily accessible.

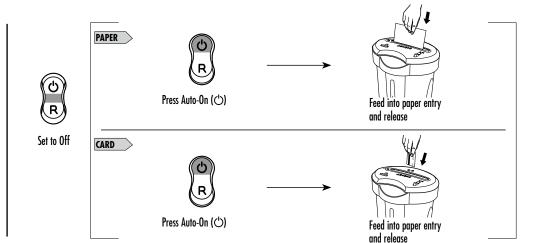
OPERATION



Continuous operation:

4-5-minute maximum

NOTE: Shredder runs briefly after each pass to clear entry Continuous operation beyond 4-5-minutes will trigger 20-minute cool down period.





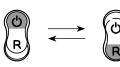
Set to Off

TROUBLESHOOTING

Paper jam: Set to Off (0), remove shredder head and empty bin. Replace shredder head, and follow any or all of the below procedures.







Alternate slowly back and forth



Set to Off (0) Press and hold and unplua from paper entry. Plug in. Reverse (R)

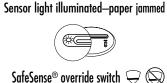
Shredder doesn't start:

- → Yellow SafeSense® active
- Yellow flashina SafeSense® not active Make sure head is on basket correctly
- Wait 20 minutes for motor to cool down Remove and empty basket

ATTENTION: If the SafeSense® light remains on, you must engage the So Override Switch in order to perform steps above. Once the jam is cleared, reset the SafeSense® feature (See SafeSense® instructions below)



-& SafeSense® paper jam: If the SafeSense® feature activates (SafeSense® light remains on) to cause the user to think the shredder has iammed when it has not, use the **Override Switch** to deactivate the SafeSense® feature and clear the paper. Warning — when switch is in override position, the SafeSense® light will flash and the SafeSense® feature will NOT function. Once the paper is cleared, reset the SafeSense® feature.



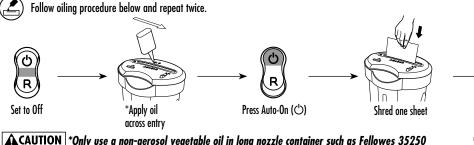


MAINTENANCE

Run regularly in reverse for one minute

Oil when bin is full, or immediately if:

- Capacity decreases
- Motor sounds different, or Shredder stops running



(v) R Press and hold

Reverse (R) 2-3 seconds



3

WARRANTY

LIMITED WARRANTY Fellowes, Inc. ("Fellowes") warrants the cutting blades of the machine to be free from defects in material and workmanship for 3 years from the date of purchase by the original consumer. Fellowes warrants all other parts of the machine to be free of defects in material and workmanship for 1 year from the date of purchase by the original consumer. If any part is found to be defective during the warranty period, your sole and exclusive remedy will be repair or replacement, at Fellowes' option and expense, of the defective part.

This warranty does not apply in cases of abuse, mishandling, or unauthorized repair. ANY IMPLIED

WARRANTY. INCLUDING THAT OF MERCHANTABILITY OR FITNESS FOR A PARTICULAR PURPOSE. IS HEREBY LIMITED IN DURATION TO THE APPROPRIATE WARRANTY PERIOD SET FORTH ABOVE. In no event shall Fellowes be liable for any consequential or incidental damages attributable to this product. This warranty gives you specific legal rights. The duration, terms, and conditions of this warranty are valid worldwide, except where different limitations, restrictions, or conditions may be required by local law. For more details or to obtain service under this warranty, please contact us or your dealer.

2