US STOVE PRODUCT LINE

UNITED STATES STO.

COMPANY

Keeping North America Warm Since 1869

P.O. BOX 151 • SOUTH PITTSBURG, TN 37380

(423) 837-2100

Visit our website at www.usstove.com

Wonderwood

Clayton

Hotblast

WOOD/COAL BURNING STOVES

SPECIFICATIONS & OPTIONS

 Exempt by the Environmental Protection Agency for low maintenance wood burning. · Features a lift-top with removable cooking eyes. Heat Output / Capacity: 24,000 BTUs/hr. / 650 square feet Fuel Type: Wood Flue Size: 6" Floor Required: Non-combustible Dimensions: 12" W x 23.25" H x 32.5" L Firebox Dimensions: 11" W x 14" H x 25" L Clearance: 36" to any combustible wall Shipping Weight: 150 lbs. Also available in Canadian version C226.

SPECIFICATIONS & OPTIONS

• Exempt by the Environmental Protection Agency for low

Heat Output / Capacity: 35,000 BTUs/hr. / 900 square feet





2007









1869

1261

SPECIFICATIONS & OPTIONS

Shipping Weight: 200 lbs.

maintenance wood burning.

Fuel Type: Wood

Flue Size: 6"

Features removable cooking eyes.

Floor Required: Non-combustible

Dimensions: 16.5" W x 28.75" H x 38" L

Clearance: 36" to any combustible wall

Also available in Canadian version C242.

Firebox Dimensions: 16" W x 18.375" H x 31" L

• No electricity required. Heavy-duty, cast-iron construction. Heat Output: 24,000 BTUs/hr. Heat Capacity: 650 square feet Flue Size: 6" Floor Required: Non-combustible Fuel Type: Wood/Coal Dimensions: 20" W x 22" D x 34" H Clearance: 36" to any combustible wall Shipping Weight: 216 lbs.

SPECIFICATIONS & OPTIONS

- · Cooking eyes.
- · Full-sized, functional oven. Front and top loading for coal or wood.
- No electricity required.
- Heavy-duty, cast-iron construction.
- Fuel Type: Wood/Coal
- Flue Size: 6"

Floor Required: Non-combustible

Dimensions: 34" W x 23" D x 32" H Clearance: 36" to any combustible wall Shipping Weight: 290 lbs.

King

Longvie

American Harvest





Ashley



SPECIFICATIONS & OPTIONS

 Plate steel construction. Large ceramic glass fire view and firebrick lining. Advanced latch system with coil handle. · Burns all grades of coal. Ash door and full-sized pan standard. · Cast-iron grates with external shaker handle. Heat Output / Capacity: 62,300 BTUs/hr. / 1,200 square feet Fuel Type: Coal Flue Collar Size: 6" Dimensions: 22" W x 35.75" H x 24" D Door Opening: 17.625" W x 12.375" H Clearance to Combustibles: Sides - 32"; Back - 17" Shipping Weight: 305 lbs. Optional: 120 CFM Blower

SPECIFICATIONS & OPTIONS

Heat Output/Capacity: 30,000 BTUs/hr./1.200 square feet Fuel Type: Wood Log Length: 16" Flue Collar Size: 6" Dimensions: 18" H x 27.75" W x 25" D Firebox Dimensions: 13.5" H x 17.25" D Door Opening: 11.25" W x 10" H Door Type: Glass/Cast iron with gasket Clearance to Combustibles: Sides - 30"; Rear - 29" Shipping Weight: 195 lbs. Optional: 100-120F-Thermodisc B36-Ultra-quiet crossflow blower

SPECIFICATIONS & OPTIONS

· Firebrick lined. • EPA exempt. Brass handles. • Glass door. Heat Output: 37,500 BTUs/hr. Heat Capacity: 980 square feet Fuel Type: Wood Flue Collar: 6" Dimensions: 27" W x 27.25" H x 18.5" D. Clearance to Combustibles: Sides - 26"; Back - 24" Shipping Weight: 250 lbs Optional: B36 Blower-100CFM

SPECIFICATIONS & OPTIONS

Heat Output / Capacity: 65,000 BTUs/hr. / 1,800 square feet Fuel Type: Wood Dimensions: 23.25" W x 30.25" H x 26.5" D Log Length: 20" Flue Collar Size: 6" Firebox Dimensions: 18.25" W x 20.25" H x 20" D Door Opening: 15.5" W x 12.25" H Clearance to Combustibles: Sides - 12"; Front - 48" Corner - 30" Shipping Weight: 343 lbs. Optional: 20 FAK-Fresh Air Intake Kit MOBILE HOME APPROVED!



SPECIFICATIONS & OPTIONS

• 200 CFM—Automatic circulation blower spreads heat evenly. Heat Output: 60,000 BTUs/hr. Fuel Type: Corn, Pellets Hopper Capacity: 70 lbs. (dried corn) Flue Collar Size: 3" (pell vent) Dimensions: 23.5" W x 33.25" H x 29.5" D Door Opening: 19.75" W x 11.675" H Clearance to Combustibles: Right Side - 3"; Rear - 3" Left Side - 7" Shipping Weight: 309 lbs.

MOBILE HOME APPROVED!

CORN/PELLET HEATER! APS 1200

APS 1600





SPECIFICATIONS & OPTIONS Heat Output: 36,000 BTUs/hr. Heat Capacity: 1,200 square feet


Fuel Type: Wood Log Length: 16" Flue Pipe Diameter: 6" Firebox Volume: 1.5 cubic feet Average Emissions: 6.5 grams/hr. Efficiency: 73% Dimensions: 22.75" W x 22.5" D x 29.75" H Clearance to Combustibles: Sides - 16"; Back - 17" Shipping Weight: 332 lbs. Optional: B36 Blower-100 CFM

SPECIFICATIONS & OPTIONS

Heat Capacity: 1,600 square feet Log Length: 18" Firebox Volume: 2.5 cubic feet Flue Pipe Diameter: 6" Average Emissions: 3.3 grams/hr. Efficiency: 71% Dimensions: 25.125" W x 26.5" D x 32.625" H Clearance to Combustibles: Sides - 16"; Back - 15" Shipping Weight: 424 lbs. Optional: B36 Blower-100 CFM **MOBILE HOME APPROVED!**

SPECIFICATIONS & OPTIONS

Heat Output: 60,200 BTUs/hr. Heat Capacity: 2,000 square feet Fuel Type: Wood Log Length: 19" Flue Pipe Diameter: 6" Firebox Volume: 3.4 cubic feet Average Emissions: 3.58 grams/hr. Efficiency: 72% Dimensions: 28.5" W x 29.25" D x 34.25" H Clearance to Combustibles: Sides - 19": Back - 19" Shipping Weight: 538 lbs. Optional: B36 Blower-100 CFM



BSK 1000

SPECIFICATIONS & OPTIONS

Construction: Heavy-duty cast-iron for increased durability Double Barrel Stove Kit: Increases efficiency by trapping flue gasses, creating greater heat transfer

Flue Required: 6" Floor Required: Non-combustible Clearance: 36" to any combustible wall Shipping Weight: 27 lbs. (BSK 1000)

17 lbs. (BKAD 500) Shipping Cube: .90 (BSK 1000)

.08 (BKAD 500)

Barrel not included.

SPECIFICATIONS & OPTIONS

Construction: Heavy-duty cast-iron for increased durability

Double Barrel Stove Kit: Increases efficiency by trapping flue gasses, creating greater heat transfer Flue Required: 6"

Floor Required: Non-combustible Clearance: 36" to any combustible wall Shipping Weight: 17 lbs. (BKAD 500) Shipping Cube: .08 (BKAD 500) Barrel not included.



UNITED STATES STOVE COMPANY P.O. BOX 151 • SOUTH PITTSBURG, TN 37380 • (423) 837-2100 Visit our website at www.usstove.com

Keeping North America Warm Since 1869



CONTACT INFORMATION

WOOD/COAL WARM AIR FURNACES

Fuel Type: Coal/Wood

Heat Outlet Size: 8" (2)

Dimensions: 40" H x 21" W x 35" L

Firebrick Lining: STANDARD

Shipping Weight: 375 lbs.

Firebox Dimensions: 27" H x 16.5" W x 22.5" L

Firebox Construction: Single front—Full 7 gauge

Clearance to Flue Pipe: Back - 18": Sides - 21"

Clearance to Combustibles: Sides - 12"; Front - 48"

Optional: 11 DIK-Induced Draft Kit with a remote wall

thermostat for wood or coal use.

Back - 30"

11 RKS-Cold Air Return Enclosure with Filter Box.

Flue Collar Size: 6"

Parts Department

Phone: (888) 299-1440 Fax: (423) 837-2129 E-mail: parts@usstove.com

Customer Service Phone: (800) 750-2723, ext. 3033, 3021 Fax: (423) 837-2109 E-mail: customerservice@usstove.com

Online Support

Website: www.usstove.com FAQ: Frequently Asked Questions Database E-mail: customerservice@usstove.com


Sales

Phone: (800) 750-2723 Fax: (423) 837-2109 E-mail: sales@usstove.com

Literature Request Phone: (800) 750-2723, ext. 4000 Fax: (423) 837-2109 E-mail: literature@usstove.com



UNITED STATES STOVE COMPANY P.O. BOX 151 • SOUTH PITTSBURG, TN 37380 • (423) 837-2100 Visit our website at www.usstove.com



1400



Heat Output: 110,000 BTUs/hr. Heat Capacity: 2,200 square feet Fuel Type: Wood Log Length: 25" Flue Collar Size: 6" Heat Outlet Size: 8" (2) Dimensions: 40.5" H x 24.5" W x 32.5" L Clearance to Combustibles: Sides - 12": Front - 48" Back - 30" Shipping Weight: 475 lbs. Optional: 12RAK Cold Air Return/Filter Box

SPECIFICATIONS & OPTIONS

Heat Output / Capacity: 87,000 BTUs/hr. / 1,200 square feet

1600G 2=

Heat Output: 135,000 BTUs/hr. Heat Capacity: 3,000 square feet Fuel Type: Wood/Coal Log Length: 28" Flue Collar Size: 6" Heat Outlet Size: 13" x 18" Firebox Dimensions: 48" H x 24" W x 50.5" L Clearance to Combustibles: Sides - 22"; Front - 48" Back - 20" Shipping Weight: 525 lbs. Optional: C61899-Cold Air Return/Filter Box C61999-Deluxe Cold Air Return/Filter Box 1124-Hot Water Coil Kit



Heat Output: 160,000 BTUs/hr. Heat Capacity: 3,600 square feet Fuel Type: Wood/Coal Log Length: 35" Flue Collar Size: 8" Heat Outlet Size: 18" x 18" Firebox Dimensions: 48" H x 26" W x 62" L Clearance to Combustibles: Sides - 22": Front - 48" Back - 20" Shipping Weight: 770 lbs. Optional: C61899-Cold Air Return / Filter Box C61999—Deluxe Cold Air Return/Filter Box



Log Length: 22"





SPECIFICATIONS & OPTIONS

Heat Output / Capacity: 119,000 BTUs/hr. / 2,500 square feet Fuel Type: Coal/Wood Flue Collar Size: 6" Cast-Iron with Gasket Dimensions: 40" H x 24" W x 42" L Firebox Dimensions: 27" H x 20" W x 28" L Firebox Construction: Single front—Full 7 gauge Clearance to Combustibles: Sides - 12"; Front - 48" Clearance to Flue Pipe Back: 18" Shipping Weight: 490 lbs. Optional: 11 DIK-Induced Draft Kit with a remote wall thermostat for wood or coal use. 11 RKL-Cold Air Return Enclosure with Filter Box.







WOOD/COAL STOVES / GAS HEATERS

SPECIFICATIONS & OPTIONS

SPECIFICATIONS & OPTIONS

SPECIFICATIONS & OPTIONS

1124-Hot Water Coil Kit

Heat Output: 31,000 to 87,000 BTUs/hr. Heat Capacity: 1,200 square feet Fuel Type: Coal/Wood Dimensions: 21" W x 40" H x 35" L Firebox Dimensions: 16.5" W x 27" H x 22.5" L Clearance to Combustibles: Sides - 12"; Front - 30" Rear - 30" Shipping Weight: 375 lbs. Optional: 11DIK-Induced Draft Kit w/Thermostat 11RKS—Cold Air Return/Filter Box

SPECIFICATIONS & OPTIONS

Heat Output: 25,100 to 107,000 BTUs/hr. Heat Capacity: 2,000 square feet Fuel Type: Coal/Wood Coal Capacity: 105 lbs. Flue Collar Size: 6" Heat Outlet Size: 12" Dimensions: 23" W x 46" H x 24" L Clearance to Combustibles: Sides - 12": Rear - 30" Shipping Weight: 375 lbs. Optional: 1124-Hot Water Coil Kit 24CRM-Cold Air Return / Filter Box (medium)



CAC/EC95

0

statement successive successive successive

SPECIFICATIONS & OPTIONS

Heat Output: 48.000 BTUs/hr. (2827): 43.000 BTUs/hr. (2941) Heat Capacity: 1,200 sq. ft. (2827); 1,100 sq. ft. (2941) Fuel Type: Coal (2827); Wood (2941) Coal Capacity: 50 lbs. (2827) Log Length: 23" (2941) Flue Size: 6" Floor Required: Non-combustible Lining: Firebrick Dimensions: 33" H x 19" W x 32.5" L (2827) 33.5" H x 32.25" W x 19.25" D (2941) Clearance: 36" to any combustible rear wall: 24" to side wall Shipping Weight: 245 lbs. (2827); 237 lbs. (2941) Optional: F36 Blower-Manual and/or Automatic

SPECIFICATIONS & OPTIONS

Heat Output: 48.000 BTUs/hr. (CAC): 45.000 BTUs/hr. (EC95) Heat Capacity: 1,200 square feet Fuel Type: Coal (CAC); Wood (EC95) Coal Capacity: 70 lbs. (CAC) Log Length: 24" (EC95) Flue Collar: 6" Height to Bottom of Flue Collar: 21.25" Dimensions: 34" H x 33.5" W x 21.25" D Firebox Dimensions: 24" H x 12.25" W x 18.875" D Clearance to Combustibles: Sides - 17": Rear - 35" Shipping Weight: 241 lbs. Optional: KB902-Two-speed Automatic Blower

SPECIFICATIONS & OPTIONS

- Slim Euro design cabinet with a sturdy cast-aluminum grill.
- · Full-width glass viewing area. Double firebox construction. Heat Output: 18,000 BTUs/hr. Heat Capacity: Up to 550 square feet Fuel Type: Natural or LP Dimensions: 26" W x 22.625" H x 6.75" D Vent Kit: STANDARD Thermostat: STANDARD Vent Pipe and Cap: STANDARD

DIRECT VENT!

Specifications & Options

 Slim Euro design cabinet with a sturdy cast-aluminum grill. · Full-width glass viewing area. Double firebox construction. Heat Output: 10.000 BTUs/hr. Heat Capacity: Up to 330 square feet Fuel Type: Natural or LP Dimensions: 15" W x 22.625" H x 6.75" D Vent Kit: STANDARD Thermostat: STANDARD Vent Pipe and Cap: STANDARD **DIRECT VENT!**



SPECIFICATIONS & OPTIONS

GAS FIREPLACES/HEATERS

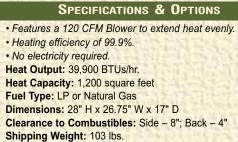
 Heating efficiency of 99.9%. · No electricity required. Heat Output: 39,900 BTUs/hr. Heat Capacity: 1,200 square feet Fuel Type: LP or Natural Gas Dimensions: 28.75" H x 33.5" W x 21" D Clearance to Combustibles: Right Side - 15"; Left Side - 8" Back - 4" Shipping Weight: 103 lbs. Shipping Cube: 10.25 Optional: WT47—Thermostat Kit RCK60—Hand-Held Remote

B2045

VF30i

SUME !!

B2020



- Shipping Cube: 10.25 Optional: WT47—Thermostat Kit
 - RCK60—Hand-Held Remote

SPECIFICATIONS & OPTIONS

- Realistic looking ceramic fiber logs.
- Piezo "matchless" ignitor with front panel access for ease of operation
- ODS (Oxygen Depletion Sensor) pilot for safe operation Thermostat controlled for maximum comfort and efficiency.
- Attractive brass highlights and generous viewing screen.
- · Controlled by wall-mounted thermostat.
- Heat Output / Capacity: 30,000 BTUs/hr. / 750 square feet Fuel Type: LP or Natural Gas Heating Efficiency: 99.% Dimensions: 32" H x 44" W x 24" D Firebox Dimensions: 22.5" H x 25" W x 13" D
- Shipping Weight: 106 lbs.

Specifications & Options

- Easy installation and realistic looking ceramic fiber logs.
- · Convenient side door access to the piezo "matchless" ignitor and millivolt control valve.
- ODS (Oxygen Depletion Sensor) pilot for safe operation.
- Attractive brass highlights and generous viewing screen. · Controlled by wall-mounted thermostat.
- Heat Output/Capacity: 14,000-20,000 BTUs/hr. / 420-600 sq.ft. Fuel Type: LP or Natural Gas

Overall Dimensions: 46.625" W x 39.875" H x 13.875" D Firebox Dimensions: 23.25" W x 21.5" H x 9.625" D Shipping Weight: 125 lbs.

- Optional: RCK60-Remote Control Kit WSK60—Wall Switch Kit B29-Blower
 - WT47—Thermostat Kit





