

## USER MANUAL

# Torpedo DIGITAL LEVEL

DWL-280 (0.05° Resolution) DWL-200 (0.1° Resolution)

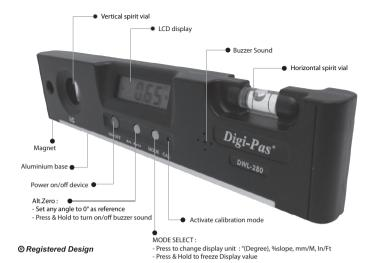


A Please take note that the device contains STRONG MAGNET!



Product of Singapore

#### **Device Overview**



## **Technical Specification**

 Dimension
 : 200 x 43 x 18

 Weight
 : 140 Grams

 Operating Temp
 : 0° ~ +50°(Celsius)

 Storage Temp
 : -10° ~ +60°(Celsius)

 Battery
 : 2 x CR2032 (3V)

## Cleaning

- Keep the level dry and clean. Remove any moisture or dirt with a soft, dry cloth.
- Do not use harsh chemicals, strong detergents or cleaning solvents to clean the level
- Do not submerge device in water while cleaning .Wiping or cleaning on device surface is sufficient

# **Battery Compartment**



Remove the battery cover.



For the first time usage, remove the plastic strip to connect the battery

# **Calibration Instruction**

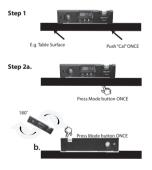
- Turn on the device then press 'CAL' button once, the screen will display flashing "CAL1"
- 2. a Place the device on a flat and clean surface, press "MODE" button once, the screen will display countdown, wait until screen countdown reach "1" and show "CAL2".
- b Rotate the device (180°) parallel to the surface then press "MODE" button again, the screen will display countdown, wait until screen countdown reach "1" and show "CAL3".
- c Position the device vertically (-90°) on a vertical surface, press "MODE" button again, the screen will display countdown, wait until screen countdown reach "1" and show "CAL4".
- d Rotate the device 180° parallel vertically to the surface (+90°) then press "MODE" button again, the screen will display countdown, wait until screen countdown reach "1".
- Calibration Done.


Note: Ensure the device is kept still during calibration

### ▲ Caution

Digi-Pas® device is calibrated in the factory for maximum accuracy. User can re-calibrate when necessary. Please refer to www.digipas.com for video demonstration on how to calibrate the device.

# Calibration Illustration





## Warranty

Digl-Tass® Digital level is warranted to the original purchaser to be fee from defects in workmanship and material JSB Tech will, at its option, repair or replace any detective part which may malfunction under normal and proper use within a warranty period of (one) year from the date of shipment. This one year warranty clause is NOT applicable to European Union (EU) member states. Purchases made in EU member states will be covered by the existing consumer laws across the composant Union, which provide states under the product and the pr

The exclusive remedy under any and all warrants and guarantess, expressed herein, and we shall not be liable for damages from loss or delay of equipments uses, consequential, or incidental damage. No tolder warranty is expressed or implied J.8B Tech specifically discident the implied warranties of merchantability and fitness for a particular numose.

Distributed by :		

Manufactured by JSB TECH Pte Ltd

Email: info@digipas.com

www.digipas.com