

Gas fireplaces are not only an effective and economical heating source but with all of the choices in style ... a beautiful and versatile addition to any home! With Napoleon's advanced technology, beauty of form follows function. Choose from many wonderful styles, rear or top direct venting, accessories and options to personalize your very own fireplace. Imagine the possibilities! Units may be located just about anywhere because no chimney or foundation is required.

Gas fireplaces are easy on the pocketbook. These units cost just pennies per hour to operate and are available in natural gas or propane ... Not to mention the convenience! Instant on and off operation and automatic temperature control with a wall thermostat or a state-of-the-art digital remote. Any which way, you're in control of your total home comfort.

Bring the comfort of a Napoleon Gas Fireplace home and see for yourself why a Napoleon fireplace is LIKE NO OTHER!

Many Styles...One Objective Dynamic Performance

Outstanding Quality NAPOLEON FEATURES

Warranty



Burner System

Napoleon Fireplaces offer some of the most technologically designed precision port, two stage, three stage and tower burner systems on the market today! You'll love the allure of a woodburning atmosphere with our YELLOW DANCING FLAME® burner systems.

Performance

Napoleon's maximum efficiencies are comparable to a finely tuned automobile. Years of research, design and testing have enhanced optimum performance allowing Napoleon products to achieve some of the highest heater rating efficiencies on the market. Our products continuously surpass industry standards not only in appearance but in efficiency and performance.

Zero Clearance

Avoids the installation restrictions associated with traditional fireplaces. No costly foundations or chimneys required. Frame with standard 2×4 's right up to the outside of the unit adding versatility to installation. Lightweight design allows for installations in any room in your home, even bedrooms & bathrooms!

NAPOLEON GAS FIREPLACES are manufactured under the company's strictest quality standards. When you see our President's Limited Lifetime Warranty Logo, you can be confident it's backed by the assurance of high quality, durability and service. To further support Wolf Steel's guality commitment, the company is registered under the world recognized ISO9001-2000 QUALITY SYSTEM CERTIFICATION. Remote Control You can command the power of fire simply with the tip of your fingers! Our ADVANTAGE PLUS™ digital remote control boasts an easy-to-read back-lit digital readout of the room

in C° or F° .

Clear Unobstructed View All Napoleon Fireplaces offer you a clear unobstructed view of the entire firebox.

Impressive Features for your Convenience



temperature. The built-in thermostatic control takes a temperature reading every few seconds and turns the fireplace on or off instantly! This remote control will even remind you when it's time to replace the battery. For your peace of mind the ADVANTAGE PLUS[™] also features a child proof safety lock and reads temperatures





Logs

The distinctive PHAZER[®] logs and glowing embers of our Napoleon fireplaces, inserts and stoves are impressively realistic! Our flame and log pattern is so lifelike ... it's difficult to tell the difference between a real wood burning fire and a Napoleon PHAZER[®] fire!".

Direct Vent Technology

Napoleon's Direct Vent Fireplaces do not require a chimney and can be vented directly through a wall or roof. The direct vent draws its combustion air from outside while venting to the same outside atmosphere thereby not consuming warm house air, nor competing with other appliances and furnaces for combustion air. Direct venting also eliminates drafts and heat loss associated with other fireplaces.

No Power ... No Problem!

Weather out the storm in the comfort of your own home! A Napoleon fireplace requires no electricity to light or operate. A builtin millivolt system ensures reliability even during power failures! And all Napoleon fireplaces will give you plenty of heat when you need it most.

Outstanding Efficiency

Napoleon's "Deluxe" Premium Package!

Offering a stunning array of included accessories, this deluxe fireplace comes complete with an exclusive Night Light - perfect for accenting the realistic fire logs while the flame is not on, heat circulating thermostatically controlled blower, Phazeramic[™] double flame burner and the popular old town red brick panels. The GD70NT-S offers you a wide range of heat output and control with a remarkable 50% turn down rate and an outstanding 81% efficiency rating. A 35,000 BTU burner provides cozy heat with a stunning YELLOW DANCING FLAME[®] pattern! With a 682 square inch viewing area, the Starfire[™] is a one of a kind fireplace that you will be proud to show to family and friends! The perfect fit for great rooms and larger family rooms.

and the second

TEXESTER OF

A LOUIS DE LE COLOR DE LE COLO

nental Insets.

for that masonry look and feel! e for GD70NT-S & GD36NTR)

Contraction of the local division of the loc

DECORATIVE CHOICES



Black ornamental insets, black door



Brass plated louvres, 24 karat gold plated door, brass plated 3D trim



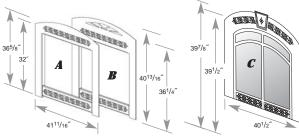
24 karat gold plated door, brass plated louvres



Black ornamental face plate, 24 karat gold plated door



Black ornamental face plate, black door





24 karat gold plated louvres, black door



24 karat gold plated door & ornamenta insets



Brushed 24 karat gold plated ornamental face plate, black door



24 karat gold plated ornamental face plate, black door



- A -Ornamental face plate designed for marble/tile backing
 B -Ornamental face
- plate designed for flush wall installation C -Decorative face
- Decorative face
 plate with operable
 safety screen door

Area

The BGD48 offers the ultimate in enjoyment and comfort from it's massive 26 1/2" x 44 1/2" viewing area and 36,000 BTU's. It also comes with a convenient 45° venting making it's top or rear vent option an easy fit for any room. With a realistic log set and a beautiful wood fire look, the BGD48 fills your room with warmth and glow.

Everything you could ever need in a fireplace and more! Beauty, elegance, versatility, 705 square inch viewing area and up to 45,000 BTU's! A high-tech, dual level, double-flame burner provides up to 83% efficiency of YELLOW DANCING FLAMES®. All you have to do is sit back and enjoy the fire! With flexible aluminum venting and a 45° angled take-off, this fireplace offers you the most versatile installation applications in the industry!



Model BGD40N- Multi View

Designed With You in Mind





BGD40N see-thru model with polished brass contour louvres

Any way you look at it ... the BGD40N is a beautiful multi-view fireplace worthy of a place in your home! Install the see-thru, corner (left or right) or peninsula model. With the flexibility this fireplace offers, you'll be sure to find the perfect location in your home! And with up to 30,000 BTU's it's not only a stunning and great looking addition to your home, but an economical and dependable heating source as well!

Model BGD40N Peninsula, with 24 karat gold plated ornamental insets





The standard MIRRO-FLAME™ porcelain reflective panels heighten the beauty of the YELLOW DANCING FLAME® creating four spectacular fires in one! Design possibilities are impressive with dozens of exceptional decorative options. The 45° venting allows installation almost anywhere, in any room. An excellent choice for comfort and style.

The BGD38NT is a stylish yet functional heat source providing up to 26,000 BTU's and offering a 50% turn down rate for maximum efficiency while still creating a beautiful flame. A fireplace that adds distinction to any room!




Model GD36NTR

Best Seller

highly efficient fireplace.

The Chameleon, one fireplace over 40,000 different looks. Just the right amount of heat and luxury! Pure. Simple. Tasteful. Whether you're looking to heat a small or large room the GD36NTR is the answer. With BTU input ranging from 17,500 to as much as 27,000 this great looking fireplace is the way to go. Builders and homeowners alike love this full sized,



for in a fireplace yet is small enough to fit practically anywhere! With up to 22,000 BTU's and 79.4% maximum efficiency this beautiful clean-burning fireplace will provide you with cozy heat, versatility and functionality! And, being only 12" deep... think of the installation possibilities!

Firep

LUXUITIOUS

GD36NTR shown with 24 karat gold plated heritage insets, bay front with safety screen and decorative brick panel (Inset: black louvres, Herringbone decorative brick panels and 24 karat gold plated webbed arched door)

www.fireplace



Endless Installation Possibilities

The GD33/34 combines all of the energy efficiency and convenience you're looking

Cast Iron SURROUND KITS Surround your gas fireplace with the rich colors

of these finely crafted, European castings!



Porcelain Majolica Green



Porcelain Majolica Blue



Porcelain Majolica Brown




Porcelain Black -Also available in painted black



Model	Kit #	Α	в	С	D
GD36NTR	CFSK-A	39 7/8"	45"	36 7/8"	1 1/2"
GD70NT	CFSK-B	43"	45"	40"	2 5/8"
GD45NT	CFSK-B	43"	53 7/ ₈ "	40"	2 5/8"
BGD40N*	CFSK-A	39 7/8"	45"	36 7/8"	1 1/2"
BGD42N-D	CFSK	43"	50 5/8"	40"	2 5/8"
BGD38NT	CFSK	43"	45"	40"	2 5/8"
* see-thru model only					

Ornamental Insets Transform your fireplace with distinctive

ornamental insets, available in exquisite finishes.



MIRRO-FLAME[™] porcelain enamel panels reflect the YELLOW DANCING FLAME® on both sides & the back wall of the fireplace, creating 4 spectacular fires in 1!



ANDIRONS

Designed to simply stand in front of the logs and give the optimum masonry look and feel. They will fit directly in a bay window or bay front kit or rest inside the fire box.

O



DECORATIVE DOOR KITS

For the GD36NTR or BGD40 available in 24 karat gold plated or traditional painted black, with optional screen. Webbed arched door kits available for the GD45N.







Rectangular door kit



Arched door kit



Northern decorative door



Southwestern decorative door

Northern and Southwestern decorative doors available in 24 karat gold plated, pewter and traditional painted black







Optional Decorative Accessories



Old town red brick panels available for the GD70NT-S and GD36NTR



Herringbone panels available for the GD36NTR



Stainless Steel Brushed Louvres, 3 D Trim in Brushed Stainless Steel



Polished Brass Louvres with Polished Brass Rectangular Door Trim Kit



Polished Brass Contour Louvres



Polished Brass Louvres, 3" Polished Brass Trim, Bay Window



Black Contour Louvre kit and 6" Stainless Steel Bevelled Trim



Polished Brass Louvres, 3 D Trim in Polished Brass Polished Brass Louvres, 6" Polished Brass Trim







Polished Brass Louvres with Bay Window Kit



Polished Brass Louvres with Webbed Arch Door







Polished Brass Louvres, 3" Polished Brass Trim Kit Antique Brass Plated Louvres and Antique Brass Plated 3"Trim





Antique Brass Plated Louvres and Antique Brass Plated 2"Trim



Black Contour Louvre Kit





Polished Brass Louvres and 3" Bevelled Polished Brass Trim



Black Louvres with Black Bay Window

* Above pictures for demonstrating Trim Kits. Accessories may not be suitable for all units or available in all finishes, see the installation manual for specifications. Log sets are for visual effect only. **louvres available in traditional or new contour design **Product Specifications**

Madal	F 1	DTU		Maximum Heating Efficiency				
Model	Fuel	BTU Input	BTU Output	AFUE	Steady State			
GD70NT-S	Natural Gas Propane	35,000 33,000	28,350 26,400	72% 72%	81% 80%			
BGD48N	Natural Gas Propane	36,000 36,000	23,500 23,500	62% 62%	65% 65%			
BGD40N	Natural Gas Propane	30,000 30,000	20,400 20,400	- -	68% 68%			
GD45N	Natural Gas Propane	45,000 40,000	36,900 33,200	- 67.3%	82% 83%			
BGD42N-D	Natural Gas Propane	28,500 24,000	19,500 16,000	64% 61.5%	68.5% 67%			
BGD38NT	Natural Gas Propane	26,000 26,000	16,750 17,200	57% 58%	64.4% 66.2%			
GD36NTR	Natural Gas Propane	26,000 26,000	22,400 22,800	73% 74%	86% 88%			
GD34NT	Natural Gas Propane	24,500 24,500	19,500 19,500	-	81.3% 81.3%			
GD33NR	Natural Gas Propane	22,000 22,000	17,000 17,500	63% 63%	77.2% 79.4%			

Years of research, design and testing have enhanced optimum performance allowing Napoleon products to achieve some of the highest heater rating efficiencies on the market. Our products continuously surpass industry standards not only in appearance but in efficiency and performance.

Installation Versatility

- No need for costly foundation or brick work
- Ground level and above installations
- Zero Clearance to combustibles
- Suitable for mobile home installations

- In Canada, approved for R2000 advanced housing
- Basement installations, even below grade using a Periscope
- Also approved with Simpson Dura-Vent direct vent pipe
- Approved for bedroom, bathroom & bedsitting room installations

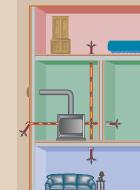
Heating Flexibility

HOT AIR DISTRIBUTION KIT

With the hot air distribution kit and its independent fan control, you are offered a choice of distributing a portion of the heat generated from your fireplace either to other rooms, adding to your overall home comfort ...

OR

when fireplace heating efficiency is secondary to the ambiance of a fire, disperse it outdoors ... ideal for entertaining.



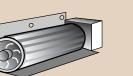
Thermostat

Optional thermostatic control maintains adjacent room temperature for even greater convenience.



BLOWER

When you want to extract maximum heat an optional heat circulating blower offers increased heating efficiency. A thermal sensor switch automatically turns blower on and off and a variable speed control is designed to be installed in the bottom of the unit or on a wall.



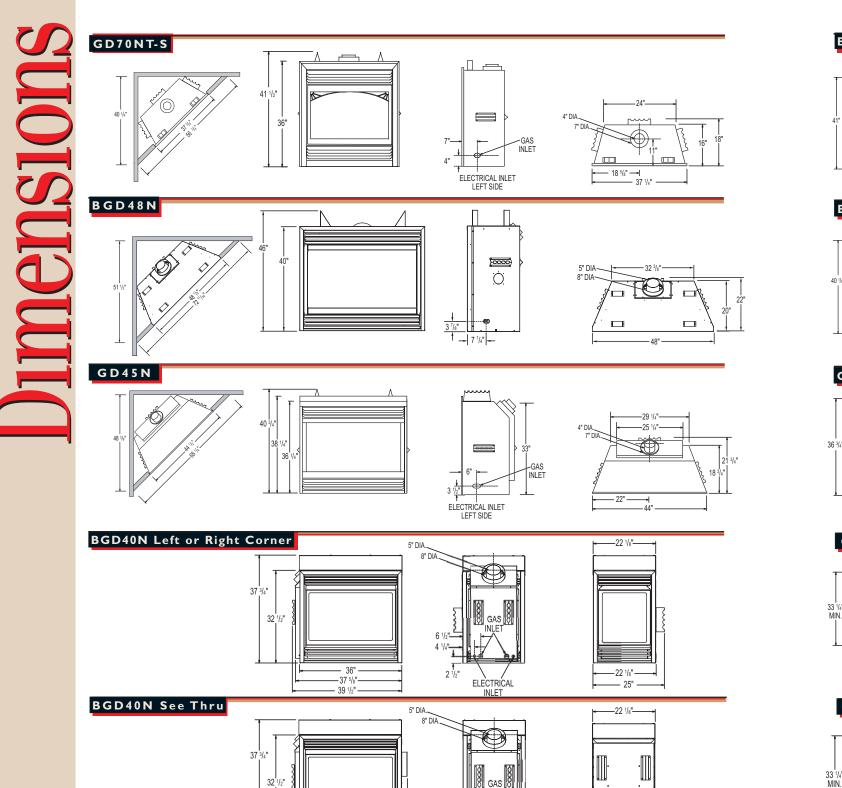


	GD70NT-S	BGD48N	BGD40	GD45N	BGD42N-D	BGD38NT	GD36NTR	GD34NT	GD33NF
Heater rated	Y	Y	Y	Y	Y	Ν	Y	Y	Y
Wall Furnace rated	Y	Ν	Ν	Y	Ν	Ν	Y	Ν	Y
Vents, vertically or horizontally	Y	Y	Y	Y	Y	Y	Y	Y	Y
Hinged door assembly	Y	Ν	Y	Y	Ν	Y	Y	Ν	Ν
Venting	Тор	45°	45°	45°	45°	Тор	Rear/Top	Тор	Rear
PHAZER [®] logs	S	S	S	S	S	S	S	S	S
Ceramic glass	S	-	-	S	-	-	S	S	S
Tempered Glass	-	S	S	-	S	S	-	-	-
Door Size HxW (in inches)	23 × 31 5/8	26 1/2 x 44 1/2	End 19 3/8 x 17 1/8	22 I/4 × 39 I/2	22 × 38 5/8	23 × 31 5/8	19 3/8 x 31 5/8	16 × 30 5/8	16 × 30 5/
			Face 19 3/8 x 31 5/8						
100% safety shut off	S	S	S	S	S	S	S	S	S
Zero clearance	S	S	S	S	S	S	S	S	S
No hearth extension required	S	S	S	S	S	S	S	S	S
Sealed combustion chamber	S	S	S	S	S	S	S	S	S
Presidents Limited Lifetime Wa	rranty S	S	S	S	S	S	S	S	S
STANDARD: S	OPTIONAL: C) YES: Y	NO:N	N/A: -					

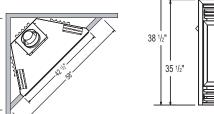
ANSI Z21.50 for Vented Gas Fireplaces.

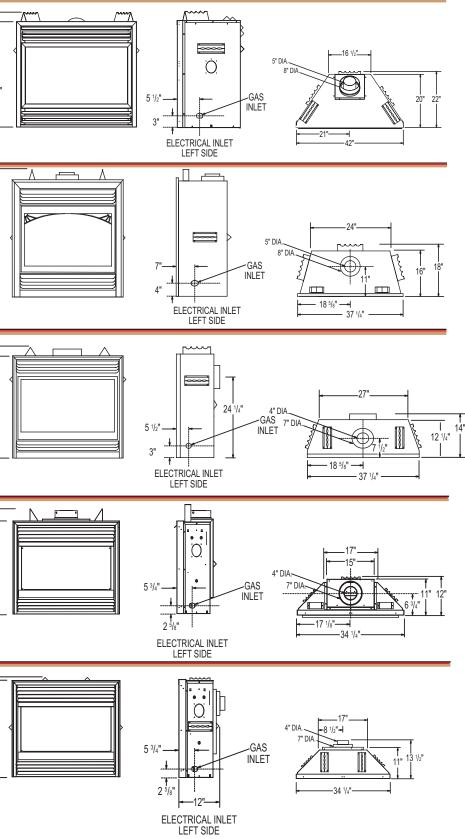
Аc GD70NT-S BGD48N BGD4 Decorative brick panels S Old town red brick panels S Metal brick panels Ο Herringbone MIRRO-FLAME[™] porcelain reflective panels -Ο _ 0 Ο Ο Polished brass trim Ο Antique brass trim -0 Ο 0 Brushed stainless steel trim Textured black bevelled trim \bigcirc --0 0 Polished brass 3D and bevelled trim O 0 Antique brass 3D and bevelled trim O -Ο 0 Brushed stainless steel 3D and bevelled trim O Polished brass rectangular door trim -Ο _ Bay window kit -Ο \bigcirc Bay front kit with screen Ο Arched door facia Ο Webbed arch door facia kit Ο Ornamental face plates -Arched face plate with double Ο door safety screen --0 Ο Ο Polished brass louvres 0 24 karat gold plated louvres --Brushed stainless steel louvres \bigcirc Ο 0 \bigcirc Ο 0 Black louvres 0 Antique brass louvres _ _ Ο Ο 0 Ornamental insets• Ο Ο Andirons \bigcirc Decorative door kits Ο --Ο Cast iron surrounds••• Ο 0 0 Hot air distribution kit Ο -Hand-held on/off remote control 0 0 Ο with digital readout Hand-held on/off thermostatic Ο Ο Ο remote control Hand-held modulating thermostatic Ο remote (controls flame and blower) Ο Ο Wall thermostat Ο Ο Ο Heat circulating blower Ο Ο S Pre-Wired wall switch S S S Attached gas flex connector S Night light S

cessories									
40N	GD45N	BGD42N-D	BGD38NT	GD36NTR	GD34NT	GD33NR			
5	S	-	-	0	0	0			
-	-	-	-	0	-	-			
-	-	-	-	0	-	-			
-	-	S	0	Õ	0	0			
)	-	0	0	0	0	0			
	-	0	-	0 0	0 0	0 0			
	-		0	0	-				
\supset	0	- 0	0	0	0	-			
)	-	-	0	0	-	-			
	0	0	0	0	0 0	0 0			
	-	-	-	0	-	-			
)	-	-	0	0	0	0			
2	-	-	-	0	-	-			
)	0	-	-	0	0	0			
-	-	-	-	-	-	-			
		0	0	0	0	0			
C	-	0	0	0	0	0			
\sim	0	0	0	0	0	0			
	-	-	-	0		_ O*			
	0	0	0	0	O*	0*			
	0 0•• 0	-	-	0	-	-			
)•••	0	0	0	0	-	-			
-	0	0	0	0	0	0			
)	0	0	0	0	0	0			
)	0	0	0	0	0	0			
\supset	0	0	0	0	_	_			
)	0	0	0	0	0	0			
	O S	0	O S	O S	O S	O S			
-	5	S S	5	5	5	5			
-	_	-	_	_	_	_			
	ONL (Cas three stars)	****	+			1			

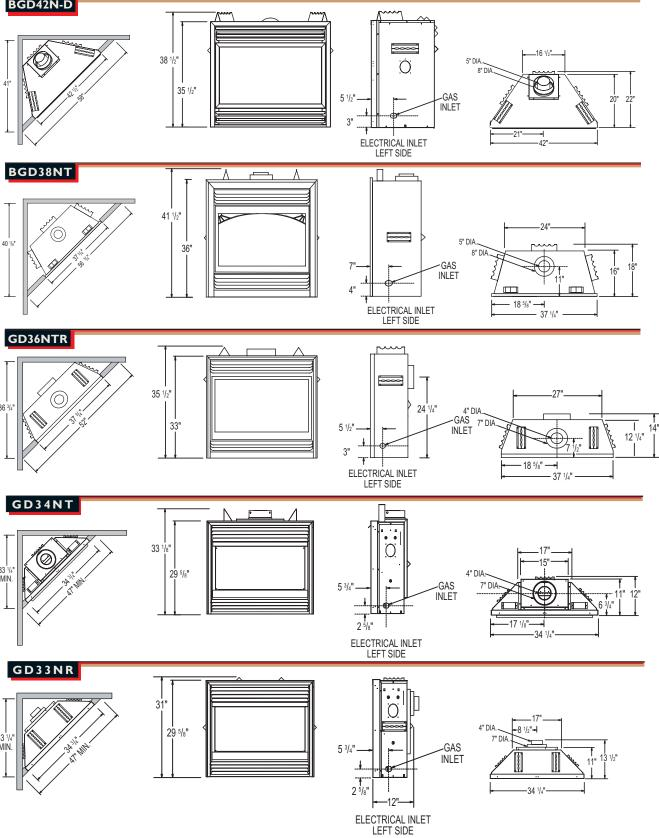


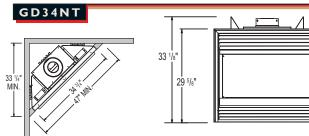




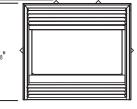


BGD38NT 41 ¹/₂" 36"



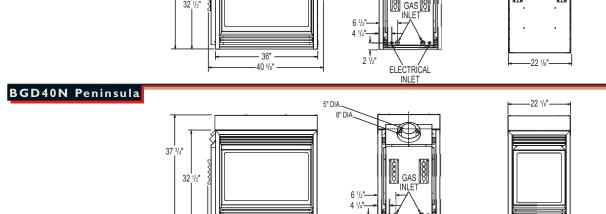






Line dimensions are to be used as a guide only. Please consult your installation manual for updated and precise measurements before proceeding to install or frame your Napoleon Fireplace unit.

Installation Manuals can be requested from your dealer or found on the Napoleon Website: www.napoleonfireplaces.com

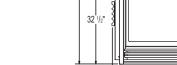


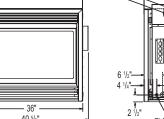
-37 5/8"-

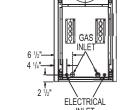
- 39 1/2"







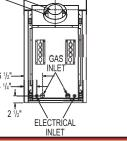




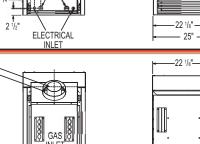
2 1/2

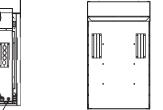
ELECTRÍCAL

INLET

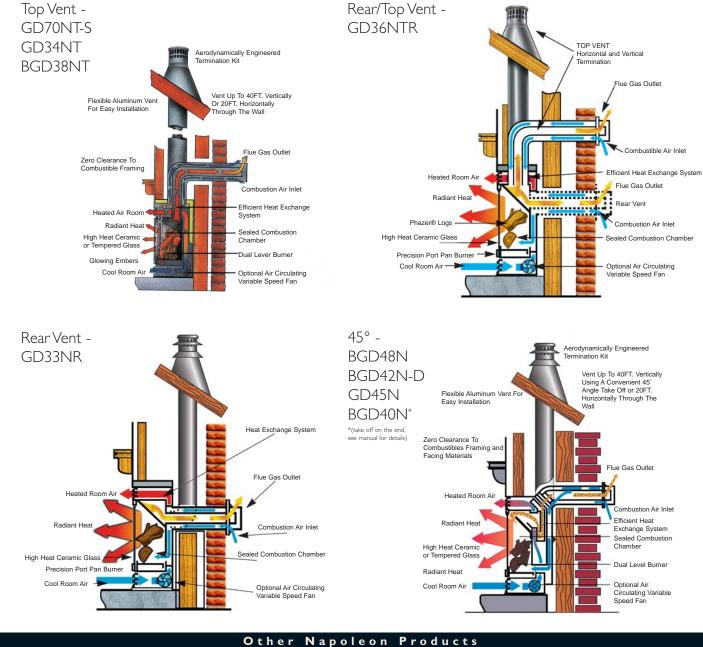








Venting Flexibility





Consult your owner's manual for complete installation instructions and proper clearances to combustible materials. Check all local and national building codes and gas regulations. All specifications are subject to change without prior notice due to on-going product improvements. Napoleon® is a registered trademark of Wolf Steel Ltd. Patent U.S. 5.307.801, 75054-Can. 2.073.411, 2.082.915, 745 © Wolf Steel Ltd.

Crittenden, Kentucky

USA 41030



Fireplace DesignStudic com Wolf Steel Ltee-Logistique Quebec Wolf Steel USA Inc. 7200 Route Transcanadienne Montreal, PQ Canada H4T 1A3

Phone: 705-721-1212 • Fax: 705-722-6031 www.napoleonfireplaces.com • www.fireplacedesignstudio.com ask@napoleon.on.ca



Authorized Dealer