qvi25fb Gas FireBrick[®] Insert







FireBrick® Technology from **Quadra-Fire** offers you a stunning new alternative for upgrading your existing fireplace. Utilizing a new patented process, the firebox and interior brick lining are molded from Firebrick material to capture that traditional wood fireplace look. This

seamless firebox construction also allows us to use larger glass, giving you a better view into those soothing flames and logs. This quiet and durable material is extremely efficient. FireBrick pushes the heat into the room instead



Think Outside the Box

of absorbing and losing heat into the fireplace itself. Three front options are available in several finishes to help you complement your original fireplace and room décor. The model qvi25fb will operate during an electrical power outage and is the best choice for high efficiency and heat output in smaller fireplaces.

Standard Features

- 331 sq. in. of Viewing Glass
- High Efficiency FireBrick[™] Firebox
- Six Piece Glowing Log Set
- Inviting Fire with Glowing Coals
- Tapered Firebox
- Decorative Andirons
- Adjustable Flame
- Quiet Operation
- Limited Lifetime Warranty

Options

- 3 Available Fronts: Screen Only, Bi-fold Glass Door, Sun Prairie with Cabinet Doors
- 2 Panel Sizes
- Adjustable Hearth Support
- Variable Speed Blower (160 cfm)
- IMPORTANT: Not to be used with Bi-fold Glass Door
- 3 Available Remote Controls including On/Off with Digital Thermostat Control
- 2 Wall Thermostats

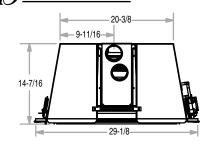
<u> A</u>vailable Fronts

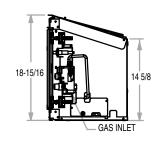


Sun Prairie with Cabinet Doors shown in Hammered Pewter. Also available in Black.

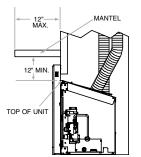
Available From:







Clearances



MINIMUM FIREPLACE SIZE

Location	Inches	Millimeters
Front Width	30 7/8″	784
Rear Width	25 5/8″	651
Depth	15″	381
Height*	19 1/2″	495

*NOTE: If exhaust collar on insert and fireplace damper do not line up, add 4 inches (102mm) to minimum fireplace height for bends in vent pipe.

Technical Data

Width (front)	
Width (back)	
Height (front)	18 15/16″
Height (back)	14 5/8″
Depth	14 7/16″

P<u>erformance</u>

Heating Capacity	Up to 1,500 sq. ft.*
BTU Input NG	21,800 - 29,650
BTU Input LP	16,000 - 27,000
Efficiency	up to 80% NG / 81% LP

Canadian P4 Efficiencies: NG 58.67% / LP 55.8%

The strongest in the industry, Quadra-Fire provides a limited lifetime warranty on gas-burning products for their most important aspects: firebox and heat exchanger.



For full warranty details go to www.quadrafire.com

IMPORTANT - READ BEFORE YOU INSTALL!

Refer to the Owner/Installation Manual for complete clearance requirements and specifications. The images and descriptions in this brochure are provided to assist you in product selection only.

*Heating capacity rating is to be used as a guideline only and may differ slightly due to climate, building construction and condition, amount and quality of insulation, location of the heater, and air movement in the room.

Visit our Website at www.quadrafire.com

Quadra-Fire is a registered trademark of Hearth & Home Technologies. Product specifications and pricing subject to change without notice. The Quadra-Fire qvi25fb direct vent gas fireplace heater is listed by Underwriters Laboratories and is approved for Canada and USA to ANSI Z21.88-2002/CSA 2.33-2002, Vented Gas Fireplace Heaters, and UL307B.



Bi-fold Glass Doors



Standard40" x 28" Large40" x 32"

PANEL SIZES