

Cold Sore Reliever

User Manual

CSR1 Series

Content

Introduction >	2
Parts	3
General Warnings and Safety	4
Using the Cold Sore Reliever	5 - 6
Battery information	7
Specification	8
Troubleshooting	9
Frequently Asked Questions	10 - 12
Maintenance and Cautions	13
Warranty	14
Explanation of symbols on unit	15

Introduction

Thank you for purchasing the Kinetik Cold Sore Reliever.

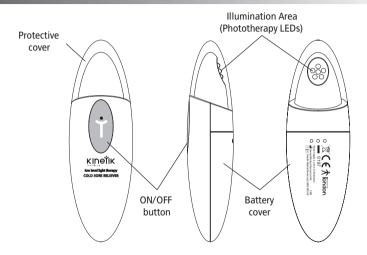
The Kinetik Cold Sore Reliever is highly effective at relieving cold sores. It uses Red Light Therapy which is recognised as a safe and effective treatment by many healthcare professionals. Before using, please read the instructions carefully.

1 in 4 people in the UK suffer from recurring cold sores. They are caused by a viral infection and can be triggered when you are feeling down or even by sunlight. The blisters can be uncomfortable and can make some people feel self-conscious.

The Kinetik Cold Sore Reliever is an innovative and effective treatment which uses Red Light Therapy to stimulate cell regeneration, thus speeding up the healing time of cold sores. It can be used when you first feel the tingling sensation, or even after the blister appears.

IMPORTANT: PLEASE KEEP THIS USER MANUAL FOR FUTURE REFERENCE

Parts



General Warnings and Safety

Notice:

- This is not a toy, do not look directly into the LEDs, even when using optical protection (for example sunglasses)
- · Do not use if your eyes are sensitive

Warnings:

- · Children under 12 years of age must be supervised by an adult when using this product
- · Not suitable for people with pacemakers or other implanted medical devices
- · Avoid using the device in the vicinity of flammable or anaesthetic gases
- Do not use the device if you are connected to, or in the vicinity of high-frequency surgical or industrial equipment
- Do not use the device in the direct vicinity of short-wave or microwave equipment
- Do not shine directly into the eyes of other people or animals

Using your Cold Sore Reliever

- Remove the protective cover and press and hold the ON/OFF button for 2 seconds to turn the unit on. The unit will emit a beep while in use, signifying that the device is working properly.
- Gently place the illumination area on to the cold sore (for the most effective results, the illumination area must touch the cold sore at all times). Keep the illumination area in place until the 1 minute treatment cycle has ended.
- When the battery power is low, a continuous beeping sound will be heard to indicate that the batteries should be replaced.
- 4. Once the treatment cycle has ended, the unit will automatically switch off. Clean the illumination area with an alcohol wipe and replace the protective cover. Do not immerse the unit in water

THE ILLUMINATION AREA SHOULD BE CLEANED CORRECTLY BEFORE AND AFTER USE

Using your Cold Sore Reliever

Cold Sore Reliever is a personal treatment device. To avoid cross contamination, do not share this device with other people.

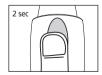
Treatment Time and Intervals

One treatment cycle lasts for approximately 1 minute. The unit will automatically turn off after the treatment cycle is over. If you need to turn the unit off during treatment, press the ON/OFF button.

For best results, do not exceed 1 treatment cycle in the same area in any 1 hour period. Repeated (back to back) treatment cycles in the same area will actually reduce the healing effects and is therefore not recommended. If you have multiple areas to treat, treat each area for 1 minute then move to the next affected area.

For some people, a single treatment cycle, three times a day, for 2 to 3 days may help reduce symptoms of cold sores. Additional treatment cycles may be permitted and indeed will be beneficial, provided you do not exceed 1 treatment cycle, in the same area, in any 1 hour. Continue daily treatment as needed.

NOTE: If you feel any discomfort or pain at any time during treatment, turn the unit off and stop using immediately. Consult your local pharmacist for advice.





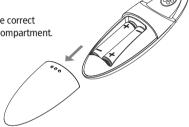




Battery Information

Inserting the batteries into the unit

- 1. Open the battery cover at the back of the unit.
- Insert 2 x AAA batteries (included) observing the correct polarity as shown on the inside of the battery compartment.
- 3. Replace the battery cover.



- · Dispose of batteries safely according to the battery manufacturer's instructions
- · Remove the batteries if the product will not be used for a long period of time
- Do not mix old and new batteries or different types of batteries
- WARNING: If batteries leak and come into contact with the skin or eyes, wash immediately with copious amounts of water
- · Keep batteries away from infants and young children

Specifications

Model Number: CSR1

Product Name: Kinetik Cold Sore Reliever

Technology of Treatment: Single wavelength phototherapy

Red Wavelength: $660 \text{ nm} \pm 20 \text{nm}$ Operating Time: $1 \text{ minute} \pm 10 \text{s}$

Operating Temperature / Humidity: $10^{\circ}\text{C} \sim 40^{\circ}\text{C} (50^{\circ}\text{F} \sim 104^{\circ}\text{F}) / 20\% \sim 85\% \text{ RH}$

Storage and Transport Temperature/ Humidity: $-5^{\circ}\text{C} \sim 50^{\circ}\text{C} (-23^{\circ}\text{F} \sim 122^{\circ}\text{F}) / \text{less than } 85\%$

Battery: 2 x AAA batteries (included)

Life of Battery: Approx 50 treatments (1 min each time)
Size: Approx H 122mm × W 38 mm × D 28 mm

Weight: Approx 39g (without batteries)

This is a class IIa medical device and fulfils the provisions of medical devices directive 93/42/EEC.

Troubleshooting

Problems	Cause	Solution
Can not turn on the device	Batteries are not installed or low on power	Install/change the batteries as necessary
	Batteries are not installed correctly	Check batteries are inserted correctly Re-insert batteries observing the correct polarity
	Did not press the ON/OFF button for 2 seconds	Press the ON/OFF button for 2 seconds again
Hear a rapid beeping sound	Low battery	Replace with new batteries

Frequently Asked Questions

How does Cold Sore Reliever work?

It uses Red Light Therapy which is applied to the affected skin area to be treated to promote cell regeneration and reduce inflammation. This helps to speed the healing of cold sores.

What is Red Light Therapy?

Red light therapy is a type of Low Level Light Therapy (LLLT) which is the application of light of narrow spectral width in the red or near infrared (NIR) spectrum to promote healing and reduce inflammation.

Can this therapy work for me?

We are all made up of cells and when they are stressed a molecule called Mitochondrial Nitric Oxide (NOMT) is produced which indirectly reduces the ability of the cells to fight infection and repair. This can result in skin damage in the shape of a cold sore.

The primary effect of Red Light Therapy is to displace the NOMT and this has been shown many times to improve healing in a wide range of medical conditions including cold sores.

Frequently Asked Questions

What kind of improvement can I expect?

A reduction in inflammation and a reduction in healing time.

How long will it take to heal my cold sores?

It will be different for each person, but on average, the time to heal a cold sore is reduced by around half compared to leaving to heal without treatment.

Are there any age restrictions?

The ColdSore Clear Advance is suitable for all ages (excluding children under 3 years of age) but we would recommend that children under 12 years of age are supervised.

Is the Cold Sore Reliever safe to use?

Yes – there is no evidence of any negative side-effects.

Is there any heat produced?

Virtually none.

Does the treatment hurt?

No it is totally pain free.

Frequently Asked Questions

How often should I use the Cold Sore Reliever?

One minute, 3 times a day, until cold sores has healed.

Are there any risks from over-use?

No – there is no evidence of any side effects from over-use. However, you must not exceed 1 treatment cycle in the same area in any 1 hour period as this can reduce healing time.

Can I damage my eyes from looking into the lights?

The lights are LEDs, not lasers, so they are safe, however it is advisable to avoid looking into any bright light.

How much does each treatment cost?

The total running cost is about 2 to 3 pence per treatment. This is based on the useable life of the LEDs and batteries.

Can Cold Sore Reliever be used in conjunction with other traditional cold sore treatments?

Yes - If you are using a cream please use the Cold Sore Reliever first as it may inhibit penetration of light from LEDs.

Maintenance and Cautions

- 1) Batteries should be removed when the device is not used for long periods of time.
- 2) This product is not waterproof. Do not clean with any liquid cleaner. To clean the unit, use a soft dry cloth or alcohol wipe to clean the surface. Do not allow any liquid to enter the main unit.
- 3) Do not drop this device or subject it to strong impact.
- 4) Do not use abrasive cleaners.
- 5) To prevent cross contamination, do not share the device with other people.

Warranty

This product is guaranteed for a period of one year from the date of purchase against mechanical and electrical manufacturing defects. There are no user serviceable parts inside the Kinetik Cold Sore Reliever. Any attempted repairs by unauthorised persons invalidates the warranty. This does not affect your statutory rights.

Explanation of symbols on unit



This symbol indicates that this product is a Type B device.



Symbol for "Environment Protection" – Waste electrical products should not be disposed of with household waste. Please recycle where facilities exist. Check with your local Authority or retailer for recycling advice.



Symbol for "Manufacturer".



This product complies with MDD93/42/EEC requirements.



Symbol for "European Representative".



EC REP Kinetik Medical Devices Ltd. Harvard House, The Waterfront, Elstree Road, Elstree, Herts WD6 3BS, UK

Made in PRC



