



Shenzhen Green Leaf Technology Co.,Ltd Pmax User Manual

Company Profile.....1

Standard Package And Specification......3

How To Operate Pmax ......5-8

**Pmax** User Manual



#### **COMPANY PROFILE**

ShenZhen Green Leaf Technology Co., Ltd. is an integration enterprise which specializes in R&D, pr after-sales sercice of electronic cigarette. We have been on electronic cigarette field for 6 years. Befor products, we were the main supplier of several famous Chinese e cigarette companies. We have releast Pioneer4you, and more brands will come out to the market in future.

With over 500 employees, including 10 QC Engineers and 50 engineers in R&D department, Green Leaf Technology Co., Ltd designs and produces the most suitable and innovative products for our customers. Equipped with over 2000m<sup>2</sup> GMP factory workshop, which is controlled by ISO 9000 system, the superior quality of our products is fully guaranteed. Green Leaf Technology Co., Ltd. sincerely hopes to build long-term business relationship with distributors worldwide. OEM/ODM is welcome.

As the witness of e cigarette development, we will keep running in the forefront on the market. Pioneer4you---to make your E-Vaping life health, enjoyment, ease!

# Warranty......9



#### Specification:

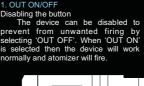
| Length*Diameter     | Weight                      | Thread                      |
|---------------------|-----------------------------|-----------------------------|
| 106(131)*23mm       | 163g                        | 510<br>&<br>ego thread      |
| Material            | Variable<br>Voltage<br>(VV) | Variable<br>Wattage<br>(VW) |
| stainless steel 304 | 3.06.0V                     | 3.015.0W                    |




- Resistance check
  - Battery level •
- RMS&MEAN voltage •
- Smoking time check Current display •
- Output voltage display
  - Setting memory •
  - Charge the phone •

#### Operation of Pmax

- -Press 5 times continuously to turn on the mod. -Press 3 times to browse the menu when the screen has shut down.
- -Choose the menu and wait 2 seconds to enter it; then set the item and wait for 2
- seconds to save your setting.
- -If there is no operation in 2 seconds, the mod will exit the menu automatically.

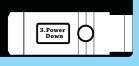


1.OUT ON/OFF





3. Reduce Voltage/Wattage To reduce the Voltage from 6.0V to 3.0V in 0.1 Volt decrements, or power from 15.0W to 3.0W in 0.5 Watt decrements. \*Select Voltage or Wattage setting

MENU




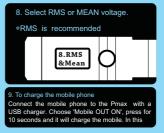
5.














## NOTES

- 1. Clean the thread after using in case of rusting and corrosion.
- 2. Do not reverse the battery in the tube.
- 3. Turn off Pmax when not using.
- 4. Do not use the protected batteries.
- 5. Had better not put Pmax in your pocket. A hanger is recommended.





Error-code: Short=short circuit of the atomizer Low-V= under voltage HHH= over voltage

#### Warranty

Please consult with Green Leaf official distributors retailers or retailers for their warranty and return policy. Green Leaf's warranty does not apply to products purchased through third party vendors.









#### **COMPANY PROFILE**

ShenZhen Green Leaf Technology Co., Ltd. is an integration enterprise which specializes in R&D, production, sale and after-sales sercice of electronic cigarette. We have been on electronic cigarette field for 6 years. Before selling our own products, we were the main supplier of several famous Chinese e cigarette companies. We have released our first brand-Pioneer4you, and more brands will come out to the market in future.

With over 500 employees, including 10 QC Engineers and 50 engineers in R&D department, Green Leaf Technology Co., Ltd designs and produces the most suitable and innovative products for our customers. Equipped with over 2000m² GMP factory workshop, which is controlled by ISO 9000 system, the superior quality of our products is fully guaranteed.

Green Leaf Technology Co., Ltd. sincerely hopes to build long-term business relationship with distributors worldwide.

As the witness of e cigarette development, we will keep running in the forefront on the market. Pioneer4you----to make your E-Vaping life health, enjoyment, ease!

### Shenzhen Green Leaf Technology Co.,Ltd Pioneer-GS User Manual Company Profile.....1 Standard Package And Specification......3 How To Operate Pioneer-gs.....5-8 Warranty......9

# Standard Package:

Specification:

| Diameter*              | Weight  | Input      | Output   |
|------------------------|---------|------------|----------|
| Length                 |         | Voltage    | Voltage  |
| 25<br>x<br>107mm-132mm | 115g    | 3.2~8.4V   | 3~6V     |
|                        |         |            |          |
| Output                 | Maximum | Load       | Material |
| Wattage                | Current | Resistance |          |

#### Main Features



- Gravity Sensing System
  - Vibration Function •
- Output Short Circuit Protection
  - Low Voltage Protection •
- Reverse Battery Protection Circuit •
- Atomizer Resistance/Voltage or Wattage / Automatic or Manual Operation/Smoking Time/Battery Level / Current Puffs display

#### How to operate Pioneer-GS



# **Turn On**

#### **Enter setting menu**

#### Exit setting menu

Under the standby mode, press the power button 5 times continuously with vibrating to enter the setting menu. A. Lean the body to left in the EXIT menu
B. Leaving the device in any menu mode without any operation over 20 seconds, the Pioneer-GS will exit the setting menu automatically. Menu

5



·F". (1) Choose "Mobile ON" (2) Exit menu (3) Screw the

rging. S also can charge other electronic products

such as mp3, ipad, etc. Press the button 5 times continuously to return to

Notice:

\*Do not smoke when it is charging.

\*It can be as a mobile power when it works with one 18650 battery; while it can not be as the mobile power when it works with two 18350 batteries.





\*User makes Pioneer-GS lean to one side for long time, the adjustment will speed up. Meanwhile, you can feel vibration of the body when you adjust each function.

#### Warranty

Please consult with Green Leaf official distributors or retailers for their warranty and return policy. Green Leaf's warranty does not apply to products purchased through third party vendors.



#### Tips

ease read the manual completely before use:

- 1. The product is not suitable for children, woman who is pregnant or breast feeding, or person at risk
- of heart disease, hypertension and diabetes, or taking medicine for depression and asthma. 2. This unit may include small parts. Please keep out of reach of children and pets.
- 3. Charge batteries when the power level is below 10 percent.
- 4. Please do not place it excessively hot or cold environments.
- 5. Please don't insert the battery backwards; no vapor will be produced when this happens.
- 6. Please do not drop, throw, or abuse your Pioneer-GS. 7. This product is sold purely for recreational purpose---it is not a smoking cessation product and has