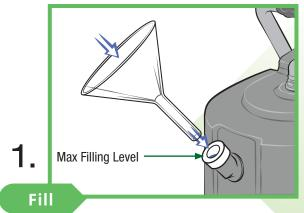
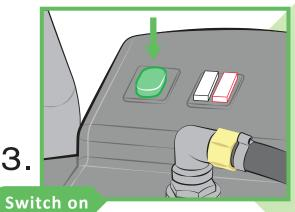
HAYGAIN[®] HG1000 hay steamer



Use funnel and watering can provided to fill Steam Generator until water is visible in Filler Spout.



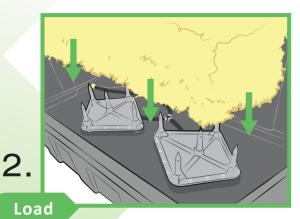
Push down green On/Off Button located on top of Steam Generator.



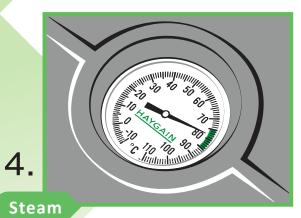
Switch 'off' by pressing green On/Off Button. Undo Catches and open Hay Chest Lid. **Caution steam is hot**. Remove hay and feed immediately or within 24 hours.

Before using your HAYGAIN[®] Hay Steamer, please thoroughly read and follow the Operating and Safety Instructions.

Quick reference: Operating instructions



Place bale or loose hay over Steam Manifolds and **push down firmly** so Manifold Spikes pierce hay to their full length. Lower Lid and fasten Catches.



Allow hay to steam for **at least 50 minutes** and Lid Thermometer reads in green band **above 80° centigrade** for at least 5 minutes.

Consecutive steam cycles should be for at least 35 minutes.

Refer to the HG1000 User Manual for more detailed instructions or call our helpline:

Customer Helpline 0333 200 5233

www.haygain.com www.prop<u>ressequine.com</u>

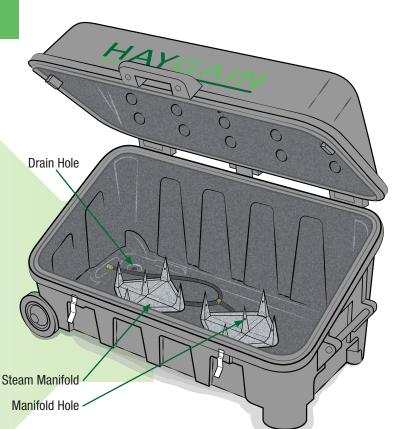


HAYGAIN® **HG1000 hay steamer**

Quick reference: Maintenance

Hay Chest

- > Remove any loose hay and clear Drain Hole in base of Hay Chest after use.
- > Wash out once a week ensuring space under Steam Manifolds is cleaned.
- Keep Manifold Holes clear of obstructions.
- Keep area under and around HAYGAIN® swept and disinfected regularly.



PB Steam Generator

- Empty residual water out of Filler Spout after use.
- Rinse out with fresh water every few days and check for limescale.
- Descale at least every 6 weeks (refer to User Manual). Flush out with clean water after descaling. Do not use caustic cleaners; we recommend you use Propress Equine Descaler which can be purchased online or from our Customer Helpline.
- Keep Steam Generator clean by regularly wiping Outer Case with damp cloth.

Filler Spout 4

Refer to the HG1000 User Manual for more detailed instructions or call our helpline:

> **Customer Helpline** 0333 200 5233

Before using your HAYGAIN[®] Hay Steamer, please thoroughly read and follow the Operating and Safety Instructions.

www.haygain.com



E&OE © Copyright Propress Equine Ltd. www.propressequine.com

Outer Case