User Manual to filling in and completing the Euromed Youth IV Programme "Application Form"

Table of Contents

I.	Filling your Application Form	2
II.	Checking the Application Form	14
III.	Saving the Application Form	14
IV.	Finalising and Printing the Application Form	14

This User Manual is created by the RCBS team in order to support the Applicants in preparing the Application Form.

It is essential to download the published Call for Proposals Guidelines for the grant application and this User Manual before preparing the proposal; the Guidelines allow the Applicant to know and study the rules for the specific Call for Proposals and the different Actions; while this User Manual is assisting during the Application drafting and writing.

You may view and download your country specific published Call for Proposals Guidelines and all related documents including the Application Form by visiting the following links:

Algeria:*	http://www.algerie.euromedyouth.net/
Egypt:	http://www.egypt.euromedyouth.net/
Israel:	http://www.israel.euromedyouth.net/
Jordan:	http://www.jordan.euromedyouth.net/
Lebanon:*	http://www.lebanon.euromedyouth.net/
Morocco:*	http://www.maroc.euromedyouth.net/
Palestine:	http://www.palestine.euromedyouth.net/
Tunisia:	http://www.tunisie.euromedyouth.net/
1.5	

^{*}Dates not yet indicated for launching of Call for Proposals

The Excel format Application aims at helping you in minimising any potential administrative mistakes while completing your Application however not precluding for any omissions or incorrect data you may undertake in completing all the requirements and required fields.



I. Filling your Application Form

The Application Form (which is in an excel file format) consists of several sheets to be completed, which are:

General Info

- 1. The Action
 - 1.1. Summary of the Action
 - 1.2. Budget for the Action
 - 1.3. Expected Sources of Funding
 - 1.4. Applicants and Partner(s) Experience of Similar Action
- 2. The Applicant
 - 2.1. Identity
 - 2.2. Profile
 - 2.3. List of Management Board/Committee of your Organisation
- 3. Partners of the Applicant Participating in the Action
 - 3.1. Description of the Partners
 - 3.2. Partnership Statement
- 4. Associates of the Applicant participating in the action
- 5. Checklist for the Full Application Form
- 6. Declaration by the Applicant

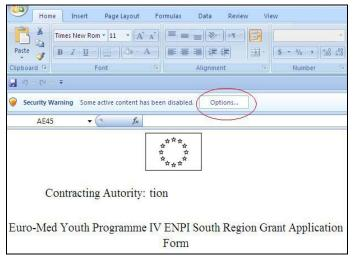
Pay attention as the different Actions (1 or 2 or 3) include different budget forms



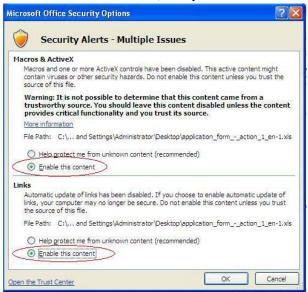
Regional Capacity Building and Support Unit Unité Régionale de Renforcement des Capacités

For activating the Application Form, the Applicant is required to do the following:

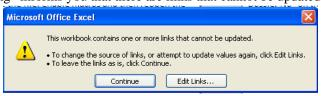
1. When opening the application, the Applicant will view "Security Warning" on top of the sheet.



- 2. Press "Options" button
- 3. A box of "Security Alert Multiple Issue" appears; the content is divided into two sections, the purpose is to activate "Macros & ActiveX" and "Links"
- 4. Choose "Enable this content" for both sections, then press "Ok".



5. A box of "Warning" informs you that there are links that cannot be updated

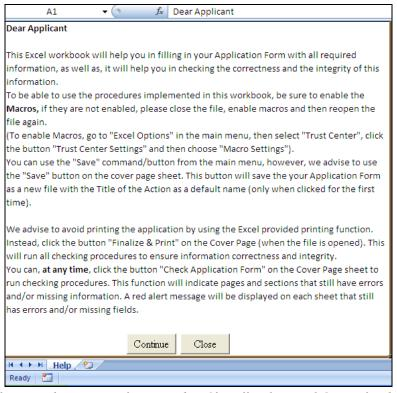


- 6. Choose "Continue"
- 7. The Applicant will be moved to the help page. The help page instructs the Applicant to enable the "macros" if they are still not enabled. **Follow the instruction**



Regional Capacity Building and Support Unit Unité Régionale de Renforcement des Capacités





In the same help page, there is an information box [for official use only]. It is for the use of the Administrator/Evaluator of the Euromed Youth Unit (EMYU) Only.

The above procedure will activate "All" icons in the Application Form, which enable you to proceed for the different functions (e.g. Add new partner [in the cover page]).

In every sheet, you will find instructions on how to fill in the required information appear on the right side of the sheet.



General Information "Cover":

This sheet requires the Applicant to fill in the general information by completing all the required cells; e.g.

- Applicant
- Partners
- Estimated total eligible budget of the action
- Contact details
- etc.....

The indicated cells in the Cover sheet are inter-linked to the other sheets in the Application Form therefore as you proceed to the other sheets you will find the related cells already completed. Any changes on the sheet "Cover" will be automatically updated on the other worksheets.

1. The Action

1.1 Summary of the Action

When completing the cover sheet you will notice that the following information is already in place:

- Title of the Action
- Location(s) of the Action
- Total Duration of the Action (months)
- Amount (EUR) of requested contribution to the Contracting Authority

In Main Activities option the Applicant has a maximum of five main activities to insert.

1.1.1 Relevance of the Action

The Applicant is required to describe the relevance of the proposed action and its effectiveness to the objectives and specific priorities of the call for proposals in relation to action (max 1 page).

Note: Maximum of one page is allowed, Text beyond the maximum allowed will be omitted in printing. To start a new paragraph press ALT + ENTER. <u>In this section only basic text formatting options are applicable (font, size, colour, bold text...)</u>

1.1.2 Design of the Action

The Applicant is required to describe the methods of implementation and the procedure for following up the internal/external monitoring and evaluation. All related issues concerning the role of participants, the organisational structure, the planned activities and the means proposed for the implementation of the action (max 4 pages).

Note: A maximum of four pages is allowed. Text beyond the maximum allowed will be omitted in printing, to create a new page click on the button "Add Page" below.

To start a new paragraph press ALT + ENTER. <u>In this section only basic text formatting options are applicable (font, size, colour, bold text...)</u>

Action Plan

The Applicant is required to list:

- 1. All planned activities
- 2. When is the activity taking place
- **3.** The implementation body (Applicant; Partner(s) if applicable, Associate(s) if applicable.



This Action Plan covers the duration of the proposed project (foreseen activities) starting from date of award of the contract implementation of the activities and up to the final activity of the proposed project as applies to each specific Action (Action 1, Action 2, Action 3).

Note: The period of Action plan lasts for 6 months for Action 1 & 3 proposals while for Action 2 it's for 12 months which is a controlled feature through the Application and as specified in the Guidelines for each Action.

To organise your action plan tasks in multiple levels, you can use the "Indent" & "Outdent" buttons that affect only the last entered activity. In case of errors in indenting/outdenting tasks, you can delete the tasks from the end and re-build the action plan, where the data entered before deletion will reappear allowing you to modify the indentation level.

1.1.3 Effectiveness

The Applicant is required to describe (max 1 page):

- 1. How effective is the distribution of activities among the partners
- 2. The feasibility of the proposed actions
- 3. The foreseen impact of the implementation of the proposed action
- 4. Which are the possible multiplier effect
- 5. Which visibility measures will be adopted
- 6. How can the proposed actions be sustainable

Note: Maximum of one page is allowed, Text beyond the maximum allowed will be omitted in printing. To start a new paragraph press ALT + ENTER. In this section only basic text formatting options are applicable (font, size, colour, bold text...)

1.2 **Budget for the Action**

Future Annex III of the Contract

The budget (Action, 1, 2 & 3) of the Action is divided into four main sections:

- 1. Action Costs
- 2. Subtotal Action costs
- 3. Subtotal Other costs
- 4a. Total direct eligible costs of the Action (excluding taxes)
- 4b. Total eligible costs of the Action

The budget must be prepared utilising the **flat rates** and **lump sums** as indicated in the **Guidelines** (**Article 2.1.4**) and *must cover all total accepted costs of the proposed Action, not just the Contracting Authority contribution.* Please consider that, in order to maintain implementation flexibility that for lump sums, the number of units is fixed to 1 and cannot be changed by the user. You must introduce the total overall calculated costs (details may/should be provided in the narrative part of the application form).



EUROMED YOUTH IV Programme Regional Capacity Building and Support Unit Unité Régionale de Renforcement des Capacités

For the eligibility of costs please refer to the table below:

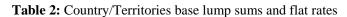
Type of eligible expenses and financial rules per action

Table 1: (For Country/Territories-base lump sum or flat rate, please refer to the 2nd table)

Table 1: (For Country/Territories-base lump sum or flat rate, please refer to the 2nd table)						
	A.1 Youth exchange	A.2 EVS	A.3 Training and Networking			
Travel costs (for activity and planning visit)	Eligible costs: Flights (economy class), trains (2 nd class), bus, local transfer from/to airport; visa and vaccination costs	Eligible costs : Flights (economy class), trains (2 nd class), bus, local transfer from/to airport; visa and vaccination costs	Eligible costs: Flights (economy class), trains (2 nd class), bus, local transfer from/to airport; visa and vaccination costs			
Planning Visit	+ Lump sum : Country/Territories-base A x night x person	+ Lump sum : Country/Territories-base A x night x person	+ Lump sum : Country/Territories-base A x night x person			
Training Visit	Eligible costs: Lodging, meals	Eligible costs: Lodging, meals	Eligible costs: Lodging, meals			
	Flat rate: €480 x partner NGO	Flat rate: €480 x sending NGO				
Preparation costs	Eligible costs: Any cost in the sending Country/Territories, relating to activities of preparation for the group to the exchange	Eligible costs: Any cost in the sending Country/Territories, relating to activities of preparation for the volunteer to the Voluntary Service				
	Flat rate: €360 (Applicant) +Flat rate: €200 x partner NGO +Lump sum: Country/Territories base A x night x person	Lump sum : € 360 x volunteer x month	Flat rate: €960 +Lump sum: Country/Territories-base C x participant +Lump sum: Country/Territories-base B x training day			
Activity per se costs	Eligible costs: Lodging, meals, working-room rental, educational material, local activities (visits,), local transportation	Eligible costs: local activities (visits,), local transportation, language course	Eligible costs: Lodging, meals, working-room rental, educational material, local activities (visits,), local transportation, trainer fees			
Specific costs for participants with special needs	Eligible costs: To be clearly defined and justified	Eligible costs: To be clearly defined and justified	Eligible costs: To be clearly defined and justified			
	Maximum €2 500	Maximum €2 500	Maximum €2 500			
Costs for additional dissemination and exploitation of results	Eligible costs: Any costs related to the follow- up, promotion and communication upon the project, after the activity but before the end of contract (website, magazine, press conference, exhibition, specific guidance of young participants,)	Eligible costs: Any costs related to the follow-up, promotion and communication upon the project, after the activity but before the end of contract (website, magazine, press conference, exhibition, specific guidance of young participants,)	Eligible costs: Any costs related to the follow- up, promotion and communication upon the project, after the activity but before the end of contract (website, magazine, press conference, exhibition, specific guidance of young participants,)			
Monthly Volunteer's allowance		*Lump sum Country/Territories - base D x month x volunteer Eligible costs: Pocket money for daily expenses of the volunteer, excluding meals and accommodation				



Regional Capacity Building and Support Unit Unité Régionale de Renforcement des Capacités



Countries	A (Food and lodging)	B (Trainers or facilitator fees)	C (Training materials or stationary)	D (Volunteers allowance)
Jordan	70	100	10	60
Palestine	80	120	20	60
Lebanon	110	120	15	70
Egypt	60	80	10	65
Morocco	80	120	20	60
Tunisia	65	100	40	60
Israel	110	180	25	70
Algeria	75	100	10	85

The number of units and units' rate must be specified for each component depending on the indication provided.

Action (1)

- a) **Traveling costs:** Flights (economy class), trains (2nd class), bus, local transfer from/to airport; visa and vaccination costs (under this budget line it is not allowed to create sub-lines, Applicants are advised to calculate an average for all travels taking into consideration numbers of different destinations and the related costs)
- b) Planning Visit: eligible costs are lodging and meals
- c) **Preparation costs:** Any cost in the sending Country/Territories, relating to activities of preparation for the group to the exchange
- d) **Activity per se costs:** Lodging, meals, working-room rental, educational material, local activities (visits,...), local transportation
- e) Costs of dissemination & exploitation of results: Any costs related to the follow-up, promotion and communication upon the project, after the activity but before the end of contract (website, magazine, press conference, exhibition, specific guidance of young participants...etc)
- f) Administrative costs: maximum 5% of the total direct eligible costs of the action
- g) **Taxes:** Including VAT. Only to be filled in where the Beneficiary (or where applicable, its partners) can show it cannot reclaim them

Action (2)

- h) **Traveling costs:** Flights (economy class), trains (2nd class), bus, local transfer from/to airport; visa and vaccination costs (under this budget line it is not allowed to create sub-lines, Applicants are advised to calculate an average for all travels taking into consideration numbers of different destinations and the related costs)
- a) **Planning Visit:** eligible costs are lodging and meals
- b) **Preparation costs:** Any cost in the sending Country/Territories, relating to activities of preparation for the group to the exchange
- c) Activity per se costs: Lodging, meals, working-room rental, educational material, local activities (visits,...), local transportation
- d) Costs of dissemination & exploitation of results: Any costs related to the follow-up, promotion and communication upon the project, after the activity but before the end of



Regional Capacity Building and Support Unit Unité Régionale de Renforcement des Capacités

- contract (website, magazine, press conference, exhibition, specific guidance of young participants...etc)
- e) **Monthly Volunteer's Allowance:** Pocket money for daily expenses of the volunteer, excluding means and accommodation
- f) Administrative costs: maximum 5% of the total direct eligible costs of the action
- g) **Taxes:** Including VAT. Only to be filled in where the Beneficiary (or where applicable, its partners) can show it cannot reclaim them

Action (3)

- i) **Traveling costs:** Flights (economy class), trains (2nd class), bus, local transfer from/to airport; visa and vaccination costs (under this budget line it is not allowed to create sub-lines, Applicants are advised to calculate an average for all travels taking into consideration numbers of different destinations and the related costs)
- a) **Planning Visit:** eligible costs are lodging and meals
- b) **Activity per se costs:** Lodging, meals, working-room rental, educational material, local activities (visits,...), local transportation
- c) Costs of dissemination & exploitation of results: Any costs related to the follow-up, promotion and communication upon the project, after the activity but before the end of contract (website, magazine, press conference, exhibition, specific guidance of young participants...etc)
- d) Administrative costs: maximum 5% of the total direct eligible costs of the action
- e) **Taxes:** Including VAT. Only to be filled in where the Beneficiary (or where applicable, its partners) can show it cannot reclaim them

Regional Capacity Building and Support Unit Unité Régionale de Renforcement des Capacités

Example for budget under Action 1:

Annex III. Budget for the Action (1)

	Costs	Unit	# of units	Unit rate (in EUR)	Costs (in EUR)
	Action Costs				
1.	Travel costs (for activity and planning visit)	flights	15	500	7500
2.	Planning Visit (lodging, meals)	lump sum	1	140	140
3.	Preparation costs	Flat Rate	1	480	480
4.	Activity per se costs	lump sum	1	3710	3710
5.	Specific costs for participants with special needs				0
6.	Costs for additional dissemination and exploitation of results ⁶		1	500	500
	Subtotal Action costs				12330
7.	Other Costs				0
7.1	Internet		3	15	45
	Subtotal Other costs				45
	Total direct eligible costs for the action (excluding taxes)				12375
8.	Administrative costs (maximum 5% of total direct eligible				40-
	costs of the action) (excluding taxes)*				600
9.	Taxes				0
10.	Total eligible costs of the Action**				12975

^{*} There is an internal system checking this value to not exceed the 5%.

Budget is calculated as follow:

Calculations are based on the following factors: 15 participants, 1 NGO partners; and duration of the youth exchange programme are 4 days. Action is implemented in the host country Jordan in Aqaba city

Travel Costs	number of units x unit rate (euro)	[15 x 500]	
Planning Visit	(lump sum) Country/Territories-base A x night x	[70 x2 x 1]	
_	person		
Preparation costs	(flat rate) 480 Euro x partner NGO	[480 x 1]	
Activity per se costs	(lump sum) flat rate (360) + (200 euro x partner	[360 + (200	
	NGO)+ Lump sum: country/territories base A x	$x1) + (70 \times 3 \times 1)$	
	night x person	15)]	
Costs for additional	Expenses should be justified in the proposal.	500 Euros	
dissemination and	Maximum 2500 Euros		
exploitation of results			
Other costs	(e.g. internet) number of units x unit rate	[3 x 15]	
Administrative costs	max 5 % of the estimated total eligible direct costs of the action		

^{**} This sum is checked against the budget entered in the cover sheet



Regional Capacity Building and Support Unit Unité Régionale de Renforcement des Capacités

Example for budget under Action 3:

Annex III. Budget for the Action (3)

	Costs	Unit	# of units	Unit rate (in EUR)	Costs (in
					EUR)
	Action Costs				
1.	Travel costs (for activity and planning visit)	flights	40	510	20400
2.	Planning Visit (lodging, meals)	lump sum	1	1300	1300
3.	Activity per se costs	lump sum	1	3260	3260
4.	Specific costs for participants with special needs				0
5.	Costs for additional dissemination and exploitation of results		1	2500	2500
	Subtotal Action costs				27460
6.	Other Costs + x				0
	Subtotal Other costs				0
	Total direct eligible costs for the action (excluding taxes)				27460
7.	Administrative costs (maximum 5% of total direct eligible costs of the action) (excluding taxes)*				1000
8.	Taxes				
9.	Total eligible costs of the Action**				28460

^{*} There is an internal system checking this value to not exceed the 5%.

Budget is calculated as follow:

Calculations are based on the following factors: 40 participants, 4 NGO partners; and duration of the training is 7 days. Action is implemented in the host country Tunisia in Tunis City

Travel Costs	number of units x unit rate (euro)	[15 x755 + 10 x450 + 10 x275 + 5 x365]/40		
Planning Visit	(lump sum) Country/Territories-base A	[65 x5 x 4]		
	x night x person			
Activity per se costs	flat rate (960) + Lump sum:	$[960 + (40 \times 40) + (100$		
	country/territories base C x participant +	x 7)]		
	Lump sum: country/territories base B x training day)			
Costs for additional	Expenses should be justified in the	2500 Euros		
dissemination and	proposal. Maximum 2500 Euros			
exploitation of results				
Administrative costs	max 5 % of the estimated total eligible direct costs of the action			

^{**} This sum is checked against the budget entered in the cover sheet



1.3 Expected source of funding

The Applicant is expected to fill in the coloured cells:

- 1. Applicants' financial contribution
- 2. EU contribution sought in this application
- 3. Contribution (s) from other European Union Institutions or EU Member States
- 4. Contribution from other organisations
- 5. Direct revenue from the Action
- 6. OVERALL TOTAL

1.4 Applicants and Partner (s) Experience of Similar Action

The Applicant is required to list not more than 10 references. The Applicant shall provide a detailed description of actions managed by the Organisation and the Partner (s) over the past three years.

2. The Applicant

2.1 **Identity**

The Applicant is required to fill in all related information about the NGO (e.g. Registration number, official address, email address, website...etc)

2.2 **Profile**

Resources

Financial Data and resources

List of Management Board/Committee of the Organisation

3. Partners of the Applicant participating in the Action

3.1 **Description of the Partners**

A table per each partner defined in the cover sheet is automatically added to this sheet.

Note: The Application Form must be accompanied by a signed and dated partnership statement from each partner, in accordance with the model provided.

3.2 Partnership Statement

A statement is created for each partner defined in the cover sheet. If the Applicant cannot see a statement per partner, the Applicant must click the button "Create/Update Statements"

4. Associates of the Applicant participating in the Action

The Applicant is required to complete the needed information for each associated organisation within the meaning of **section 2.1.2 of the Guidelines** for Applicants. The Applicant should make as many copies of this table as necessary to create entries for more associates.

EUROMED YOUTH IV Programme Regional Capacity Building and Support Unit Unité Régionale de Renforcement des Capacités

5. Checklist for the full Application Form

BEFORE SENDING YOUR PROPOSAL, PLEASE CHECK THAT EACH OF THE FOLLOWING COMPONENTS IS COMPLETE AND RESPECTS THE FOLLOWING CRITERIA:		
Title of the Proposal:	Yes*	No*
1. The correct grant Application Form, published for this call for proposals, has been used		
2. The Declarations by the Applicant have been filled in and have been signed.		
3. The proposal is typed and is in English		
4. The original and two copies are included		
5. An electronic version of the proposal (CD-ROM) is enclosed		
6. Each partner has completed and signed a partnership statement and the statements are included		
7. The budget is presented in the format requested, is expressed in euro and is enclosed		
8. The duration of the action is maximum 6 months		
9. The requested contribution is between 5000 EURO and 25000 EURO		
10. The requested contribution is between 50% and 80% of the estimated total eligible costs		

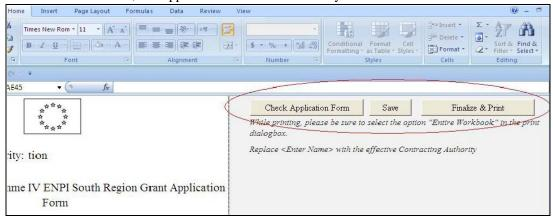
^{*} The applicant is not allowed to check both cells (Yes & No). If such an error occurs, it will be indicated when checking the application form through the button on the cover sheet.

6. Declaration by the Applicant

The Application Form must be accompanied by a signed and dated Declaration in accordance with the model provided for the Applicant and each Partner.

II. Checking the Application Form

On the first sheet of the Application Form namely, the cover sheet, the Applicant can find a button called "Checking the Application Form". Pressing this option allows the Applicant to be assisted in identify any required missing information that was necessary for a complete Application Form. The Applicant shall see a small "Warning Box" which indicates the place of the missing or wrong information. Press "OK", the Applicant will be moved directly to the identified sheet.



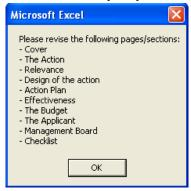
III. Saving the Application Form

For allowing the Applicant to save the Application Form, the Applicant should use the "Save" button in the "cover" sheet rather than the standard "Save" icon for the Excel sheet. This will save the application as an excel file titled by the "title of the action" by default.

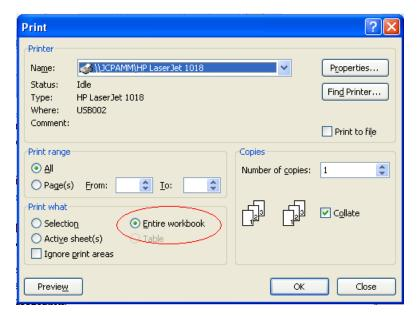
IV. Finalising and Printing the Application Form

Post checking the Application Form and when the Applicant is ready to print the Application Form, choose the button "Finalise & Print" found on the "cover" sheet. When choosing this button and IF there are remaining missing or wrong information, the same style alert box appears asking the application to revise the sheets.

The window below will appear to guide you to the worksheets with missing required information (Cells left blank where it is mandatory they are completed).



IF the application is completed correctly then the Applicant should make sure to choose from the printing option [print what] **"Entire Workbook"** prior to approving the printing process.



Note: Printing steps can be found in the help page option of the Application Form.

RCBS also invite you to visit the FAQ page by following the link http://www.euromedyouth.net/ which may provide some useful information while completing your Application.