

#### Specifications

Model				HC8000D-BL				
Projection syst	em			DLP™ system				
Panel size				0.65 DMD, Aspect ratio 16:9				
Panel specs	Number of pixels			1920x1080				
	Drive system			DMD reflection system				
	Array			Stripe pattern				
Optical specs	Zoom / focus operation*1			1.5x manual zoom / manual operation				
	Lens	f (mm)*1		20.6-30.1				
	Light source lamp			240W (at standard mode), 190W (at low mode)				
	Optical system			Time-division color separation / composition system				
Color wheel	opada ojotom			6 segment (RGB RGB), 4x / 6x*2				
Projection screen size				50"-300"				
Images	Briahtness*1			1300im (Max)				
	Contrast ratio*1			330,000:1 (when the Iris is closed)				
	Resolution PC input			VGA 640x480 - UXGA1600x1200.1920x1080				
	1 looolation		Horizontal (kHz)	15-85				
	Scan frequency Vertical (Hz)			24-85				
Input signal system	Video			Video input: 480i/p, 576i/p, 1080i 60/50, 1080p 60/50/24, 720p 60/50				
	PC			PC/AT compatibles, Mac, PC98				
Input	-	Analog RGB Mini D-sub 15pin		1 terminal				
		Digital RGB		2 terminals (3D/Deep Color compatible)				
	intage	-	s RCA terminal	1 terminal (component can be also input to Mini D-Sub 15 pin)				
	Serial Serial terminal			1 terminal (Mini D-sub 9pin )				
Functions	Picture mode			4 patterns + 3 AV memories				
	Digital keystone (Vertical)			±15 steps*3				
	Power source voltage			AC100-240V 50/60Hz				
	Power consumption			380W (at waiting 0.5 W)				
	Weight			12.6lbs				
	Main unit dimensions (WxDxH)			15.6"x12.9"x5.6" (Not including protrusion)				
Other	Supplied accessories			Power source cord (1.8m), Remote control, AA batteries (x2), Emitter cable (3m), RGB signal cable, Lens cap, Lamp replacement attachment, Extra Replacement Lamp (VLT-HC7800LP)				
	Warranty			3-Years of Parts/Labor, 3-Years of Express Replacement Assistance (ERA), 1-year or 500 hours lamp warranty (whichever comes first)				

\*1: Varies depending on conditions. \*2: Can be set to dedicated 24P signal when displaying 2D images. \*3: Trapezoidal correction not possible when displaying 3D images. # All the brand names and product names are trademarks, registered trademarks or trade names of their respective holders. # Lamp life specification is an estimate based on verification under proper conditions and is not the duration of the warranty. Lamp will shut-off automatically when usage reaches the specified estimated maximum lamp hours. Service life may vary widely depending on usage and operating environment and conditions, as well as users' adherence to the maintenance and cleaning procedures provided in the user manual. #HDMI, the HDMI Logo, and High-Definition Multimedia Interface are trademarks or registered trademarks of HDMI Licensing LLC in the United States and other countries."

#### **3D Viewing Precautions**

eco Change

• Each person perceives 3D images differently. There may be times when viewing causes a person to feel uneasy.

If a person begins to feel tired or uncomfortable when viewing 3D images, they should stop watching immediately.

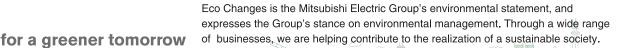
When watching 3D programs, be sure to take occasional breaks and do not watch continuously for long periods of time.

The viewing of 3D images is not recommended for children under the age of 5~6.

•The proper viewing form for 3D images is to wear 3D Glasses and have both eyes horizontal to the screen as much as possible.

• 3D Glasses are fragile and may break if the frames are twisted or if handled recklessly. Do not watch 3D programs if the 3D Glasses are defective or there is a problem with them.

When viewing 3D images, it is recommended to sit at a viewing distance equal to at least three times the effective screen size.



MITSUBISHI DIGITAL ELECTRONICS AMERICA, INC. Presentation Products Division Phone: 888.307.0349 www.mitsubishi-presentations.com



# MITSUBISHI ELECTRIC SALES CANADA, INC.

Display & Imaging Solutions Division Phone: 905.475.7728 www.mitsubishielectric.ca

New publication, effective November 2012. Specifications subject to change without notice.





Bringing New Dimensions of Beauty to 3D Imagery







# True Cinema Pleasure Delivered in the Privacy of Your Home



There is nothing more pleasing and relaxing than being in the comfort of your own home, sitting in your favorite seat and watching movies and other programs reproduced in cinema-level imagery. For people seeking such times of blissful enjoyment, Mitsubishi Electric introduces the new HC8000D-BL. Incorporating our latest original image-processing technologies, the high picture quality of images projected has never been more beautiful. Especially notable are advancements in resolving annoying 3D phenomena such as crosstalk, judder, flicker and loss of brightness, and achieving brighter, sharper, clearer 3D performance. If not satisfied simply by dynamics, now is your time and this is the projector!

# 











### Black Liquid-crystal 3D Glasses with High-speed Shutter Realizing

# **Overwhelming 3D Performance and Comfort**

A high-speed black liquid-crystal shutter is the latest innovation added to our 3D glasses. Through overlap of the TN liquid-crystal "normally black" and "normally white" modes, a high-speed response comparable to that of ferroelectric liquid-crystal and close to ten times faster than that of conventional liquid-crystal has been achieved. Contrast has also been dramatically improved, allowing viewers to sit back and enjoy amazing 3D-playback performance and stunning high-definition images. To top off the enhanced viewing experience, the weight of the glasses has been reduced for greater comfort.



The newly developed black liquid-crystal glasses with high-speed shutter are designed to fully concord with the high-speed response of the digital light processing (DLP™) element itself. In addition, Mitsubishi Electric's long-cultivated image technologies, such as the 3D-compatible frame rate convertor (FRC), have been brought together to realize an awe-inspiring level of 3D image beauty. The amazingly sharp (minimal crosstalk), bright (brightness maintained), clear (minimal judder) and smooth (minimal flicker) images allow unbridled enjoyment of 3D content.

## **Minimal Judder**

Combined with a 3D-compatible frame rate converter (FRC), high-definition images with nominal image lag are achieved.



Image with judder

### Common conversion format





Entire image is shifted

3D offoct is

Mitsubishi Brightness Maintained Minimal Electric flicker Fine 3D

> Minimal Judder

Minimal Crosstalk

# **Minimal Crosstalk**

Quick-response DLP<sup>™</sup> pixel elements prevent the mixing of left and right eye images, realizing sharp picture reproduction.



**Enjoy Favorite Movies** 

- Built-in high-precision

of the Past in 3D

conversion feature

Image with crosstalk

The Thrilling Experience Unique to

**Even Higher Level of Quality** 

the loss of luminance.

Large-screen 3D Images Taken to an

**Brightness Maintained** 

The high-speed opening/closing operation of

the shutters in the newly developed 3D glasses

results in remarkable brightness by suppressing



Image with reduced luminance (left half of screen)

Thanks to motion-vector analysis technology, the position of a person can be distinguished from the background and a moderate parallax added to produce the sensation of depth used in 3D images. Unlike simple 2D-to-3D conversion where the entire screen is shifted, 3D images with a natural sensation of depth are reproduced, making it possible to bring even classic films back to life in vivid 3D.

# **Minimal Flicker**

Flicker when the screen is white has been reduced through use of a 120Hz conversion process in addition to that of the conventional horizontal 96Hz display. (minimal judder and minimal flicker cannot be applied simultaneously).



Image showing "white flicker" effect

HC8000D-BL conversion format




ted and a moderate narallax is add



### The Latest Image Technologies Brought Together for Cinema-like Quality in 2D or 3D







### Possible to set high-speed (6x) drive


As well as the conventional drive speed, a high-speed (6x) drive can be set exclusively for the 24P signal in 2D. This feature minimizes the color breaking noise that is produced due to color-wheel-based color separation methods.



FRC installed – Reproduce content supplemented with optimal frame number

Applying motion-vector analysis technology, data from the previous and succeeding images are used to produce highly accurate image frames. The optimal number of frames is supplemented to match the contents and the final image is reproduced. As a result, motion blur in the vertical, horizontal and diagonal directions is suppressed.

#### True Video Mode





#### 3D FRC

Minimal Judder: Even for 24-frame 3D images, sharp clear images are reproduced.

### Screen Size and Projection Distances

S	creen siz	Distance from Screen			Movable V position from default position			
Diagonal size (inch)	Width (cm)	Height (cm)	Shortest (Wide) (m)	Longest (Tele) (m)	Hd (cm)	Down 0 Up (-Hd)(cm)(Hd)(+Hd)(cm)	Down 0 (cm)	Up (cm)
50	111	62	1.5	2.3	21	12 ← 21 → 29	-9 ← 0	→ 8
60	133	75	1.8	2.7	25	14 ← 25 → 34	-11 ← 0	→ 9
70	155	87	2.1	3.2	29	17 ← 29 → 40	-12 ← 0	→ 11
80	177	100	2.4	3.6	34	19 ← 34 → 46	-14 ← 0	→ 12
90	199	112	2.7	4.1	38	22 ← 38 → 52	-16 ← 0	→ 14
100	221	125	3.1	4.6	42	24 ← 42 → 57	-18 ← 0	<b>→</b> 16
110	244	137	3.4	5.0	46	26 ← 46 → 63	-20 ← 0	→ 17
120	266	149	3.7	5.5	50	29 ← 50 → 69	-21 ← 0	→ 19
150	332	187	4.6	6.9	63	36 ← 63 → 86	-27 ← 0	→ 23
200	443	249	6.2	9.2	84	48 ← 84 → 115	-36 ← 0	→ 31
250	553	311	7.7	-	105	60 ← 105 → 144	-45 ← 0	→ 39
300	664	374	9.3	-	126	72 ← 126 → 172	-54 ← 0	→ 47

#### Options \*3D Glasses (Optional parts) are necessary for viewing 3D pictures.



5

# High-performance extra-low-dispersion lens for full high-definition resolution (with V-lens shift)

Compared to commonly used glass lenses, the projector is equipped with a high-performance extra-low-dispersion (ED) lens system comprised of a total of 13 lenses in four groups. Chromatic aberration is minimized to the fullest and image resolution is improved throughout, including the periphery.



### High 1300lm (Max.) luminance with clear, high-definition images

In addition to Variable Iris, a high-power lamp is adopted, providing both enhanced image brightness and contrast. The high 1300-lumen (Max.) brightness ensures that, in both 2D and 3D, high-resolution images are clearer, sharper and more vivid than ever.

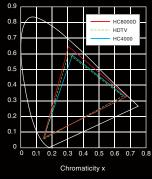
### 3D images reproduced in full high-definition with fine gradation

- Equipped with two full 10-bit panel drivers (DDP3021)
- PNX 5130 chip of FRC installed.

### High-quality coloration faithful to image source reproduced

The HC8000D incorporates the color reproduction performance of the HC9000D, vastly expanding the color range. Colors such as the greens of trees and cyan shades of oceans that were previously hard to produce are now included, enabling the reproduction of images with deeper, more vivid hues.

\* Images compared are for reference only



### Color management function for easy fine-tuning of colors

The projector is equipped with a new color management function for independent color R (red), G (green), B (blue), C (cyan), M (magenta) and Y (yellow)) adjustment of "Hue," "Saturation" and "Brightness." It is also possible to adjust a specific color; when a color is selected only the objects of that color are shown in color (others are in monotone), making it possible to tune colors to preference more easily.

