

DOOR PHONE

Model No. DP-20H/ 20HR



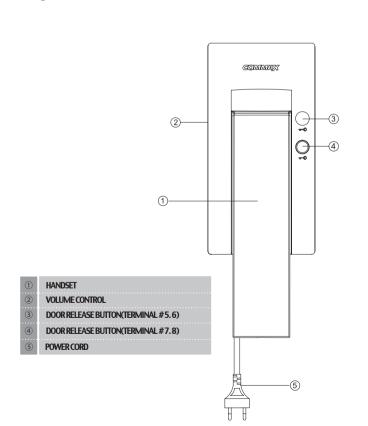


a513-11, Sangdaewon-dong, Jungwon-gu, Seongnam-si, Gyeonggi-do, Korea Int'l Business Dept. : Tel.; +82-31-7393-540~550 Fax.; +82-31-745-2133 Web site: www.commax.com

COMMAX **Blooming Life, HomeNetwork**

Printed In Korea/ 2007.11

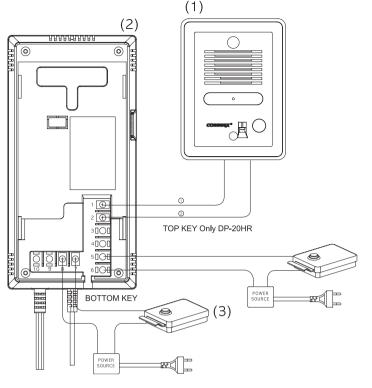
1.Parts mames





- Thank you for purchasing our COMMAX product.
- Please carefully read this User's Guide (in particular, precautions for safety)
- before using the product and follow the instructions to use your product exactly.
- The company is not responsible for any safety accidents caused in abnormal

2.Wiring



AC220V

• Non polarity wiring with Sub Unit(1) and Master Unit (2).

litis only available with wall mount-type, motifor diesk type.

>>> Where there is much humidity and big difference in temperat

Please dio motifistal the production the following place.

>>> Where there is much sunlight and rain.

>>> Where there is much vapor and gas.

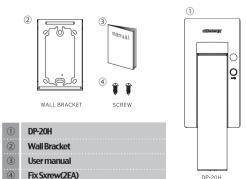
- · If additional Masters are necessary, take caution when performing polarity wiring to keep same polarity to each Master.
- · Door Release(3) should be provided with additional power source.

6. Specification

3.Installation

Specification model	DP- 20H/2≥0HR
Power Source	AC100/110/220/230/240V,50/60Hz
Consumption Power	4.5W(MAX)
Distance	100m([0.65mm), 150m([0.8mm)
Wiring	Call :2-wire, DoorRelease : 2-wire([]1.6mmCopperwire)
Dimension(mm)	94(W) 185(H) 53.8(D)mm
Weight(g)	600g

7. Package



Introduction

Your unit is designed so it can be flush mounted on the or used. When flush mounted on the wall, the stand

unit for an gular of unit view. The model number is located on the bottom and record the serial number in the space provided below(available). Refer to these numbers whenever you call upon your COMMAX dealer regarding this product.

Model No. Serial No.

To prevent fire or shock hazard, do not expose the unit to rain or moisture.

This symbol is intended to alert the use to the presence of uninsulated dangerous Voltage within the product's enclose that may be of sufficient magnitude to constitute a risk of electric shock to

This symbol is intended to alert the use to the presence of important operating and maintemance(servicing) instructions in the literature accompanying the appliance



Rosk of electric shock



CAUTION: To reduce the risk of electrix shick, do not remove cover(or back) no user-serviceable part sinside refer servicing to guaured service personnel

Important Safeguard

Damage Requiring Service: This equipment from the power source and source and refer servicing to qualified service personnel under the following conditions:

- when the power is damaged.
- (i) if liquid has been spiled or objects have hallen into the unit
- ⊙ if the equipment has been exposed to rain or water.

 ⊚ if the equipment has been dropped or otherwise damaged.
- © when the equipment exhibits a distinct change in performance- this indicates a need

Water and Moisture: Do not use this product near water, for example, near a bath tub, wash bowl, kitchen sink, or laundru tub, in a wet basement, or near a swimming pool, and the like.

Accessories: The product may fall, causing serious injury to a child or adult, and serious damage to the appliance. Any mounting of the manufacture's insturctions, and should use a mounting accessory recommended

Object and Liquid Entry: Never push objects of any kind into this product through openings as they may touch dangerous voltage points or short-out parts that could result in a fire or electric shock. Never spill liquid of any kind on the product.

Lightning: For added protection for this product before a lihgtning storm, or when it is left un attached and un used for long periods of time, unplug it from the wall outlt and disconnect the other system. This will prevent damage to the product due to lightning and power-line surges. If you live in an ared heavily prone to lightning stores, it is recommended that you invest in power-line, telephone-line, RFcable and actuator/polarization surge protectors to protect your appliance system from possiple damage

5. @ peration

4. Caution

[SUB WNIT]

1.Electric chime call.

2.Back call tone for visitor.

3. Hands free talk within 30cm.

[MASTER WNIT]

1.Lift up handset(1) and talk when a call' s coming. 2.Control a call sound with volume control(2).

3.Door release button(3,4) able to open the door.