Shifting Lever (Thumb shifter Plus)



User's manuals in other languages are available at : http://si.shimano.com

IMPORTANT NOTICE

- Contact the place of purchase or a bicycle dealer for information on installation and adjustment of the products which are not found in the user's manual. A dealer's manual for professional and experienced bicycle mechanics is available on our website (http://si.shimano.com).
- Do not disassemble or alter this product.

For safety, be sure to read this user's manual thoroughly before use, and follow them for correct use.

Important Safety Information


Guidelines that require replacement, contact the place of purchase or a bicycle dealer.



 After reading the user's manual carefully, keep it in a safe place for later reference.

Note

- Be sure to keep turning the crank during the lever operation.
- Read the user's manual of front derailleur and rear derailleur together.
- Products are not guaranteed against natural wear and deterioration from normal use and aging.
- For maximum performance we highly recommend Shimano lubricants and maintenance products.

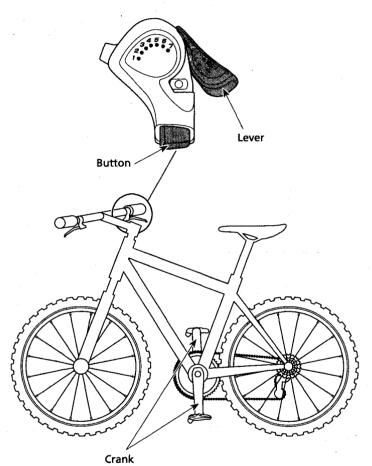


Before riding the bicycle, check the following items. If any problems are found with the following items, contact the place of purchase or a bicycle dealer.

- Is gear shifting carried out smoothly?
- Are the levers securely installed to the handlebar?
- Do any abnormal noises occur during operation?

Managori para - communication and an analysis



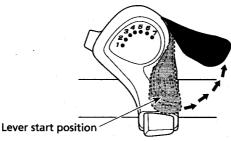


Gear shifting operation

Be sure to keep turning the crank during the lever operation.

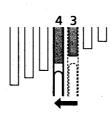
Operation of rear derailleur lever

• Lever : Shifts from smaller to larger rear sprocket. (Pedaling becomes lighter.)

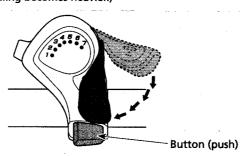


Push the lever to shift to each of the gears.

E.x.: from 3rd to 4th

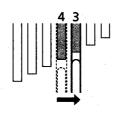


 Button: Shifts from larger to smaller rear sprocket. (Pedaling becomes heavier.)



Push the button to shift to each of the gears.

E.x.: from 4th to 3rd



SHIMANO INC.

SHIMANO

SHIMANO AMERICAN CORPORATION
One Holland, Irvine, California 92618, U.S.A. Phone: +1-949-951-5003

SHIMANO EUROPE B.V. Industrieweg 24, 8071 CT Nunspeet, The Netherlands Phone: +31-341-272222

3-77 Oimatsu-cho, Sakai-ku, Sákai-shi, Osaka 590-8577, Japan

Mease note: specifications are subject to change for improvement without notice. (English)
Dec. 2012 by Shimano Inc. HTR