## **Processing INAS**

## **Defining Federal and Institutional Methodologies**

This section provides an overview of IM and FM and discusses how to:

- Define global and federal options.
- Use EFC proration options.
- Define FM budget durations.
- Define IM budget durations.
- Define IM tax and assessment parameters.
- Define EFM yes and no options.
- Define IM value parameters 1.
- Define IM value parameters 2.
- Define IM yes and no options.
- Define minimum student contribution.
- Define asset options.
- Define home and asset projections.
- Define minimum parental contribution.
- Define budget options.

For more information, see the INAS Users Manual.

## **Understanding IM and FM**

IM is based on The College Scholarship Service—Institutional Methodology formula. Refer to The College Board's *INAS Users Manual* provided with this application for details regarding the setup and use of the fields in the INAS Global Policy Option component.

**Note:** With the exception of the first page, all pages in this component are related to IM specific processing.

For federal methodology, you use this component to set EFC proration options and budget durations.

**Note:** Numeric values in screen shots used to document Global Processing Options are examples only. For information regarding Aid Year specific settings, College Board PROFILE users should refer to the College Board's FINAID Online for the PROFILE Users Guide and the tables and worksheets for IM/ Alternate IM and FM.

## Pages Used to Define FM and IM

**Note:** The navigation paths for the pages listed in the following table are for aid year 20nn-20nn. Oracle supports access for three active aid years.

Page Name	Definition Name	Navigation	Usage
Global and Federal Options	INAS_LCL_PLCY1_nn	Set Up SACR, Product Related, Financial Aid, Application Processing, INAS 20nn–20nn Global Options, Global and Federal Options	Define your global policy options for the majority of your student population. You can override these options on a student-by-student basis. The options affect your INAS calculations. The system sets the CSS Base Rules/Values by default. You can enter values for additional INAS rule sets developed by your institution.
EFC Proration Options ( expected family contribution proration option)	INAS_FM_PRORTN_SEC	Click the EFC Proration Options link on the Global and Federal Options page.	Define your proration parameters.
FM Budget Durations	INAS_FM_DUR_SEC	Click the FM Budget Durations link on the Global and Federal Options page.	Define global options for federal academic and nonstandard budget durations.
IM Budget Durations	INAS_IM_DUR_SEC	Click the IM Budget Durations link on the Global and Federal Options page.	Define global options for institutional academic and nonstandard budget durations.
IM Tax/Assess Parms ( institutional methodology tax assessment parameters)	INAS_LCL_PLCY2_nn	Set Up SACR, Product Related, Financial Aid, Application Processing, INAS 20nn–20nn Global Options, IM Tax/Assess Parms	Define IM INAS calculation options for parents and students
EFM Yes/No Options (estimated federal methodology yes/no options)	INAS_LCL_PLCY3_nn	Set Up SACR, Product Related, Financial Aid, Application Processing, INAS 20nn–20nn Global Options, EFM Yes/No Options	Define EFM INAS calculation options for parents and students.
IM Value Parms 1 ( institutional methodology value parameters 1)	INAS_LCL_PLCY4_nn	Set Up SACR, Product Related, Financial Aid, Application Processing, INAS 20nn–20nn Global Options, IM Value Parms 1	Define IM INAS calculation options for parents and students.

Page Name	Definition Name	Navigation	Usage
IM Value Parms 2 ( institutional methodology value parameters 2)	INAS_LCL_PLCY11_nn	Set Up SACR, Product Related, Financial Aid, Application Processing, INAS 20nn–20nn Global Options, IM Value Parms 2	Define value parameters for multi-college enrollment to define treatment for more than one student in college.
IM Yes/No Options ( institutional methodology yes/ no options)	INAS_LCL_PLCY10_nn	Set Up SACR, Product Related, Financial Aid, Application Processing, INAS 20nn–20nn Global Options, IM Yes/No Options	Define IM INAS calculation options for parents and students.
Minimum SC Income ( minimum student contribution income)	INAS_LCL_PLCY5_nn	Set Up SACR, Product Related, Financial Aid, Application Processing, INAS 20nn–20nn Global Options, Minimum SC Income	Define the minimum institutional student contribution values for dependent students and independent students.
Asset Options	INAS_LCL_PLCY6_nn	Set Up SACR, Product Related, Financial Aid, Application Processing, INAS 20nn–20nn Global Options, Asset Options	Define options and limitations for assessing parent and student assets other than the home.
Home/Asset Projections	INAS_LCL_PLCY7_nn	Set Up SACR, Product Related, Financial Aid, Application Processing, INAS 20nn–20nn Global Options, Home/Asset Projections	Define options and values for assessing home equity for parents and students. Define asset assessment rates.
Minimum PC Range (minimum parental contribution range)	INAS_LCL_PLCY8_nn	Set Up SACR, Product Related, Financial Aid, Application Processing, INAS 20nn–20nn Global Options, Minimum PC Range	Define institutional minimum parental contribution values based on income ranges.
Budget Options	INAS_LCL_PLCY9_nn	Set Up SACR, Product Related, Financial Aid, Application Processing, INAS 20nn–20nn Global Options, Budget Options	Define allocation of total parental contribution to children on the basis of educational costs.

## **Defining Global and Federal Options**

Access the Global and Federal Options page (Set Up SACR, Product Related, Financial Aid, Application Processing, INAS 20nn–20nn Global Options, Global and Federal Options).

**Note:** The system always makes available the three most recent Aid Year versions of the INAS Global Options component.

#### **Image: Global and Federal Options page**

This example illustrates the fields and controls on the Global and Federal Options page. You can find definitions for the fields and controls later on this page.



Use this page to set INAS calculation options for ISIR records or Profile records.

With the delivery of IM each year, the INAS Data Source and INAS Calc Type values are limited to Institutional and IM. After FM is delivered, the values of Federal, Both F/I, FM and FM & IM are available as additional processing options.

#### **INAS Rule Set**

Select the INAS rule set.

The INAS rule set value enables full flexibility to determine how need analysis is processed for different academic careers or academic programs; it is linked to a specific academic career or program through the valid careers for aid year and valid programs for aid year tables. Your institution can create additional INAS rule sets. The INAS rule set refers to the INAS base rules delivered with the Financial Aid system. Values are: CSS Rules/Values, Health Professional, and Undergraduate/ Graduate.

#### Global

Use the Global group box to define the parameters that control general processing options related to methodologies used.

**INAS Data Source** 

Select the INAS data source for the INAS process to use to retrieve student information. Select:

Both F/I (both federal and institutional) to use both sets of data

to calculate INAS for either Profile or ISIR records.

Federal to use only federal data to calculate INAS for ISIR

records only.

*Institutnl* (institutional) to use only institutional data to calculate

INAS for PROFILE records only.

INAS Calc Type (INAS calculation

type)

Select the INAS calculation type:

FM (federal methodology) to calculate INAS for ISIR records

only.

FM & IM (federal methodology and institutional methodology)

to calculate INAS for either PROFILE or ISIR records.

IM (institutional methodology) to calculate INAS for PROFILE

records only.

#### **Federal**

Use the Federal group box to define how INAS processes federal ISIR data.

Calc Fed Tax - Student (calculate

federal tax - student)

Select to calculate and display federal tax for the student as

defined by INAS.

Calc Fed Tax - Parent (calculate

federal tax - parent)

Select to calculate and display federal tax for the parent as

defined by INAS.

Calc PC For Independent (calculate

parental contribution for independent)

Select to calculate a parental contribution for independent students if parental data is available. Parental contribution is

calculated but not added to the EFC.

For more information, see the College Board's INAS User

Manual.

**FM Budget Durations** Click this link to access the FM Budget Durations page, which

shows academic and non-standard durations for both dependent

and independent students.

**EFC Prorations Options** Click this link to access the EFC Proration Options page.

#### Institutional

Use the Institutional group box to define how INAS computes your IM.

**Use Which EFC** Select a value to determine the institutional EFC displayed

on the Need Summary page and used in the Award Entry

component. Values are:

Est Fed (estimated federal methodology): Select to display and

use the EFM-EFC.

*Greatest:* Select to compare base, IM with options, and estimated federal EFC, and then use the greatest EFC value of the three.

*Inst W/Opt:* Select to use the IM-EFC as a result of the calculation of IM with options.

*Inst:* Select to use the IM-EFC as a result of the base IM calculations.

**Application Source** Select an application source. Values are:

FT CSL (full-time Canada Student Loan): Used in Canadian

Need Analysis.

*Inst App* (institutional application).

PT CSL (part-time Canada Student Loan): Used in Canadian

Need Analysis.

Profile.

State Select the state in which your institution is located. INAS uses

this field to determine a student's budget requirements.

## **Using EFC Proration Options**

Access the EFC Proration Options page (click the EFC Proration Options link on the Global and Federal Options page).

#### **Image: EFC Proration Options page**

This example illustrates the fields and controls on the EFC Proration Options page. You can find definitions for the fields and controls later on this page.



**EFC Proration Method** 

Select one of the following:

Adjust Based on Total EFC: If you select this option, the system displays the Non-Standard Months field. The system adjusts the EFC based on the total number of budget duration months for the academic and nonstandard award periods. You can use the default functionality by selecting FA Term Based for Non-Standard Months or force the use of leading or trailing

months to determine the nonstandard award period contribution regardless if the nonstandard term leads or trails.

Proportion Monthly Share: If you select this option, the system uses the total EFC based on the total number of budget duration months for academic and nonstandard and distributes the EFC proportionally between the award periods.

*Use Monthly EFC:* If you select this option, the system uses the actual monthly EFC based on the total number of budget duration months for each award period. For example, if academic budget duration is set to 9 and nonstandard is set to 2, then the system uses the actual 9-month EFC for academic and the actual 2-month EFC for nonstandard. No calculations are performed to subtract one or the other from the total EFC.

**Note:** Using this method might cause your total EFC to exceed the 12-month EFC.

The system uses this field in conjunction with the EFC Proration Method, *Adjust Based on Total EFC*. Select from:

*FA Term Based:* Determines which award period leads based on terms set in FA Term and award period designation in Valid Terms for Careers.

*Leading Months:* Treats the nonstandard term as leading regardless of nonstandard term designation in FA Term.

*Trailing Months:* Treats the nonstandard term as trailing regardless of nonstandard term designation in FA Term.

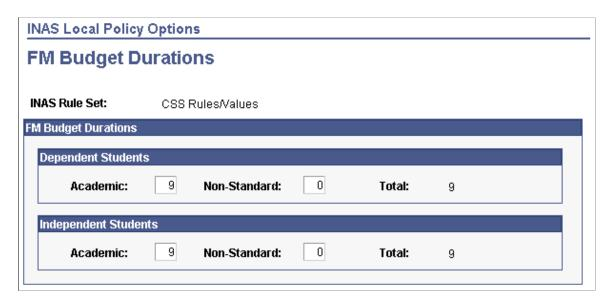
#### Non-Standard Months

## **Defining FM Budget Durations**

Access the FM Budget Durations page (click the FM Budget Durations link on the Global and Federal Options page).

#### **Image: FM Budget Durations page**

This example illustrates the fields and controls on the FM Budget Durations page. You can find definitions for the fields and controls later on this page.



### **Dependent Students**

**Academic** Enter the number of months for the academic term to be

considered during need analysis for dependent students.

**Non-Standard** Enter the number of months for the nonstandard term to be

considered during need analysis for dependent students.

Independent Students

**Academic** Enter the number of months for the academic term to be

considered during need analysis for independent students.

**Non-Standard** Enter the number of months for the nonstandard term to be

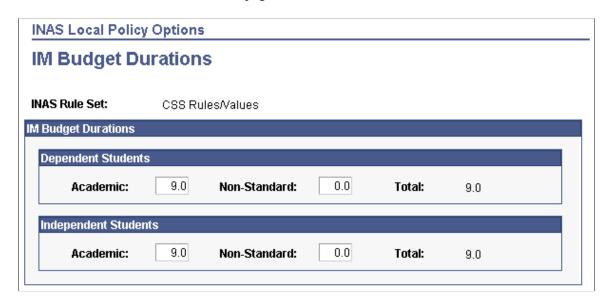
considered during need analysis for independent students.

## **Defining IM Budget Durations**

Access the IM Budget Durations page (click the IM Budget Durations link on the Global and Federal Options page).

#### Image: IM Budget Durations page

This example illustrates the fields and controls on the IM Budget Durations page. You can find definitions for the fields and controls later on this page.



### **Dependent Students**

**Academic** Enter the number of months for the academic term to be

considered during need analysis for dependent students.

**Non-Standard** Enter the number of months for the nonstandard term to be

considered during need analysis for dependent students.

**Independent Students** 

**Academic** Enter the number of months for the academic term to be

considered during need analysis for independent students.

**Non-Standard** Enter the number of months for the nonstandard term to be

considered during need analysis for independent students.

## **Defining IM Tax and Assessment Parameters**

Access the IM Tax/Assess & Parms page (Set Up SACR, Product Related, Financial Aid, Application Processing, INAS 20nn–20nn Global Options, IM Tax/Assess Parms).

#### Image: IM Tax/Assess & Parms page

This example illustrates the fields and controls on the IM Tax/Assess & Parms page. You can find definitions for the fields and controls later on this page.



The system displays the aid year and institution.

#### Institutional

**Use Parent AGI** (use parent adjusted gross income)

Select how the parent AGI is represented. Values are:

CSS Deflt (CSS default)

*Use Cmptd* (use computed)

*Use Rptd* (use reported)

*Use TaxRtrn* (use tax return)

Adjust IPA/MMA Regional COL (adjust income protection allowance/monthly maintenance allowance regional cost of living)

Select to adjust the cost of living calculation based on regional COL differences for an independent student or for the parent of a dependent student. Values are:

No

Stu/Par (student/parent)

Yes Par (yes parent)

Yes Stu (yes student)

Adjust ERA Regional COL (adjust emergency reserve allowance regional cost of living)

Select to adjust the emergency reserve allowance for both students and parents, for independent students, or for parents only. Values are:

No

Yes-Both

Yes-Indep (yes independent)

Yes-Parent

**ASG Total Income Percentage** (annual savings goal total income percentage)

#### Bundle 35/Bundle 42

Replaced entering a numeric percentage with a list of values dropdown.

Select a value to determine an appropriate ASG total income percentage. This percentage is used as an allowance against income.

Values are:

- Private
- Pub/Priv
- Public

Note: College Board PROFILE users should refer to the College Board's FINAID Online for the PROFILE Users Guide and the tables and worksheets for IM/Alternate IM and FM, including values for the ASG Total Income Percentage and associated caps.

#### Select Available Income Table

#### Bundle 35/Bundle 42

Replaced choices "New" and "Old" with "Alternate" and Standard"

Select a value to determine which Available Income Assessment Rate table to use. Values are:

- Alternate
- Standard

Rstrct # Household - Max Age (restrict number in household maximum age)

Enter the value. You can restrict the family size used in the calculation by establishing an age threshold for siblings or dependents. For example, the calculation would not include an allowance for a member in the household over the maximum age set by the institution.

number in college - maximum age)

Rstrct # in College - Max Age (restrict Enter the value. You can restrict the number in college used in the calculation by establishing an age threshold for family members in college. For example, the calculation would not

**Student Assets as Family Assets** (student assets as family assets)

include an allowance for a member of the household in college over the maximum age set by the institution.

Select 5%-25% to have the EFC calculation process assess student assets at 5 percent and the student's trust funds at 25 percent when calculating the student contribution portion of the EFC.

Select *All Assets* to have all of the student's assets count as parent assets. Student assets are summed in the parent column. These calculation adjustments occur:

- 1. Family Total Net Worth (FTNW) FTNW = Parents' Total Net Worth (NW) + Student's Total NW.
- Family Discretionary Net Worth (FDNW) FDNW = FTNW
   Asset Protection Allowances.
- 3. The Asset Conversion rate is then applied to the FDNW to produce the family contribution from assets (FCA) where PC (parental contribution) = PCI (parent contribution from income) + FCA, and TFC (total family contribution) = PC + SCI (student contribution from income).
- 4. In the student column, student assets equal zero and student contribution (SC) = SCI, because all student assets have been moved to the parent column.

Select *Not Trusts* to have all of the student's assets except for the value of trust funds count as parent assets. The only student assets summed in the student column are trust funds. These calculation adjustments occur:

- Family Total Net Worth (FTNW) FTNW = Parents' Total Net Worth (NW) + (Student's Total NW - Student's Value of Trusts).
- 2. Student Contribution From Assets (SCA) SCA = Student's Value of Trusts \* Asset Conversion rate.
- 3. Family Discretionary Net Worth (FDNW) FDNW = FTNW- Asset Protection Allowances.
- 4. The Asset Conversion rate is then applied to the FDNW to produce the family contribution from assets (FCA) where: PC (parental contribution) = PCI (parent contribution from income) + FCA, SC (student contribution) = SCI (student contribution from income) + SCA, and TFC (total family contribution) = PC + SC.

Select *Separate* to use the default calculation. Parent assets are summed in the parent column and student assets are summed in the student column. If you leave this field blank, the system automatically enters *Separate* and uses the default calculation.

> **Important!** If you selected the Calc PC for Independent check box on the Global and Federal Options page or the IM Yes/No Options page, then the system ignores the value in the Student Assets as Family Assets field, and instead uses the default calculation.

#### STUDENT

Fed Tax Allwnc Against Income (federal tax allowance against income) Select from these values to calculate federal tax allowance against income:

CSS Rules: According to CSS Rules, if a student's tax filing status is Completed Tax Return, reported tax is used to calculate federal tax allowance against income. If the student's tax filing status is Will File, the lower amount of reported tax or calculated tax is used to calculate the allowance. If reported tax is blank, negative, or invalid, the calculated tax amount is used to calculate the allowance.

Calc Tax: Select to use the calculated tax amount if a student's tax filing status is Will File; otherwise, CSS Rules apply.

Reptd Tax (reported tax): If a student's tax filing status is Will File, the reported tax is used to calculate the federal tax allowance against income.

**Use 70% Income Assmnt for Ind** (use 70 percent income assessment for independent)

This field refers to the available income assessment rate for independent students. Select from these values:

Yes: Uses 70 percent for income assessment. This is the default.

*No:* Select if you elect not to use the 70 percent income assessment; the Alt Income Assessment Rate field appears on the page.

assessment rate for dependent)

**Income Assmnt Rate for Dep** (income Enter an income assessment rate for dependent students. The default is 50 percent.

**Alt Income Assessment Rate** (alternate income assessment rate) Enter an alternate rate for assessing the student's income. This field appears on the page when you select No in the Use 70% Income Assmnt for Ind field.

#### **PARENT**

Fed Tax Allwnc Against Income (federal tax allowance against income)

Select from these values to calculate federal tax allowance against income:

CSS Rules: According to CSS Rules, if a parent's tax filing status is completed tax return, reported tax is used to calculate federal tax allowance against income. If the student's tax filing status is Will File, the lower amount of reported tax or calculated tax is used to calculate the allowance. If reported tax

is blank, negative, or invalid, the calculated tax amount is used to calculate the allowance.

Calc Tax: Select to use the calculated tax amount if a parent's tax filing status is Will File; otherwise, CSS Rules apply.

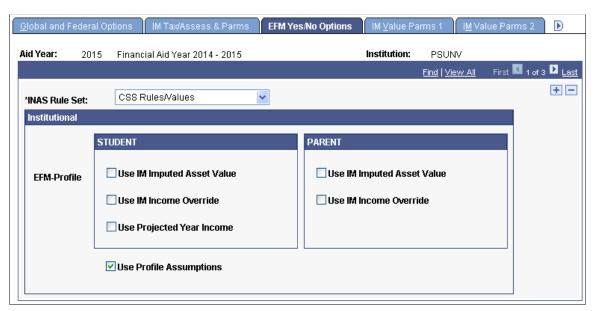
Reptd Tax: If a parent's tax filing status is Will File, the reported tax is used to calculate the federal tax allowance against income.

## **Defining EFM Yes and No Options**

Access the EFM Yes/No Options page (Set Up SACR, Product Related, Financial Aid, Application Processing, INAS 20nn–20nn Global Options, EFM Yes/No Options).

#### Image: EFM Yes/No Options page

This example illustrates the fields and controls on the EFM Yes/No Options page. You can find definitions for the fields and controls later on this page.



Select the EFM options for the aid year, institution, and selected INAS rule set.

#### **STUDENT**

<b>Use IM Imputed Asset Value</b>	Select to impute the value of EFM assets based on the interest and dividend income reported on the PROFILE form.
Use Projected Year Income	Select to use the student's expected year earnings instead of base year for EFM.
<b>Use IM Income Override</b>	Select to use the IM adjusted gross income and untaxed income

overrides for the EFM student contribution.

#### **PARENT**

**Use IM Imputed Asset Value** Select to impute the value of EFM assets based on the interest

and dividend income reported on the PROFILE form.

**Use IM Income Override** Select to use the IM's adjusted gross income and untaxed

income overrides for the EFM parent contribution.

#### **EFM-Profile**

**Use Profile Assumptions** Select to enable the system to perform calculations using

assumptions made by the system. For example, if the father reports income of 50,000.00 USD, and the mother reports income of 50,000.00 USD, and the adjusted gross income is left blank, the system assumes the total income to be 100,000. 00 USD. The calculation then uses an assumed adjusted gross

income of 100,000.00 USD.

## **Defining IM Value Parameters 1**

Access the IM Value Parms 1 page (Set Up SACR, Product Related, Financial Aid, Application Processing, INAS 20nn–20nn Global Options, IM Value Parms 1).

#### Image: IM Value Parms 1 page

This example illustrates the fields and controls on the IM Value Parms 1 page. You can find definitions for the fields and controls later on this page.



Enter the IM values for the aid year, institution, and selected INAS rule set. Use the default values or enter the percentages and values set by your institution for students and parents.

## **Defining IM Value Parameters 2**

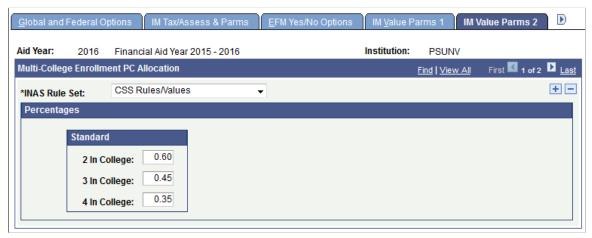
Access the IM Value Parms 2 page (Set Up SACR, Product Related, Financial Aid, Application Processing, INAS 20nn–20nn Global Options, IM Value Parms 2).

#### Bundle 35/Bundle 42

Removed Allocation Percentages, Minimum Year in School for Alternate Percentages, and Alternate Percentages.

#### Image: IM Value Parms 2 page

This example illustrates the fields and controls on the IM Value Parms 2 page.



Select the IM options and enter the IM values for the aid year, institution, and selected INAS rule set.

## **Defining IM Yes and No Options**

Access the IM Yes/No Options page (Set Up SACR, Product Related, Financial Aid, Application Processing, INAS 20nn–20nn Global Options, IM Yes/No Options).

#### Image: M Yes/No Options page

This example illustrates the fields and controls on the M Yes/No Options page. You can find definitions for the fields and controls later on this page.



The system displays the aid year and institution.

#### STUDENT

Use Projected Year Income Select to calculate a projected estimated annual income if it is

lower than the reported base year income.

Use FM Tx (use federal methodology

tax)

Select to use the FM state and local income tax computation table in the calculation. When this check box is selected in conjunction with the Ind Use Par St Tax Alwnc check box, Use

FM Tx takes priority for independent students.

Calc PC For Independent (calculate parental contribution for independent)

Select to use the parents' information in the calculation for an independent student.

Add Non Cust PC to PC (add noncustodial parent contribution to parent contribution)

Select to combine the noncustodial parent's contribution to the parent contribution.

**Add Hope/LTL** (add Hope/Lifetime Learning Credit)

Select to let the system determine whether to add this value to taxes, based on federal tax allowance against income and tax filing status, as shown in the following table. The column headings represent the value of the Fed Tax Allwnc Against Income field from the IM Tax/Assess Parameters page.

For this Tax Filing Status:	CSS Rules will:	Calc Tax will:	Rptd Tax will:
Completed Return	Add Hope to taxes.	Not add Hope to calculate taxes.	Add Hope to taxes.
Will File Return	Not add Hope to calculate taxes.	Not add Hope to calculate taxes.	Add Hope to taxes.

When the INAS calculates taxes, it compares the values for reported taxes and calculated taxes and uses the lower value in subsequent calculations. This table demonstrates how the system processes the Hope value when reported taxes are lower than calculated taxes:

For this Tax Filing Status:	CSS Rules will:	Calc Tax will:	Rptd Tax will:
Completed Return	Add Hope to taxes.	Add Hope to taxes only if reported is lower than calculated.	Add Hope to taxes.
Will File Return	Add Hope to taxes only if reported is lower than calculated.	Add Hope to taxes only if reported is lower than calculated.	Add Hope to taxes.

**Note:** Reported tax amounts are generally higher than calculated tax amounts.

Alt Min SCI (alternate minimum student contribution from income)

Clear to indicate *No* (default); select to indicate *Yes* for this Yes/No option. If the check box is *not* selected, the application

> performs the Alternate Minimum Student Contribution from Income calculation using the following calculations

- 1. Multiply the Student's Available Income by the Available Income Assessment Rate (Parent's Marginal Rate from Income Band). For example, 10,000 USD x .22 = 2,200USD.
- 2. Compare the result (2,200 USD) to the Student Standard Contribution from Income. For example, 2,150 (Non-First Year Dependent Students) and take the higher of the two amounts. In this case, 2,200.
- 3. To obtain the Student Contribution Cap multiply the Total Parent Contribution by .50. For example, 6,000 USD x .50 = 3,000 USD.
- 4. The Minimum Student Contribution from Income is the lesser of the value in Step 2 (2,200 USD) or the Student Contribution Cap (3,000). In this case it is 2,200 USD.

less than federal methodology)

**IM** < **FM** (institutional methodology is Select to allow the calculated IM EFC to be below the calculated FM.

Ind Use Par St Tax Alwnc (independent use parent state tax allowance)

Select if the student is independent with dependents but you want to use the parent's state tax allowance table in the calculation. When this check box is selected in conjunction with the Use FM Tx check box, Use FM Tx takes priority for independent students.

#### **PARENT**

Dun	410	25	Bundl	<u>. 12</u>
	$\alpha$	7 7/	Bundi	E 4/

Renamed "Disallow Low Inc Asset Alwnc" field to "Exclude Low Income Asset Alwnc".

Use Parent Reported PC (use reported Select to enforce the amount that the parents volunteered to parent contribution)

contribute, if that amount is higher than the amount calculated

by the system.

Use FM Tx (use federal methodology

tax)

Select to use the FM state and local income tax computation

table in the calculation.

**Allow Parent Other Loss** Select to allow losses taken on a parent's income tax. This

results in a lower EFC

**Allow Parent Bus/Farm Loss** 

Select to allow losses taken on a parent's income tax, such as depreciation in a business. This results in a lower EFC.

**Note:** By default, the system disallows losses on business, farm, or other. By selecting Allow Parent Other Loss or Allow Parent Bus/Farm Loss, you allow the loss to be included in the calculation.

**Add Hope/LTL** (add Hope/Lifetime Learning Credit)

Select to have the system determine whether to add this value to taxes based on federal tax allowance against income and tax filing status, as shown in the previous table. The column headings in the table represent the value of the Fed Tax Allwnc Against Income field from the IM Tax/Assess Parameters page.

Exclude Low Income Asset Alwnc (exclude low income asset allowance)

Select to calculate without using the low income asset allowance.

#### **Exclude Tuition/Fee Deduction**

Use this check box to determine whether the tuition and fee deductions reported by the parents of dependent students are excluded from parental income:

- Select to disallow tuition and fee deductions from untaxed income.
- Clear to allow tuition and fee deductions from untaxed income.

**Include FSA for Health Care** 

Select to add Flexible Spending Account for Health Care funds to total untaxed income. Default is selected.

**Include FSA for Dependent Care** 

Select to add Flexible Spending Account for Dependent Care funds to total untaxed income. Default is selected.

IM < FM

Select to allow the calculated IM EFC to be less than the calculated FM.

**Include HSA for PreTax Contrib** 

Select to add Health Saving Account funds to total untaxed income.

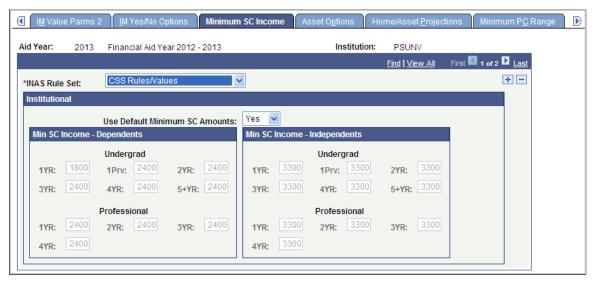
If not selected, Health Saving Account funds are excluded from total untaxed income.

## **Defining Minimum Student Contribution**

Access the Minimum SC Income page (Set Up SACR, Product Related, Financial Aid, Application Processing, INAS 20nn–20nn Global Options, Minimum SC Income).

#### **Image: Minimum SC Income page**

This example illustrates the fields and controls on the Minimum SC Income page. You can find definitions for the fields and controls later on this page.



Enter the minimum institutional student contribution values set by your institution for dependent and independent students for the selected INAS rule set. IM uses a minimum student contribution from income, which you can adjust. The system uses these values to determine whether the calculated or minimum contribution is used.

#### Institutional

**Use Default Minimum Student Contribution Amounts** 

Select from these values:

Yes: Use the defaults.

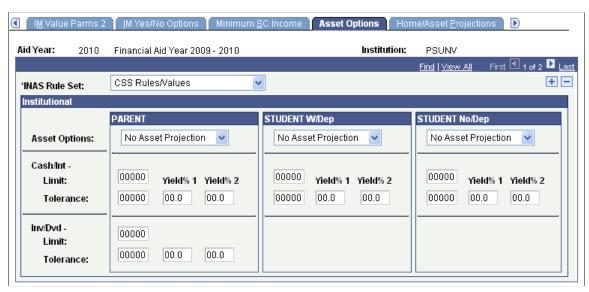
*No:* Make manual changes to the minimum student contribution amounts.

## **Defining Asset Options**

Access the Asset Options page (Set Up SACR, Product Related, Financial Aid, Application Processing, INAS 20nn–20nn Global Options, Asset Options).

#### **Image: Asset Options page**

This example illustrates the fields and controls on the Asset Options page. You can find definitions for the fields and controls later on this page.



The system displays the aid year and institution.

#### Institutional

#### **Asset Options**

Select asset options. Values are:

*No Asset Projection:* INAS does not impute a value for assets, reported amounts are used.

Combined Projection: INAS combines Cash/Int (cash and interest) and Inv/Dvd (investment and dividends) imputed values in the calculation. The entire amount is reported as cash savings.

*Individual Projection:* INAS calculates Cash/Int and Inv/Dvd imputed values individually. Cash/Int and Inv/Dvd can have a different yield and tolerance.

You can compare income with reported cash, savings, checking, and investments to identify cases where the asset value appears to be under-reported. Specify both an expected rate of return (yield) and a tolerance level for both Cash/Int and Inv/Dvd. Based on the interest reported, you can impute a value of the parents' or student's cash savings, using the specified yield. This helps you to determine whether the reported savings are under-reported. You can also impute a value for the parents' or student's investments and dividends.

#### Limit and Tolerance

Enter the limit and tolerance values for Cash/Int.

You can set a limit for cash and interest. For example, you can enter a value of 10,000.00 USD. You can set up the system to assess the first 10,000.00 USD (Limit) at 3.8% (Yield% 1) and any portion greater than 10,000.00 USD at 5.6% (Yield% 2). Based on the reported interest from the tax return, if the value is less than 10,000.00 USD, the system uses the percentage that appears in Yield% 1 in calculation. The system uses the percentage in Yield% 2 in the calculation for the amount above 10,000.00 USD. If the tolerance is set to 500.00 USD, and the imputed value when compared to the reported value is within the specified tolerance, you can decide to use the reported value. INAS uses the reported income and the expected rate of return to project the asset value required to produce that income. If the projected value is greater than the reported asset value by more than the tolerance level, the projected value is substituted for the reported asset value.

**Inv/Dvd** (investment and dividend)

Set up the appropriate limit and tolerance to compare the reported value to the imputed value, as described previously.

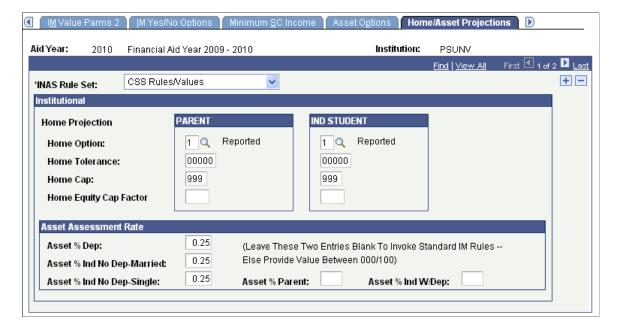
**Note:** The Asset Option Ind Proj (asset option individual projection) field is not available for students.

## **Defining Home and Asset Projections**

Access the Home/Asset Projections page (Set Up SACR, Product Related, Financial Aid, Application Processing, INAS 20nn–20nn Global Options, Home/Asset Projections).

#### Image: Home/Asset Projections page

This example illustrates the fields and controls on the Home/Asset Projections page. You can find definitions for the fields and controls later on this page.



The system displays the aid year and institution.

#### Institutional

#### **Home Option**

Select the home option for parents and independent students. Values are:

- 1: Reported. INAS uses the value of the home reported on the application, to calculate equity.
- 2: Projected. The system calculates the value of the home based on the purchase price of the home and the date on which it was purchased, using the Federal Housing Multiplier table.
- 3: Projected if Significant Difference. The system uses the value set for home tolerance to determine whether reported or projected home values are used to determine home equity.
- 4: Highest. INAS compares the calculated and reported home value. The system uses the higher value to determine equity.
- 5: Alt Home Value Calculation. INAS compares projected value to capped value and uses the lower value.

#### **Home Tolerance**

Enter a home tolerance value. INAS uses the reported value of the home, unless it exceeds the tolerance when the difference is compared to the calculated home value. If it exceeds the tolerance, the value is adjusted accordingly.

#### **Home Cap**

Enter a multiplier if you do not want the reported value or the computed value to exceed a certain multiple of the family's income. The system multiplies this value with total income to adjust the value of the home.

#### **Home Equity Cap Factor**

Enter a cap factor from 0.0 to 9.9. Home equity is then capped using the factor times the computed income.

#### **Asset Assessment Rate**

Asset % Dep (asset percentage dependent)

Enter a value to use as an allowance against assets.

**Asset % Ind No Dep-Married** (asset percentage independent no dependents married)

Enter a value to use as an allowance against assets.

Asset % Ind No Dep-Single (asset percentage independent no dependents single)

Enter a value to use as an allowance against assets.

**Asset % Parent** (asset percentage parent)

Enter a value to use as an allowance against assets. Leave this field and the Asset % Ind W/Dep field blank to invoke standard IM rules

independent with dependents)

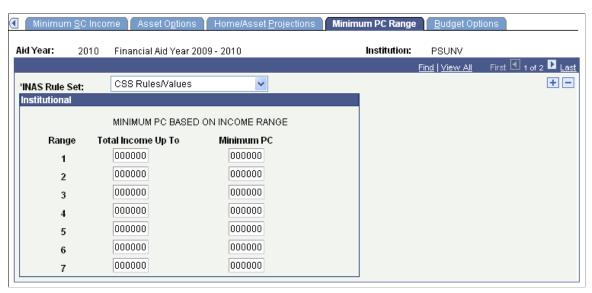
**Asset % Ind W/Dep** (asset percentage Enter a value to use as an allowance against assets. Leave this field and the Asset % Parent field blank to invoke standard IM rules.

## **Defining Minimum Parental Contribution**

Access the Minimum PC Range page (Set Up SACR, Product Related, Financial Aid, Application Processing, INAS 20nn-20nn Global Options, Minimum PC Range).

#### Image: Minimum PC Range page

This example illustrates the fields and controls on the Minimum PC Range page. You can find definitions for the fields and controls later on this page.



Use this page to select the minimum parental contribution for the aid year, institution, and selected INAS rule set.

MINIMUM PC BASED ON **INCOME RANGE** (minimum parental contribution based on income range)

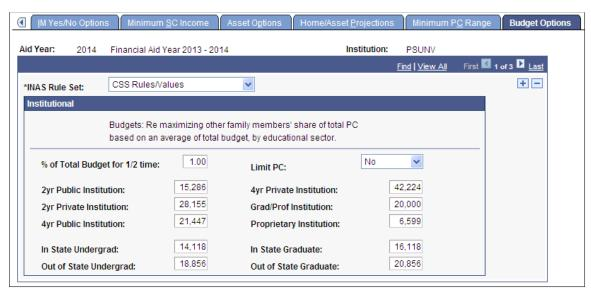
Enter the values set by your institution's policy.

## **Defining Budget Options**

Access the Budget Options page (Set Up SACR, Product Related, Financial Aid, Application Processing, INAS 20nn–20nn Global Options, Budget Options).

#### **Image: Budget Options page**

This example illustrates the fields and controls on the Budget Options page. You can find definitions for the fields and controls later on this page.



The system displays the aid year and institution.

#### Institutional

% of Total Budget for 1/2 time (percentage of total budget for half-time)

Enter a percentage of the total budget that you want to use for a student attending an institution half-time.

**Note:** The value 1.00 is equal to 100 percent.

**Limit PC** (limit parental contribution)

Select a parental contribution limit. Values are:

% Tot Bdgt (percentage of total budget): Select to have the parental contribution limited to the percentage (calculated as follows: budget total for other children divided by budget total for all children) that their total budget compared to the total budget including the applicant.

Lowest: Compare the parental contribution limits set by % Tot Bdgt and Sum Bdgt, and set the limit to the higher value.

No: Indicate that no parental contribution limit is set.

*Sum Bdgt* (sum budget): Limit the parental contribution to the sum of the budgets for all other children in the family.

Enter the values that your institution set for each type of institution.

## **Using FM and IM Extensions to Override Options**

This section reviews overriding global policy options at the student level. FM and IM extensions can be accessed from ISIR corrections, INAS simulation, or the Maintain Institutional Application component. This section discusses how to:

- Override INAS federal extension options.
- Override INAS institutional extension options 1.
- Override INAS institutional extension options 2.
- Override INAS institutional extension options 3.
- Override INAS institutional extension options 4.
- Override INAS institutional extension options 5.

See Making ISIR Corrections.

Bundle 35/Bundle 42

Added an important note.

Effective with this bundle, for the 2015–16 Air Year and beyond, you are required to establish a Rule Set when using extension to override options.

Important! You must first establish an INAS Rule Set before selecting override options.

## Pages Used to Override Options in ISIR Corrections

**Note:** The navigation paths for the pages listed in the following page introduction table are for aid year 20nn-20nn. Oracle supports access for three active aid years.

Page Name	Definition Name	Navigation	Usage
FAFSA Student Information	ISIR_PIA_CS1_nn	Financial Aid, Federal Application Data, Correct 20nn-20nn ISIR records, Student Information	Correct information on the FAFSA Student Information page.
FAFSA Parent Information	ISIR_PIA_CS4_nn	Financial Aid, Federal Application Data, Correct 20nn-20nn ISIR records, Parent Information	Correct information on the FAFSA Parent Information page.
INAS Federal Extension	INAS_FED_EXTnn_SEC	Click the FM link on any tab in the Correct 20nn-20nn ISIR records component.	Override INAS global policy options.

Page Name	Definition Name	Navigation	Usage
INAS Federal Extension Budget Durations	INAS_FEDEX_DUR_SEC	Click the Budget Durations link on the INAS Federal Extension page.	Override INAS global policy options for federal academic and non-standard budget duration.
INAS Federal Extension EFC Proration Options	INAS_FEDEX_PRO_SEC	Click the EFC Proration Options link on the INAS Federal Extension page.	Override EFC proration options for academic and non-standard months.
INAS Federal Extension EFC Override	INAS_FEDEX_EFC_SEC	Click the Override Federal EFC link on the INAS Federal Extension page.	Override EFC components for academic and non-standard award periods.
INAS Institutional Extension 1	INAS_PROF_EXT1_Snn	Click the FM link on any tab in the Correct 20nn-20nn ISIR records component.	Override INAS global policy options.
Institutional Budget Durations	INAS_PRFEX_DUR_SEC	Click the Budget Durations link or the Override Institutional EFC link on the INAS Institutional Extension 1 page.	Override INAS global policy options for institutional academic and non-standard budget duration.
Institutional EFC Override	INAS_PROF_EFC_SEC	Click the Override Institutional EFC link on the INAS Institutional Extension 1 page.	Override EFC components for academic and non-standard award periods.
INAS Institutional Extension 2	INAS_PROF_EXT2_Snn	Click the IM Extension 2 link on the INAS Institutional Extension 1 page.	Override INAS global policy options.
INAS Institutional Extension 3	INAS_PROF_EXT3_SEC	Click the Extension 3 link on the INAS Institutional Extension 1 page.	Override INAS global policy options.
INAS Institutional Extension 4	INAS_PROF_EXT4_Snn	Click the Extension 4 link on the INAS Institutional Extension 1 page.	Override INAS global policy options.
INAS Institutional Extension 5	INAS_PROF_EXT5_SEC	Click the Extension 5 link on the INAS Institutional Extension 1 page.	Override INAS global policy options.
Monthly EFC	NEED_SMRY_EFC_SEC	Click the Monthly EFC link on the ISIR Corrections EFC/ DB Matches page.	View the monthly breakdown of the expected family contributions for months 1–8 and 10–12. The 9–month EFC displays on the EFC/DB Matches\Corr page.

## **Overriding INAS Federal Extension Options**

Access the INAS Federal Extension page (click the FM link on any tab of the Correct 20nn-20nn ISIR records component).

#### **Image: INAS Federal Extension page**

This example illustrates the fields and controls on the INAS Federal Extension page. You can find definitions for the fields and controls later on this page.

INAS Federal Extension	1				
Federal Extension			STUDENT	PARENT	
INAS Rule Set:	•	Professional Judgement Calculate Federal Tax:			Delete
INAS Calc Type:	•	Calculate PC for Independent:			
INAS Data Source: Dependency Override:	•	Assumption Overrides Number in College:		•	
Budget Durations  EFC Proration Options		Reject Overrides Reject D Override		•	
Override Federal EFC		Reject E Override		<b>V</b>	
		Reject F Override  Reject R Override:		<b>V</b>	
		Reject S Override:		•	
		Reject T Override:		•	

#### **Federal**

INAS Rule Set Select a rule set.

**INAS Calc Type** (INAS calculation type)

Select a calculation type from FM, IM, or FM & IM.

INAS Data Source

Select *FM*, *IM*, or *Both F/I*.

**Dependency Override** 

Select either *Ind Prof J* (individual professional judgement) or *No* (no override).

**Budget Durations** 

Click this link to access the INAS Federal Extension Budget Durations page. You can enter any value for FM academic and/or non-standard budget duration. Federal rules allow whole numbers only for budget duration. If the total allocation for the budget duration is greater than 12 months, a 9–month EFC is calculated and used in the academic award period, and no EFC is calculated for the non-standard award period.

This field can be populated using Population Update as long as the records being updated are aid year activated for the intended aid year.

Override Federal EFC See Overriding Expected Family Contribution (EFC).

**Professional Judgement** 

Calculate Federal Tax Select to calculate federal tax as defined by INAS.

**Calc a PC for Independent** (calculate a parent contribution for independent)

Select to calculate a parental contribution for independent students if parental data is available. The parental contribution is

calculated but not added to the EFC.

## **Assumption Overrides**

**Number in College** Select one of the following:

*Ovrd Asmpt* (override assumption) to override the number in college assumption when calculating the parent contribution.

*Don't Ovr* (don't override) to accept the number in college assumption when calculating the parent contribution.

**Reject Overrides** 

**Reject D Override** Select *Don't Supp* (Do not suppress) to enforce Reject D.

Select Supp Rej D (suppress reject D) to override Reject D.

**Reject E Override** Select *Don't Supp* (Do not suppress) to enforce Reject E.

Select Supp Rej E (suppress reject E) to override Reject E.

**Reject F Override** Select *Don't Supp* (Do not suppress) to enforce Reject F.

Select Supp Rej F (suppress reject F) to override Reject F.

**Reject R Override** Select *Don't Supp* (Do not suppress) to enforce Reject R.

Select Supp Rej R (suppress reject R) to override Reject R.

**Reject S Override** Select *Don't Supp* (Do not suppress) to enforce Reject S.

Select: Supp Rej S (suppress reject S) to override Reject S.

**Reject T Override** Select *Don't Supp* (Do not suppress) to enforce Reject T.

Select Supp Rej T (suppress reject T) to override Reject T.

See The College Board's INAS User Manual.

## **Overriding INAS Institutional Extension Options 1**

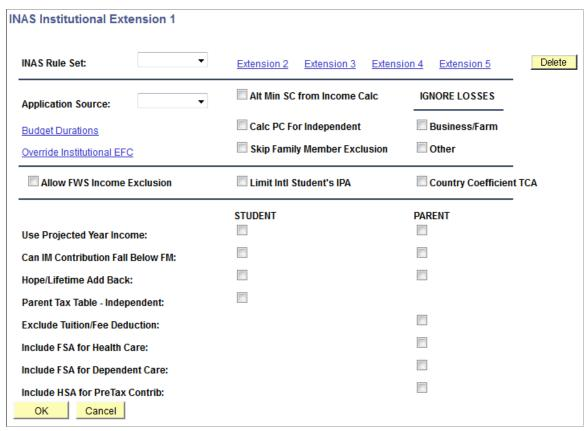
Bundle 35/Bundle 42

Renamed "Work Student Income Exclusion" to "Allow FWS Income Exclusion".

Access the INAS Institutional Extension 1 page (click the IM link on any tab of the Correct 20nn-20nn ISIR records component).

#### **Image: INAS Institutional Extension 1 page**

This example illustrates the fields and controls on the INAS Institutional Extension 1 page. You can find definitions for the fields and controls later on this page.



Use the INAS Institutional Extension 1 page to set your basic overrides. From this page, access other extension pages, budget duration or EFC overrides.

INAS Rule Set	Select an INAS rule set value to determine which global policy option rule to use as a base.
<b>Application Source</b>	Select an application source from:
	FT CSL (full-time Canada Student Loan): Used in Canadian Need Analysis.
	Inst App (institutional application).
	PT CSL (part-time Canada Student Loan): Used in Canadian Need Analysis.
	Profile.

one decimal place.

Click this link to access the Institutional Budget Durations page. You can enter any value for IM academic and/or non-standard budget duration. Institutional rules allow whole numbers with

**Budget Durations** 

This field can be populated using Population Update as long as the records being updated are aid year activated for the intended aid year.

#### **Override Institutional EFC**

Click this link to access the Override Institutional EFC page, where you can override the institutional EFC amount.

# Alt Min SC from Income Calc (alternate minimum student contribution from income calculation)

Select this check box to override the Alt Min SCI option set for the student on the IM Yes/No Options page.

## Calc PC For Independent (calculate parental contribution for independent)

Select this check box to override the Calc PC For Independent option set for the student on the IM Yes/No Options page.

#### **Skip Family Member Exclusion**

Select to override the Rstrct # Household - Max Age and Rstrct # in College - Max Age options set on the IM Tax/Assess & Parms options page.

#### **IGNORE LOSSES—Business/Farm**

Select to override the Allow Parent Bus/Farm Loss option set on the IM Yes/No Options page.

#### **IGNORE LOSSES—Other**

Select to override the Allow Parent Other Loss option set on the IM Yes/No Options page.

#### **Allow FWS Income Exclusion**

Select to exclude the student's work-study earnings from the income exclusion calculation. This option allows (includes) federal workstudy income back into regular income by excluding it from the income exclusion calculation.

Selected

Include work-study earnings in regular income.

Unselected

Do not include work-study earnings in regular income.

# Limit Intl Student's IPA(Limit International Student's Income Protection Allowance)

Select to limit an international student's Income Protection Allowance (IPA) to an amount greater than or equal to 25% of the parental income.

Selected

Limit student's IPA to an amount not less than 25% of parents' income.

Unselected

Do not limit student's IPA amount, normal processing.

**Note:** This is a local-only option applicable to international (non-domestic) students only.

**Country Coefficient TCA**(Country Coefficient Total Contribution from Assets)

Select to calculate an optional contribution from assets by applying the country coefficient to the percentage used to calculate the step increment

Selected

Calculate contribution from assets applying the country coefficient to the step increment percentage.

Unselected

Calculate contribution from assets for international student using default step increase percentage.

**Note:** This is a local-only option applicable to international ( non-domestic) students only.

**Use Projected Year Income** 

Select to override the Use Projected Year Income option set on the IM Yes/No Options page.

Can IM Contribution Fall Below FM Select to override the IM < FM option set on the IM Yes/No Options page.

Hope/Lifetime Add Back

Select to override the Add Hope/LTL option set on the IM Yes/ No Options page.

Parent Tax Table — Independent

Select to override the Ind Use Par St Tax Alwnc (independent use parent state tax allowance) option set on the IM Yes/No Options page.

**Exclude Tuition/Fee Deduction** 

Select to override the Exclude Tuition/Fee Deduction option set on the IM Yes/No Options page.

Flexible Spending Account for Health Care)

Include FSA for Health Care(Include Select to add Flexible Spending Account for Health Care funds to total untaxed income.

> If not selected, Flexible Spending Account for Health Care funds is excluded from total untaxed income.

**Include FSA for Dependent Care** 

Select to add Flexible Spending Account for Dependent Care funds to total untaxed income.

If not selected, Flexible Spending Account for Dependent Care funds is excluded from total untaxed income.

Include HSA for PreTax Contrib

Select to add Health Saving Account funds to total untaxed income.

If not selected, Health Saving Account funds are excluded from total untaxed income.

See Maintaining Institutional Financial Aid Applications.

See the College Board's INAS User Manual.

## **Overriding INAS Institutional Extension Options 2**

Access the INAS Institutional Extension 2 page (click the IM Extension 2 link on the INAS Institutional Extension 1 page).

#### Image: INAS Institutional Extension 2 page

This example illustrates the fields and controls on the INAS Institutional Extension 2 page. You can find definitions for the fields and controls later on this page.

NAS Institutional Extension 2		
Use Which EFC: Dependency Override: Limit Share of PC: Total Budget:	Inst W/Opt 🔻	
	STUDENT	PARENT
Calculate U.S. Tax:	CSS Rules 💌	CSS Rules 🔻
Override Imputation Of Home:	Reported 🔽	Reported 🔽
Override Imputation Of Assets:	No Projetn 💌	No Projetn 🔽
Use Parent AGI:		CSS Defit 🔽
Student Assets as Family Assets:	Separate 💌	

Use the INAS Institutional Extension 2 page to override options used to determine the student's total budget.

**Use Which EFC** Select a value to determine the institutional EFC displayed

on the Need Summary page and used in the Award Entry component. Your selection overrides the value selected on the

Global and Federal Options page.

**Dependency Override** Select either  $Ind\ Prof\ J$  (individual professional judgement)

or No (no override). INAS calculates a dependent student as

independent when Ind Prof J is selected.

**Limit Share of PC** Select from *Lowest, No, Ratio Bdg* (ratio budget), or *Sum of Bdg* 

(sum of budget).

Your selection overrides the value selected on the Minimum PC

Range page and the Budget Options page.

Calculate U.S. Tax Select to override the value selected for the Fed Tax Allwnc

Against Income field on the IM Tax/Assess & Parms page.

Override Imputation of Home Select from Alt Calc, Highest, Proj/Diff, Projected, or Reported

to override the value on the Home/Asset Projections page.

**Override Imputation of Assets** Select Combined or No Project to override the value on the

Asset Options page.

 Use Parent AGI (use parent adjusted gross income)
 Select a value to override the value selected for the Use Parent AGI field on the IM Tax/Assess & Parms page.

 Select how the parent AGI is represented from:
 CSS Deflt (CSS default)

 Use Cmptd (use computed)
 Use Rptd (use reported)

 Use TaxRtrn (use tax return)
 Use TaxRtrn (use tax return)

 Student Assets as Family Assets (student assets as family assets)
 Select a value to override the value selected for the Studnt Assets field on the IM Tax/Assess & Parms page.

## **Overriding INAS Institutional Extension Options 3**

Access the INAS Institutional Extension 3 page (click the Extension 3 link on the INAS Institutional Extension 1 page).

#### **Image: INAS Institutional Extension 3 page**

This example illustrates the fields and controls on the INAS Institutional Extension 3 page. You can find definitions for the fields and controls later on this page.

AS Institutional Extension 3		
!	STUDENT	PARENT
Adjusted Gross Income:		
Untaxed Income:		
Tax Paid:		
Estimated Tax:		
Cost of Living Allowance Index:		
Income Protection Allowance:		
Allowances		
Tuition:		
Medical/Dental:		
Employment:		
Federal Insurance Compensation:		
Income:		

Use the INAS Institutional Extension 3 page to override INAS global policy options for the given income, tax, and allowances.

**Adjusted Gross Income** Enter an amount to override the student or parent adjusted gross

income.

**Untaxed Income** Enter an amount to override the student or parent untaxed

income.

**Tax Paid** Enter an amount to override the value used in the Fed Tax

Allwnc Against Income (federal tax allowance against income)

on the IM Tax/Assess & Parms page.

**Estimated Tax** Enter an amount to override the estimated tax calculated by the

IM method.

**Cost of Living Allowance Index** Enter an amount to override the Adjust IPA/MMA Regional

COL (Income Protection Allowance/Monthly Maintenance Allowance Regional Cost of Living) value based on options set

on the IM Tax/Assess & Parms page.

**Income Protection Allowance** Enter an amount to override the Adjust IPA/MMA Regional

COL calculated based on options set on the IM Tax/Assess &

Parms page.

**Allowances** 

**Tuition** Enter an amount to override the Max Tuition Allowance (

maximum tuition allowance) per child on the IM Value Parms 1

page

Medical/Dental Enter an amount to override the % Unreimbursed Med/Dent

Expense (percent unreimbursed medical/dental expense) on the

IM Value Parms 1 page.

**Employment** Enter an amount to override % Employment Allowance (percent

employment allowance) and Max Employment Allowance (maximum employment allowance) on the IM Value Parms 1

page.

**Federal Insurance Compensation** Enter an amount to override the allowance calculated by IM.

**Income** Enter an amount to override allowance against income

calculated by IM.

## **Overriding INAS Institutional Extension Options 4**

Access the INAS Institutional Extension 4 page (click the Extension 4 link on the INAS Institutional Extension 1 page).

#### **Image: INAS Institutional Extension 4 page**

This example illustrates the fields and controls on the INAS Institutional Extension 4 page. You can find definitions for the fields and controls later on this page.

NAS Institutional Extension	4	
	STUDENT	PARENT
Local Tax - Percent:		
Cap Housing Value:		
Home Equity Cap Factor		
Housing Multiplier Override:		
Asset Assessment Percent:		
Local Tax:		
Other Asset:		
Minimum Asset:		
Asset Allowance:		
Minimum Income:		
Number In College:		
Allow Parents In College:		

Use the INAS Institutional Extension 4 page to override global policy options.

Local Tax — Percent	Enter an amount to override the amount calculated by IM.	
Cap Housing Value	Enter an amount to override the value selected for the Home Cap field on the Home/Asset Projections page.	
Home Equity Cap Factor	Enter an amount to override the value selected for the Home Equity Cap Factor field on the Home/Asset Projections page	
Housing Multiplier Override	Enter an amount to override the delivered housing multiplier table value that projects home equity.	
Asset Assessment Percent	Enter an amount to override the value selected for the Asset Assessment Rate field on the Home/Asset Projections page	
Local Tax	Enter an amount to override amount calculated by IM.	

Other Asset

Enter an amount to add to calculated assets.

Minimum Asset

Enter an amount to override Minimum Contribution from Asset on the IM Value Parms 1 page.

Asset Allowance

Enter an amount to offset discretionary net worth calculated by IM.

Minimum Income

Enter an amount to override the Minimum SC or PC values from the Minimum SC Income and Minimum PC Range pages.

**Number in College** Enter a number to override the number of students in college.

**Allow Parents in College** Enter an amount to allow parents in college.

## **Overriding INAS Institutional Extension Options 5**

Access the INAS Institutional Extension 5 page (click the Extension 5 link on the INAS Institutional Extension 1 page).

#### **Image: INAS Institutional Extension 5 page**

This example illustrates the fields and controls on the INAS Institutional Extension 5 page. You can find definitions for the fields and controls later on this page.

INAS Institutional Extension 5		
	STUDENT	PARENT
Institutional		
Percent to Increase Prior Year's Contribution:		
Prior Year's Contribution:		
Income Assessment Percent:		
Add Percent of IRA/KEOGH:		
Use Non-Custodial Parent Contribution:		
Estimated Federal Methodology		
Number In Household:		
Number in College:		
Use Projected Year Income:		

Use the INAS Institutional Extension 5 page to override INAS global policy options for family factors such as past contributions.

#### Institutional

Percent to Increase Prior Year's Contribution

Enter an amount to override increase last year SC (or PC) on the IM Value Parms 1 page.

**Prior Year's Contribution** Enter the prior year's contribution for use with the Percent to

Increase Prior Year's Contribution option.

**Income Assessment Percent**Enter an amount to override Use 70% Income Assmnt for Ind or

Income Assmnt Rate for Dep from the IM Tax/Assess & Parms

page.

Add Percent of IRA/KEOGH Enter an amount to override the value in the % Of Stdnt IRA

Include In NW field from the IM Value Parms 1 page.

**Use Non Custodial Parent** 

Contribution

Select to override the value entered on Add Non Custodial PC to PC on the IM Yes/No Options page. Enter a value in the accompanying field if you want to override and use an amount

other than the self reported value.

### **Estimated Federal Methodology**

**Number In Household** Enter an amount to override amount calculated by EFM.

**Number In College** Enter an amount to override amount calculated by EFM.

**Use Projected Year Income**Select to override the value entered in the Use Projected Year

Income field on the EFM Yes/No Options page.

# **Overriding Expected Family Contribution (EFC)**

The system displays the override at the parent and student contribution level. Overriding EFC is the same for both FM and IM

This section discusses how to:

- Access federal EFC overrides.
- Use the federal EFC override function.
- Access institutional EFC overrides.
- Use the institutional EFC override function.

# Pages Used to Override and View EFC

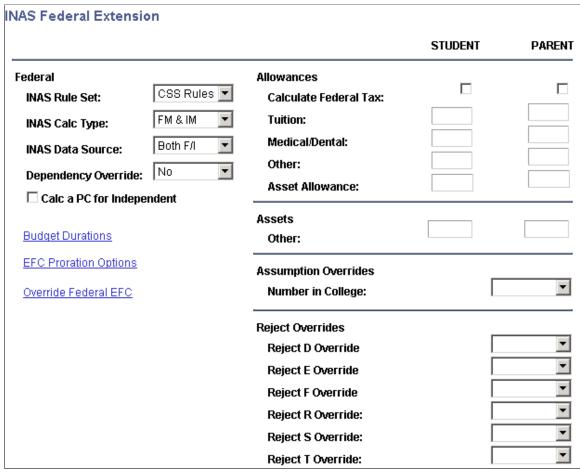
Page Name	Definition Name	Navigation	Usage
INAS Federal Extension	INAS_FED_EXTnn_SEC	Click the FM link on any tab of the Correct 20nn-20nn ISIR records component.  Click the FM link on the Student Data, Parent Data, Miscellaneous Data, or Computation Data page (Financial Aid, Institutional Application 20nn-20nn, Maintain Application 20nn-20nn).  Click the Federal Extension link on the Student Income/Assets, Student Information, Parent Income/Assets, Parent Information, or Overrides	Override INAS global policy options.
INAS Federal Extension EFC Override	INAS_FEDEX_EFC_SEC	page (Financial Aid, Federal Application Data, Simulate 20nn-20nn FM INAS).  Click the Override Federal EFC link on the INAS Federal	Override EFC components for academic and non-standard
Override		Extension page.	award periods.
INAS Institutional Extension 1	INAS_PROF_EXT1_Snn	Click the IM link on any tab of the Correct 20nn-20nn ISIR records component.  Click the IM link on the Student Data, Parent Data, Miscellaneous Data, or Computation Data page (Financial Aid, Institutional Application 20nn-20nn, Maintain Application 20nn-20nn).	Override INAS global policy options.
Institutional EFC Override	INAS_PROF_EFC_SEC	Click the Override Institutional EFC link on the INAS Institutional Extension 1 page.	Override EFC components for academic and non-standard award periods

## **Accessing Federal EFC Overrides**

Access the INAS Federal Extension page (click the FM link on the EFC\DB Matches\Corr page).

#### **Image: INAS Federal Extension page**

This example illustrates the fields and controls on the INAS Federal Extension page. You can find definitions for the fields and controls later on this page.



Use the Override Federal EFC link on this page to override the academic or non-standard parent contribution or student contribution.

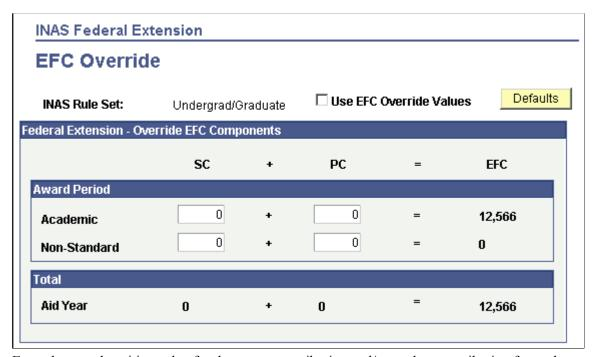
**Note:** You must select an INAS Rule Set before setting the budget duration and overriding the EFC. When creating an extension record, you must always select an INAS Rule Set. Failing to do so affects your expected results.

## **Using the Federal EFC Override Function**

Access the INAS Federal Extension EFC Override page (click the Override Federal EFC link on the INAS Federal Extension page).

#### Image: INAS Federal Extension EFC Override page

This example illustrates the fields and controls on the INAS Federal Extension EFC Override page. You can find definitions for the fields and controls later on this page.



Enter the actual positive value for the parent contribution and/or student contribution for each award period.

The system displays an override indicator when you override the student contribution, the parent contribution or both. It appears as an O next to the affected contributions.

Use EFC Override Values	Select this check box and call INAS for	r the system to use your

override values. If you want to use actual calculated values,

clear the check box and call INAS.

**Defaults** Click the Defaults button to reset the student contribution and

parent contribution to current values from STD\_AWD\_PER. If you have already calculated INAS using overridden values, those same values are returned when you click the Defaults button. To retrieve calculated values as the default, clear the Use EFC Override Values check box, call INAS, return to this page,

and click the Defaults button.

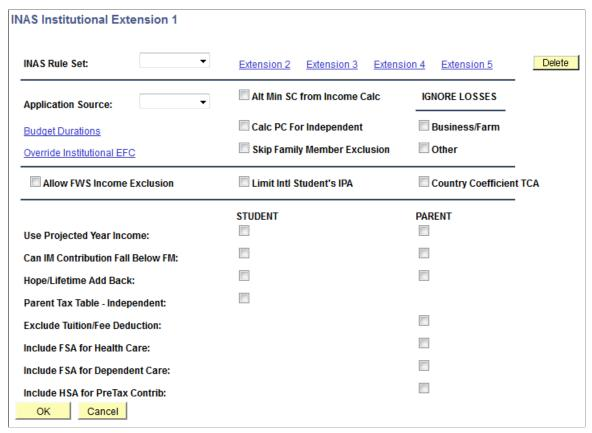
**Note:** Ensure that the budget duration set in global policy options or at the extension level supports the EFC overrides being established for the award period. Warning messages appear if you create overrides for an award period that is not supported by the budget duration.

## **Accessing Institutional EFC Overrides**

Access the INAS Institutional Extension 1 page.

#### **Image: INAS Institutional Extension 1 page**

This example illustrates the fields and controls on the INAS Institutional Extension 1 page. You can find definitions for the fields and controls later on this page.



Use the Override Institutional EFC link on this page to override the academic or non-standard parent contribution or student contribution.

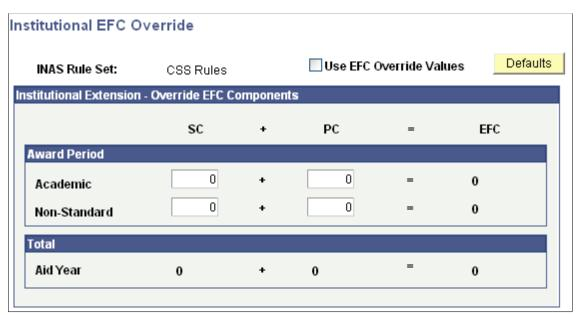
**Note:** You must select an INAS Rule Set before setting the budget duration and overriding the EFC. When creating an extension record, you must always select an INAS Rule Set. Failing to do so affects your expected results.

## **Using the Institutional EFC Override Function**

Access the Institutional EFC Override page (click the Override Institutional EFC link on the INAS Institutional Extension 1 page).

### Image: Institutional EFC Override page

This example illustrates the fields and controls on the Institutional EFC Override page. You can find definitions for the fields and controls later on this page.



**Use EFC Override Values** 

Select this check box and call INAS for the system to use your override values. If you want to use actual calculated values, clear the check box and call INAS

## **Using Estimated FM EFC Values**

The Financial Aid system stores the estimated FM EFC, which is calculated using institutional application data, for awarding federal funds when only institutional data is available. The system stores and displays the estimated FM EFC only when no ISIR exists for the student. As soon as you load an ISIR for the student and call INAS, the estimated FM EFC is replaced by the EFC from the ISIR.

**Note:** The system does not consider the status of the ISIR before replacing the estimated FM EFC; it replaces the estimated values with the EFC value from the ISIR after INAS is called.

When in use, the estimated FM EFC populates all FM EFC fields on all pages in the system. The system does not display any visual cue to indicate that the value is an estimate. You need to know whether a student has an ISIR loaded to determine whether the value that appears is an estimated FM EFC or an actual FM EFC.

## **Using INAS Simulation**

The INAS simulation functions as a worksheet for financial aid staff to create different need analysis scenarios before submitting the changes to ISIR Corrections. The INAS Simulation process retrieves information from the ISIR Correction pages and INAS Federal Extension page. You can create or change existing federal extension data or global policy option data in simulation depending on your processing requirements.

This section provides an overview of the steps for INAS simulation and discusses how to:

- Work with student income and assets.
- Override the INAS global policy options at the student level.
- Work with student information.
- Work with parent income and assets.
- Work with parent information.
- · Work with assumption overrides.

## **Understanding the Steps for INAS Simulation**

Use the INAS Simulation process to select records with an ISIR to simulate INAS calculations. Then commit changes to ISIR tables when complete.

1. Click the Get Fed Data button on the page you are using.

The latest ISIR information is retrieved and placed in the INAS Simulation tables. You should refresh the INAS Simulation table with the latest data because data from a prior session might remain in the table.

2. Modify fields to affect the INAS calculation, invoke overrides, or both.

You can also override global policy options at the student level, by clicking the Fed Ext button from any page in this component. Unless an extension record already exists in ISIR, the default values that you defined in the INAS Local Global Options page display on the Federal Extension page when you select a Rule Set

- 3. When you complete your changes, click the INAS calculate button. The system displays the results of the EFC after a successful completion of INAS simulation.
- 4. Repeat steps 2 and 3 as needed. To refresh the worksheet, repeat Step 1.
- 5. Click the Use Simulated Data button to use the calculated data for Need Analysis.

If you confirm that you want to perform the operation, the system inserts a new row in all of the ISIR Tables and any field that was changed is processed as follows:

- a. Sent to the Audit Table for history.
- b. Included in the ISIR Correction process.

c. Used to recalculate need.

**Note:** You cannot apply changes to any student whose ISIR is rejected.

## **Pages Used for INAS Simulation**

**Note:** The navigation paths for the pages listed in the following page introduction table are for aid year 20nn-20nn. Oracle supports access for three active aid years.

Page Name	Definition Name	Navigation	Usage
Student Income/Assets	INAS_SIM_STU1_nn	Financial Aid, Federal Application Data, Simulate 20nn-20nn FM INAS, Student Income/Assets	View or update fields from ISIR Corrections to perform an INAS calculation.
INAS Simulation Federal Extension	INAS_SIM_FEDEX_Snn	Click the Federal Extension link on the Student Income/ Assets page.	Override the INAS global policy options at the student level.
INAS Simulation Budget Durations	INAS_SIMEX_DUR_SEC	Click the Budget Durations link on the INAS Simulation Federal Extension page.	Override INAS global policy options for federal academic and non-standard budget duration.
INAS Simulation EFC Proration Options	INAS_SIMEX_PRO_SEC	Click the EFC Proration Options link on the INAS Simulation Federal Extension page.	Override proration options for academic and non-standard months.
INAS Simulation EFC Override	INAS_SIMEX_EFC_SEC	Click the EFC Override link on the INAS Simulation Federal Extension page.	Override EFC components for academic and non-standard award periods.
Student Information	INAS_SIM_STU2_nn	Financial Aid, Federal Application Data, Simulate 20nn-20nn FM INAS, Student Information	View or update fields from ISIR Corrections to perform an INAS calculation.
Parent Income/Assets	INAS_SIM_PAR1_nn	Financial Aid, Federal Application Data, Simulate 20nn-20nn FM INAS, Parent Income/Assets	View or update fields from ISIR Corrections to perform an INAS calculation.
Parent Information	INAS_SIM_PAR2_nn	Financial Aid, Federal Application Data, Simulate 20nn-20nn FM INAS, Parent Information	View or update fields from ISIR Corrections to perform an INAS calculation.
Overrides	INAS_SIM_OVRD_nn	Financial Aid, Federal Application Data, Simulate 20nn-20nn FM INAS, Overrides	View or update fields from ISIR Corrections to perform an INAS calculation. Set Dependency Override and Correction Status.

### **Common Page Elements for the INAS Simulation Component**

The following elements appear on the Student/Income Assets page, Student Information page, Parent Income/Assets page and Overrides page.

Get Federal Data

Click this button to copy the student's latest ISIR data from the

Federal Extension record to this page.

**INAS** Click this button to invoke a Remote Function Call of the INAS

calculation.

**Use Simulated Data**Click this button to move the simulated data into production.

**Federal Extension** Click this link to access the INAS Simulation Federal Extension

page and make changes to an existing extension or override the

INAS Global Policy Options at the student level.

**Need Summary** Click this link to view a student's need summary. Need summary

information reflects only current values. New data that you have calculated is not reflected on Need Summary pages until you click the Use Simulated Data button, refresh the page and click

Get Fed Data again.

Monthly EFC Click this link to access the INAS Simulation Monthly EFC

page to view the INAS calculated monthly EFC for months 1-8

and 10-12.

Formula Type Displays the formula type used in the INAS calculation. When

you click the Get Federal Data button, the system populates the ISIR formula type on record and updates the formula type when

INAS is called.

**Primary EFC:** Displays the 9-month EFC. When you click the Get Fed Data

button, the system populates the ISIR Primary EFC on record

and updates the Primary EFC when INAS is called.

**Prorated EFC:** Displays the 9-month or other than 9-month EFC. When you

click the Get Fed Data button, the system populates the ISIR Prorated EFC on record and updates the Prorated EFC when

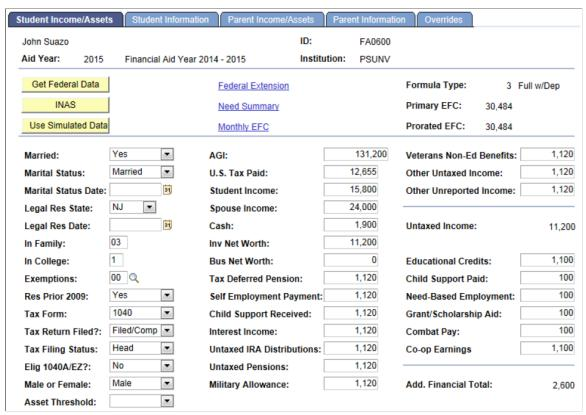
INAS is called.

## **Working with Student Income and Assets**

Access the Student Income/Assets page (Financial Aid, Federal Application Data, Simulate 20nn-20nn FM INAS, Student Income/Assets).

#### Image: Student Income/Assets page

This example illustrates the fields and controls on the Student Income/Assets page.



ISIR edits are not used in the simulation pages. Changes used should not conflict with data in ISIR corrections.

## Overriding the INAS global policy Options at the Student Level

Access the INAS Simulation Federal Extension page (click the Federal Extension link on the Student Income/Assets page).

#### Image: INAS Simulation Federal Extension page

This example illustrates the fields and controls on the INAS Simulation Federal Extension page. You can find definitions for the fields and controls later on this page.

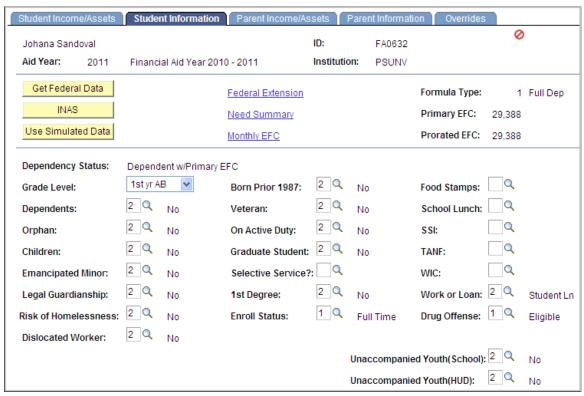
INAS Simulation							
Federal Extension	1						
Federal  INAS Rule Set:  INAS Calc Type:	Igrad/Grad  M & IM  oth F/I	Allowances Calculate Federal Tax: Tuition: Medical/Dental: Other: Asset Allowance:  Assets Other: Assumption Overrides Number in College: Reject Overrides Reject D Override: Reject E Override:	STUDENT	PARENT	Delete		
Budget Durations		Reject F Override: Reject R Override: Reject S Override: Reject T Override: Click this link to page. You can er			_		
		rules allow whol allocation for the a 9-month EFC period, and no E period.	e numbers of budget duration is calculated	nly for budget of ation is greater I and used in th	duration. If the to than 12 months, e academic awar		
EFC Proration Option	ns	Click this link to Options page to					
Override Federal EFC	C	page to override	the academi	c or non-standa	Options page to determine how to prorate EFC.  Click this link to access the INAS Simulation EFC Override page to override the academic or non-standard parent contribution or student contribution.		

## **Working with Student Information**

Access the Student Information page (Financial Aid, Federal Application Data, Simulate 20nn-20nn FM INAS, Student Information).

#### **Image: Student Information page**

This example illustrates the fields and controls on the Student Information page. You can find definitions for the fields and controls later on this page.



**Grade Level** Select from:

*1st yr AB* (attended before)

*1st yr GP* (graduate professional)

*1st yr NA* (never attended)

2nd yr Sph (sophomore)

3rd yr Jnr (junior)

4th yr Snr (senior)

5th yr UG (undergraduate)

Grad/Prof + (graduate/professional beyond 1<sup>st</sup> year)

#### Field Name Abbreviations and Explanations

On Active Duty (active duty status for US Armed Forces)

School Lunch (free or reduced price lunch)

SSI (Supplemental Security Income)

TANF (Temporary Assistance for Needy Families)

WIC (Women, Infants and Children)

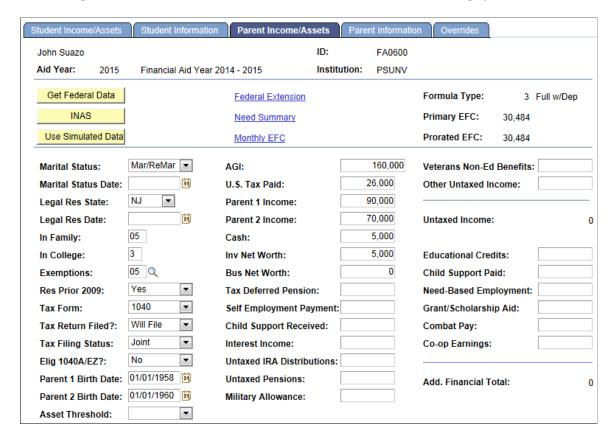
Unaccompanied Youth(HUD) (Unaccompanied Youth(Housing and Urban Development)

## **Working with Parent Income and Assets**

Access the Parent Income/Assets page (Financial Aid, Federal Application Data, Simulate 20nn-20nn FM INAS, Parent Income/Assets).

#### Image: Parent Income/Assets page

This example illustrates the fields and controls on the Parent Income/Assets page.



## **Working with Parent Information**

Access the Parent Information page (Financial Aid, Federal Application Data, Simulate 20nn-20nn FM INAS, Parent Information).

#### **Image: Parent Information page**

This example illustrates the fields and controls on the Parent Information page. You can find definitions for the fields and controls later on this page.



## Field Name Abbreviations and Explanations

School Lunch (free or reduced price lunch)

SSI (Supplemental Security Income)

TANF (Temporary Assistance for Needy Families)

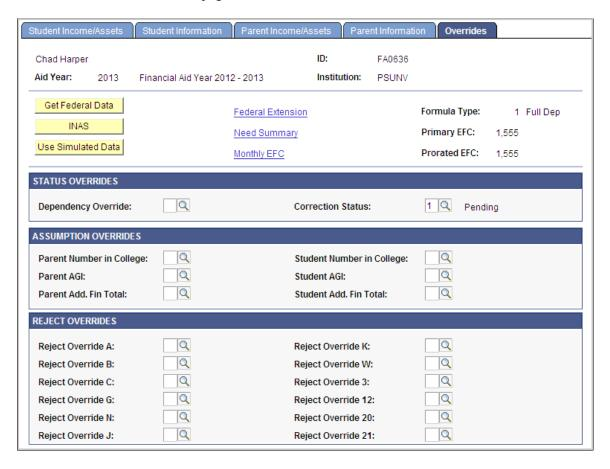
WIC (Women, Infants and Children)

## **Working with Assumption Overrides**

Access the Overrides page (Financial Aid, Federal Application Data, Simulate 20nn-20nn FM INAS, Overrides).

#### **Image: Overrides page**

This example illustrates the fields and controls on the Overrides page. You can find definitions for the fields and controls later on this page.



#### STATUS OVERRIDES

**Dependency Override:** Values include:

- 1: Dependent to Independent. You can select this value.
- 2: Cancel Dep Override Corr Only. You can select this value.
- 3: Override Failed. The correction process sets this value.

**Correction Status:** Values include:

- 1: Correction(s) Pending. You can select this value.
- 2: Send Correction(s). You can select this value.
- 3: Correction(s) Sent. The correction process sets this value.

4: Correction(s) Accepted. The correction process sets this value.

5: Corrections Rejected. The correction process sets this value.

6: Do Not Send Correction(s). You can select this value.

#### **ASSUMPTION OVERRIDES**

Parent Number In College Select 1:Yes.

Parent AGI (parent adjusted gross

income)

Select 1:Yes.

Parent WKC Assumed Zero (parent Se

income from worksheet C assumed 0)

Select 1:Yes.

Student Number In college

Student AGI (student adjusted gross

income)

Select 1:Yes.

Select 1:Yes.

Student WKC Assumed Zero (student Select 1:Yes.

income from worksheet C assumed 0)

#### **REJECT OVERRIDES**

Select 1: Yes to override a listed reject.

## **Using INAS Batch Calculations**

This section discusses how to calculate INAS in batch based on the policy options at your institution.

## Page Used to Make INAS Batch Calculations

Page Name	Definition Name	Navigation	Usage
Batch INAS Calculation	RUNCTL_FAPINCLC	Financial Aid, File Management, INAS Batch Calculation, Batch INAS Calculation	Calculate INAS in batch based on policy options.

## Calculating the INAS in Batch

Access the Batch INAS Calculation page (Financial Aid, File Management, INAS Batch Calculation, Batch INAS Calculation).

#### **Image: Batch INAS Calculation**

This example illustrates the fields and controls on the Batch INAS Calculation. You can find definitions for the fields and controls later on this page.



The FAPINCLC batch calculation process is the same process as the online calculation. You can run INAS batch calculations automatically after each ISIR data load or as a separate use controlled process. Records loaded into the INAS CALC RECS table are selected for processing.

With the delivery of IM each year, the Application Type value is limited to Profile. After FM is delivered, values of Both Federal & Profile and Federal are available as additional processing options.

#### **Application Type**

Select the application type to run INAS batch calculations from these options:

B: Both Federal and Profile

F: Federal

P: Profile

requests)

Clear Calc Requests (clear calculation If you select Y, the files are removed from the table after the batch calculation. You cannot run batch INAS on these files again unless they are added to INAS CALC RECS by loading new ISIR files with the appropriate data load parameters, or by using population update.

# **Viewing Federal EFC Information**

This section discusses how to review Federal EFC summary information.

## Pages Used to Review Federal EFC Information

**Note:** The system always makes available the three most recent Aid Year versions of the View FM EFC Detail component.

Page Name	Definition Name	Navigation	Usage
Federal EFC Summary	ISIR_FM_SUMRY_nn	Financial Aid, Federal Application Data, View 20nn-20nn FM EFC Detail, Federal EFC Summary	Review information about a student's federal EFC ( expected family contribution).
ISIR Information	ISIR_INFO_SMRY_SEC	Click the ISIR Information Summary link on the Federal EFC Summary inquiry page.	View ISIR summary information for this student.
Assumption Detail	STDNT_FM_ASMP_SEC	Click the Assumption Detail link on the Federal EFC Summary inquiry page.	View a long description of any assumption the system is using in the INAS calculation.
Total Income Detail	ISIR_TI_SEC	Click the Total Income Detail link on the Federal EFC Summary inquiry page.	View total income information. Total income is the difference between taxable income, untaxed income, and adjustments to income.
Total Allowances Detail	ISIR_TA_SEC	Click the Total Allowances Detail link on the Federal EFC Summary inquiry page.	View allowances to income. Taxes paid, Income Protection and Employment allowances are displayed.
Available Income Detail	ISIR_AI_SEC	Click the Available Income Detail link on the Federal EFC Summary inquiry page.	View available income information for the student. Available income is total income less total allowances.
Total Parent Contribution Detail	ISIR_PC_SEC_nn	Click the Total Parent Contribution Detail link on the Federal EFC Summary inquiry page.	View total parent contribution information for this student, including Available Income, Contribution from Assets, Adjustments to Available Income, the Total Parent Contribution, Number in College, and Calculated Parent Contribution. This page is available only if the student is a dependent and provides parent income and asset information.

Page Name	Definition Name	Navigation	Usage
Total Student Contribution Detail	ISIR_SC_SEC_nn	Click the Total Student Contribution Detail link on the Federal EFC Summary inquiry page.	View total student contribution. This page displays the Total Student Contribution, Number in College, Student Income Contribution, Student Asset Contribution, and Calculated Student Contribution.
Prorated EFC Detail	ISIR_EFC_SEC_nn	Click the Prorated EFC Detail link on the Federal EFC Summary inquiry page.	View information about the prorated EFC for the student. The page displays Parent Contribution (if applicable), Student Income Contribution, Student Asset Contribution, the Prorated EFC, and the Calculated EFC. The prorated EFC reflects enrollment for 9 months or other than 9 months depending on the budget duration.

## **Reviewing Federal EFC Summary Information**

Access the Federal EFC Summary page (Financial Aid, Federal Application Data, View 20nn-20nn FM EFC Detail, Federal EFC Summary).

### **Image: Federal EFC Summary page**

This example illustrates the fields and controls on the Federal EFC Summary page.



From this page, select links to all detail pages for the students' EFC for a specified aid year. The system supports three active aid years.

For Total Student Contribution, *N/A* is displayed to more closely align interim calculation results with Software Developer Specifications for Independent Students without Dependents (formula 2 and 5 students).

## **Viewing Institutional EFC Information**

This section provides an overview of institutional EFC calculations and discusses how to review an institutional EFC summary.

## **Understanding Institutional EFC Calculations**

The following methodologies are used to calculate both parent and student contributions shown on the Institutional EFC Summary page:

- Estimated federal methodology (EFM) uses the federal methodology provided by the College Board to calculate an estimated federal contribution.
- Base Institutional Methodology (IM) uses the institutional methodology provided by the College Board.
- IM with Options uses the IM provided by the College Board and can reflect override options that you set up.

## Pages Used to View Institutional EFC

**Note:** The system always makes available the three most recent Aid Year versions of the View IM EFC Detail component.

Page Name	Definition Name	Navigation	Usage
Institutional EFC Summary	INST_INAS_SMRY_nn	Financial Aid, Institutional Application Data, View 20nn-20nn IM EFC Detail, Institutional EFC Summary	Review information about a student's Institutional EFC (expected family contribution). From this page, access detailed information for each calculated amount.
Institutional Assumption Detail	STDNT_IM_ASMP_SEC	Click the IM Assumptions link on the Institutional EFC Summary Detail page.	View the institutional assumptions that apply to a student. INAS IM Assumption Codes are defined by the College Board and are delivered with the Financial Aid system. An assumption is an assumed response to a question that is left blank or to a response that was inconsistent with the guidelines.

Page Name	Definition Name	Navigation	Usage
Total Income Detail Parent Contribution IM and IM w/ Options	INST_PIM_TI_SEC_nn INST_PIM_TIO_SECnn	Click the Total Income Detail link on the Institutional EFC Summary Detail page.	View total income information for parents calculated using institutional methodology. Total Income is the difference between the combination of taxable income, untaxed income and adjustments to income on earned income.
Total Income Detail Parent Contribution - EFM	INST_PFM_TI_SEC_nn	Click the Total Income Detail link on the Institutional EFC Summary Detail page.	View total income information for parents using estimated federal methodology. Total Income is the difference between the combination of taxable income, untaxed income, and income adjustments on earned income.
Total Income Detail Student Contribution - IM, IM w/ Options	INST_SIM_TI_SEC_nn INST_SIM_TIO_SECnn	Click the Total Income Detail link on the Institutional EFC Summary Detail page.	View total income information for the student using institutional methodology. Total Income is the difference between the combination of taxable income, untaxed income, and income adjustments on earned income.
Total Income Detail Student Contribution – EFM	INST_SFM_TI_SEC_nn	Click the Total Income Detail link on the Institutional EFC Summary Detail page.	View total income information for the student using estimated federal methodology. Total Income is the difference between the combination of taxable income, untaxed income, and income adjustments on earned income.
Available Income Detail Parent Contribution – IM, IM w/Options	INST_PIM_AI_SEC_nn INST_PIM_AIO_SECnn	Click the Available Income Detail link on the Institutional EFC Summary Detail page.	View information about parents' contribution using institutional methodology. The system displays allowances for taxes, medical/dental expenses, tuition, and other allowances, such as income protection allowance (IPA). Total Allowances is the sum of these allowances. Available Income is the Total Income, shown on the Total Income page, less the Total Allowances.

Page Name	Definition Name	Navigation	Usage
Available Income Detail Parent Contribution - EFM	INST_PFM_AI_SEC_nn	Click the Available Income Detail link on the Institutional EFC Summary Detail page.	View information about parent's contribution using estimated federal methodology. The system displays allowances for taxes, medical/dental expenses, tuition, and other allowances, such as income protection allowance (IPA). Total Allowances is the sum of these allowances. Available Income is the Total Income, shown on the Total Income page, less the Total Allowances.
Available Income Detail Student Contribution – IM, IM w/Options	INST_SIM_AI_SEC_nn INST_SIM_AIO_SECnn	Click the Available Income Detail link on the Institutional EFC Summary Detail page.	View information about student contribution using your institutional methodology. The system displays allowances for taxes, medical/dental expenses, tuition, and other allowances, such as income protection allowance/monthly maintenance allowance (IPA/MMA). Total Allowances is the sum of these allowances. Available Income is the Total Income, shown on the Total Income page, less the Total Allowances.
Available Income Detail Student EFM	INST_SFM_AI_SEC_nn	Click the Available Income Detail link on the Institutional EFC Summary Detail page.	View information about student contribution using estimated federal methodology. The system displays allowances for taxes, medical/dental expenses, tuition, and other allowances, such as income protection allowance (IPA). Total Allowances is the sum of these allowances. Available Income is the Total Income, shown on the Total Income page, less the Total Allowances.
Net Worth Detail Parent Contribution IM, IM w/ Options	INST_PIM_NW_SECnn INST_PIM_NWO_SEC_nn	Click the Net Worth Detail link for Parent Contribution, on the Institutional EFC Summary Detail page.	View detail information about the parents' net worth, the total assets calculated by IM.
Net Worth Detail Parent Contribution – EFM	INST_PFM_NW_SEC_nn	Click the Net Worth Detail link for Parent Contribution, on the Institutional EFC Summary Detail page.	View detail information about parent's net worth, the total assets calculated by EFM.

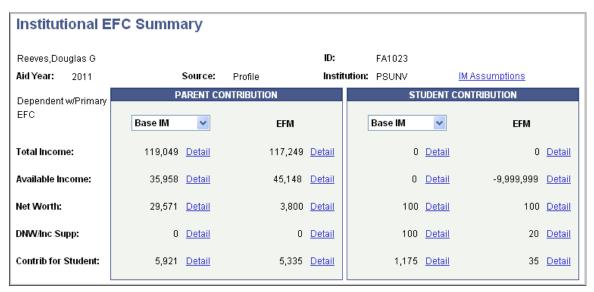
Page Name	Definition Name	Navigation	Usage
Net Worth Detail Student Contribution - IM, IM w/ Options	INST_SIM_NW_SEC_nn INST_SIM_NWO_SECnn	Click the Net Worth Detail link for Student Contribution, on the Institutional EFC Summary Detail page.	View detail information about student's net worth, the total assets calculated by IM.
Net Worth Student Contribution – EFM	INST_SFM_NW_SEC_nn	Click the Net Worth Detail link on the Institutional EFC Summary Detail page.	View information about student's net worth, the total assets calculated by EFM.
Discretionary Net Worth Income Supplement Detail Parent Contribution - IM, IM w/Options	INST_PIM_DN_SEC_nn INST_PIM_DNO_SECnn	Click the Discretionary Net Worth/Income Supplement Detail link on the Institutional EFC Summary Detail page.	View information on calculated allowances to offset net worth for the parent using institutional methodology.
Discretionary Net Worth Income Supplement Detail Parent Contribution – EFM	INST_PFM_IS_SEC_nn	Click the Discretionary Net Worth/Income Supplement Detail link on the Institutional EFC Summary Detail page.	View information on calculated allowances to offset net worth for the parent using estimated federal methodology.
Discretionary Net Worth Income Supplement Detail Student Contribution – IM, IM w/Options	INST_SIM_DN_SEC_nn INST_SIM_DNO_SECnn	Click the Discretionary Net Worth/Income Supplement Detail link on the Institutional EFC Summary Detail page.	View information on calculated allowances to offset net worth for the student using institutional methodology.
Discretionary Net Worth Income Supplement Detail Student Contribution – EFM	INST_SFM_IS_SEC_nn	Click theDiscretionary Net Worth/Income Supplement Detail link on the Institutional EFC Summary Detail page.	View information on calculated allowances to offset net worth for the student using estimated federal methodology.
Contribution for Student Detail Parent Contribution – IM, IM w/Options	INST_PIM_TC_SEC_nn INST_PIM_TCO_SECnn	Click the Contribution for Student Detail link on the Institutional EFC Summary Detail page.	View information about the parent contribution for the student using institutional methodology.
Contribution for Student Detail Parent Contribution – EFM	INST_PFM_TC_SEC_nn	Click the Contribution for Student Detail link on the Institutional EFC Summary Detail page.	View information about the parent contribution for the student using federal methodology.
Contribution for Student Detail Student Contribution – IM, IM w/Options	INST_SIM_TC_SEC_nn INST_SIM_TCO_SECnn	Click the Contribution for Student Detail link on the Institutional EFC Summary Detail page.	View information about student contribution using institutional methodology.
Contribution for Student Detail Student Contribution – EFM	INST_SFM_TC_SEC_nn	Click the Contribution for Student Detail link on the Institutional EFC Summary Detail page.	View information about student contribution using estimated federal methodology.

### **Reviewing an Institutional EFC Summary**

Access the Institutional EFC Summary page (Financial Aid, Institutional Application Data, View 20nn-20nn IM EFC Detail, Institutional EFC Summary).

#### Image: Institutional EFC Summary page

This example illustrates the fields and controls on the Institutional EFC Summary page. You can find definitions for the fields and controls later on this page.



The system displays the Total Income, Available Income, Net Worth, DNW/Inc Supp (Discretionary Net Worth/Income Supplement), and Contribution for Student for both parent and student contribution for the selected student, application source, and aid year.

Click the IM Assumptions link to access the Institutional Assumption Detail page, which describes any INAS assumptions that apply to the student.

Click the Detail links to access detailed information for each displayed amount.

See <u>Reviewing INAS Assumption Codes</u>.

#### **Parent Contribution**

EFM totals are always displayed. Select either basic IM or IM with options.

Base IM Uses the institutional methodology provided by the College

Board

IM w/Options Uses the institutional methodology provided by the College

Board and reflects override options set up by your institution.

**EFM** (estimated federal methodology) Uses the federal methodology formula provided by the College

Board to calculate an estimated federal parent contribution.

#### **Student Contribution**

EFM totals are always displayed. Select Base IM or IM with Options.

Base IM Uses the institutional methodology provided by the College

Board.

IM w/Options Uses the institutional methodology provided by the College

Board and reflects override options set up by your institution.

**EFM** (estimated federal methodology) Uses the federal methodology formula provided by the College

Board to calculate an estimated federal student contribution.

# **Reviewing Need Summary**

This section discusses how to view need summary information.

## **Pages to View Need Summary**

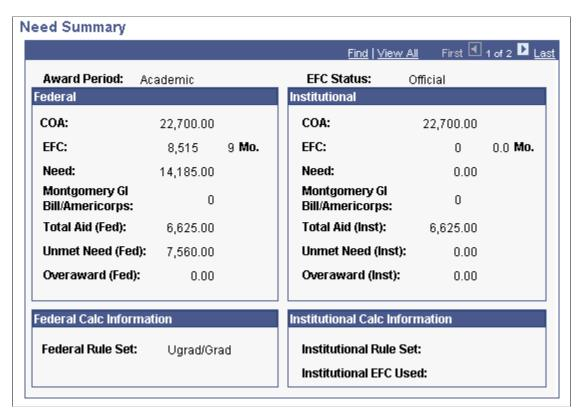
Page Name	Definition Name	Navigation	Usage
Need Summary	NEED_SUMMARY_SEC	Click the Need Summary link on any tab of the Correct 20nn-20nn ISIR records component.	View the award period and EFC status for both the Federal and Institutional cost of attendance, expected family contribution, need, GI bill, total aid, unmet need, and aid overaward.

## **Viewing Need Summary Information**

Access the Need Summary page (click the Need Summary link on any tab of the Correct 20nn-20nn ISIR records component.

#### Image: Need Summary page

This example illustrates the fields and controls on the Need Summary page.



## **Reviewing INAS Assumption Codes**

To set up INAS Assumptions Codes, use the INAS Assumption Codes component (INAS ASMPTN CODES).

This section discusses how to:

- Review INAS FM assumption codes.
- Review INAS IM assumption codes.

## **Pages Used to Review INAS Assumption Codes**

Page Name	Definition Name	Navigation	Usage
INAS FM Assumption Codes	INAS_FM_ASMPTN	Set Up SACR, Product Related, Financial Aid, Application Processing, INAS Assumption Codes, INAS FM Assumption Codes	Review assumption codes regarding federal application information. INAS FM assumption codes are provided by the College Board and are based on CPS (central processing system) and delivered with the Financial Aid system.
INAS IM Assumption Codes	INAS_IM_ASMPTN	Set Up SACR, Product Related, Financial Aid, Application Processing, INAS Assumption Codes, INAS IM Assumption Codes	Review assumption codes regarding institutional application information. INAS IM assumption codes are provided by the College Board and are delivered with the Financial Aid system.

## **Reviewing INAS FM Assumption Codes**

Access the INAS FM Assumption Codes page (Set Up SACR, Product Related, Financial Aid, Application Processing, INAS Assumption Codes, INAS FM Assumption Codes).

### **Image: INAS FM Assumption Codes page**

This example illustrates the fields and controls on the INAS FM Assumption Codes page.



Use this page to review the FM assumption code defined by INAS for the aid year.

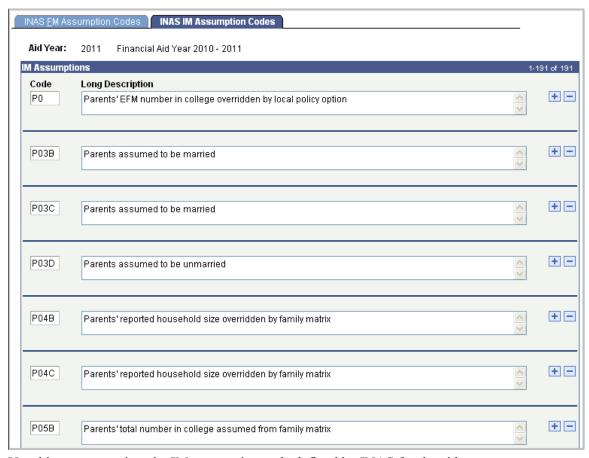
With the delivery of IM each year, the IM Assumption Code values are available. After FM is delivered, the FM Assumption Code values are available.

## **Reviewing INAS IM Assumption Codes**

Access the INAS IM Assumption Codes page (Set Up SACR, Product Related, Financial Aid, Application Processing, INAS Assumption Codes, INAS IM Assumption Codes).

### **Image: INAS IM Assumption Codes page**

This example illustrates the fields and controls on the INAS IM Assumption Codes page.



Use this page to review the IM assumption code defined by INAS for the aid year.