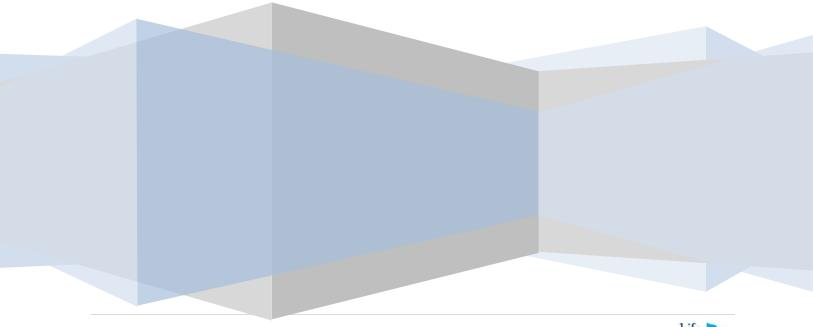
# **Life Saving Victoria**

# **Swimming Pool Signage Options**

2014-15



Aquatic Risk Service Life Saving Victoria



#### General notes on pool safety

1. Shallow water: A water depth 1.2m or less is considered as shallow by the GSPO.

2. Gradient change / drop off: A pool floor gradient greater (steeper) than 1:14 is considered a 'drop off'.

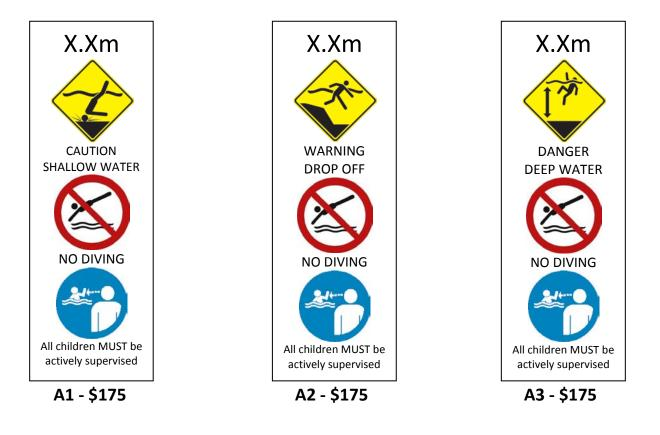
3. Deep water: Shallow water is 1.2m or less, deep water is subsequently anything over 1.2m.

4. No diving: Diving is not permitted in water without a 5.0m forward clearance at a minimum depth of 1.8m.

5. Signage can be rovided in size to fulfil the viewing distance requirement of the individual pool. The prices below are indicative of signs with 300mm images

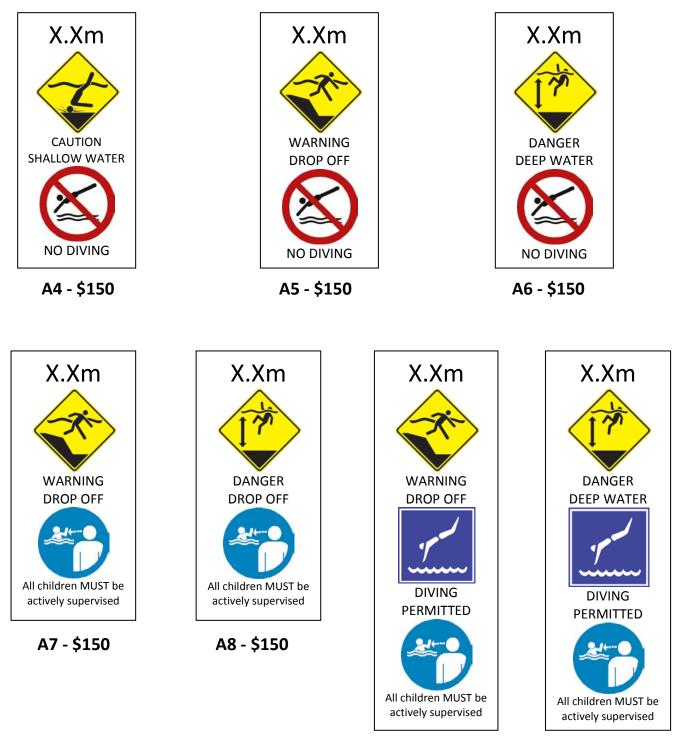
6. Signage can be provided in vertical or horizontal depending on the installation locations at the facility

# It is strongly suggested that you contact Commercial Services on 03 9676 6923 to discuss your signage requirements before you commit to a signage purchase



## Pool Combination Signage (Catalogue Ref A1 - A15)

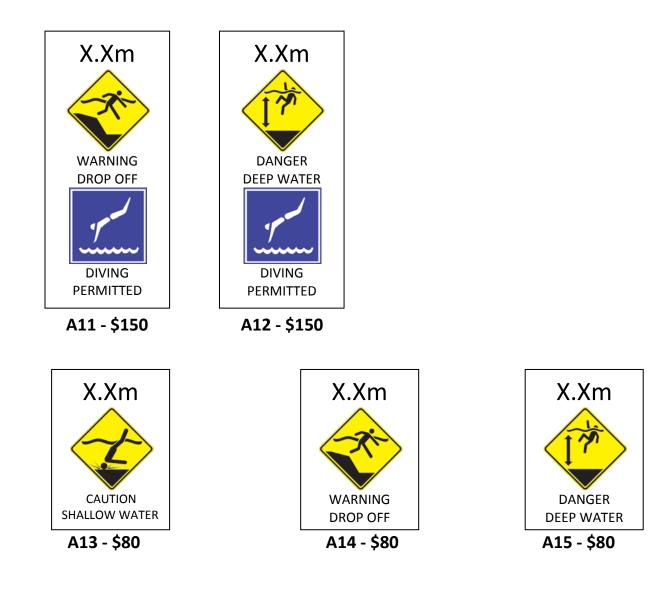




A9 - \$175

A10 - \$175





# Pool Individual Signage (Catalogue Ref A16 - 33)







A20 - \$70

A21 - \$70



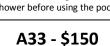
A23 - \$70

A24 - \$70







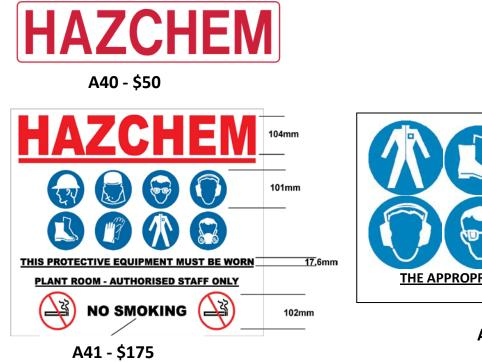




First Aid and Safety Rescue Signage (Catalogue Ref A34 - A39)



**Chemical Signage (Catalogue Ref A40 – A48)** 





A42 - \$175

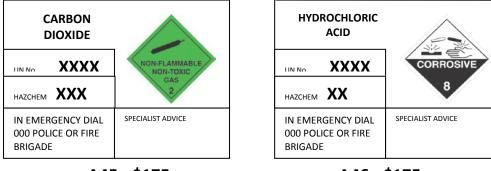


SODIUM HYPOCHLORITE		
	CORROSIVE	
назснем XX	8	насснем ХХ
IN EMERGENCY DIAL 000 POLICE OR FIRE BRIGADE	SPECIALIST ADVICE	IN EMERGENCY DIAL 000 POLICE OR FIRE BRIGADE





A44 - \$175



A45 - \$175





Relevant Code and associated diamonds (up to three) A47 - \$50



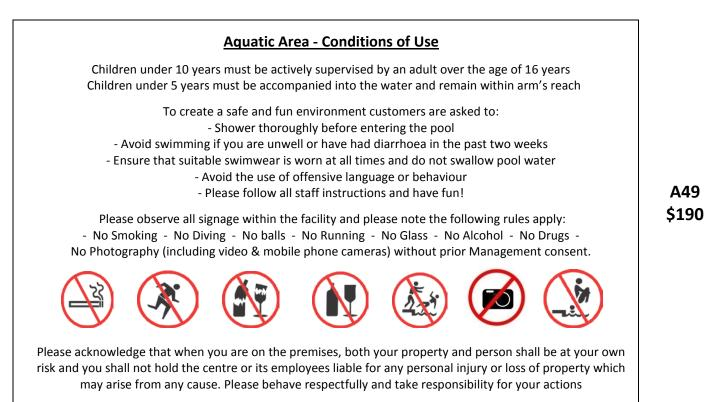
A48 - \$175



## Terms and Conditions Signage (Catalogue Ref A49 - A58)

General notes on pool terms and conditions signage

- 1. The content of terms and conditions signage should be developed by facility owners and operators.
- 2. The signage content should give consideration to the specific feature design and user manual
- 3. LSV are able to provide some information and advice regarding signage content



IN AN EMERGENCY PLEASE FOLLOW THE LIFEGUARD INSTRUCTIONS

#### Spa Pool - Conditions of Use

This spa is a heated water environment and if you are concerned that it may adversely affect you, it is your responsibility to seek medical advice NEVER PUT YOUR HEAD UNDER THE WATER Children under the age of 16 are not permitted to use the spa pool Please do not use the spa pool area while under the influence of drugs or alcohol (certain medications may produce adverse effects)

It is safer not to use the spa pool alone

It is recommended that you use the spa pool for no longer than 15 minutes at a time Please shower before entering the spa pool

#### IN AN EMERGENCY PLEASE FOLLOW THE LIFEGUARD INSTRUCTIONS



A50

\$190

Aquatic Risk Service Life Saving Victoria

#### Sauna and Steam Room - Conditions of Use

This is a super heated environment and if you are concerned that it may adversely affect you, it is your responsibility to seek medical advice Children under the age of 16 are not permitted to use the Sauna and Steam room Exercising in the sauna and steam room is not recommended It is recommended that you use the sauna/steam room for a maximum of 15 minutes In case of an emergency, please contact the nearest lifeguard It is not recommended to use the sauna and steam room when suffering from a heart condition or whilst pregnant It is not recommended to use the sauna and steam room when under the influence of drugs and/or alcohol

#### IN AN EMERGENCY PLEASE FOLLOW THE LIFEGUARD INSTRUCTIONS

Slide - Conditions of Use	
Riders should be a minimum of X.Xm in height and over the age of X years Please walk up the stairs and stay to the left hand side Only XX users can be on the slide platform at any one time	
<ul> <li>Ensure that suitable swimwear is worn at all times</li> <li>Jewellery and watches should not be worn</li> </ul>	A52
This ride may not be suitable for persons who: - are pregnant – have heart conditions – have pre existing medical conditions – have leg or back weakness - - are under the influence of drugs or alcohol -	\$190
Information on how to ride the slide is on display at the top IN AN EMERGENCY PLEASE FOLLOW THE LIFEGUARD INSTRUCTIONS	

#### **Slide - Rider Information**

The lifeguard will tell you when you can go Running starts are not allowed Only one rider can go at a time

For your safety please ride feet first and on your back Cross your feet and cross your arms over your chest

Please exit the slide immediately once you have finished Please do not re-enter the slide exit area for any reason

Please follow staff instructions and have fun!

IN AN EMERGENCY PLEASE FOLLOW THE LIFEGUARD INSTRUCTIONS

A53

\$185

A51

\$190



#### Play Feature - Conditions of Use

Riders should be a minimum / maximum of X.Xm in height and over / under the age of X years

To keep you safe and help you have fun, please follow these rules Please ensure that suitable swimwear is worn Do not climb or hang on the features Be patient and wait for your turn Please walk slowly because if you run you may slip over Only XX users can be on the play feature at any one time

All children under 10 years must be actively supervised by an adult over the age of 16 years All children under 5 years must be accompanied into the water and remain within arm's reach

Please follow staff instructions and have fun!

IN AN EMERGENCY PLEASE FOLLOW THE LIFEGUARD INSTRUCTIONS

#### Inflatable Equipment - Conditions of Use

Riders should be a minimum of X.Xm in height and over the age of XX years Riders should wear appropriate swim wear and be able to swim Parents should actively supervise their children as they queue and use the inflatable equipment

> Please be patient and wait for your turn Only XX rider can go at a time and the lifeguard will tell you when to start

Please walk slowly because if you run you may slip over Do not jump or dive off of the inflatable If you fall off, please do not try and climb back on Once you have finished or fallen off, please exit the inflatable area

Please follow staff instructions and have fun!

IN AN EMERGENCY PLEASE FOLLOW THE LIFEGUARD INSTRUCTIONS

A55 \$190

A54

\$190



#### Wave Pool - Conditions of Use

Please be aware that the water conditions in the wave pool will change Please keep clear of the bather free zone where the waves are generated

> This feature may not be suitable for persons who: - are pregnant - have heart conditions -

- have pre-existing medical conditions - have leg or back weakness -

All children under the age of 10 must be actively supervised by an adult over the age of 16 years All children under 5 years of age must be accompanied into the water and remain within arm's reach

Please observe all signage within the facility and please note the following rules apply: - No Diving - No balls - No Running –

Please follow staff instructions and have fun!

IN AN EMERGENCY PLEASE FOLLOW THE LIFEGUARD INSTRUCTIONS

#### **Diving Equipment - Conditions of Use**

Users should be a minimum of X.Xm in height and over the age of XX years Riders should wear appropriate swim wear and be able to swim Parents should actively supervise their children as they queue and use the diving equipment

> Please be patient and wait for your turn Please jump / dive forwards, do not twist, flip or turn Only XX users can be on the diving platform at any one time Please walk slowly because if you run you may slip over Once you have had your turn, please exit the diving area

> > Please follow staff instructions and have fun!

IN AN EMERGENCY PLEASE FOLLOW THE LIFEGUARD INSTRUCTIONS

#### **Rapid River - Conditions of Use**

Please be aware that the water in the rapid river moves fast Users should be a minimum of X.Xm in height and over the age of XX years Riders should wear appropriate swim wear and be able to swim

This feature may not be suitable for persons who: - are pregnant - have heart conditions -- have pre-existing medical conditions - have leg or back weakness -

All children under the age of 10 must be actively supervised by an adult over the age of 16 years All children under 5 years of age must be accompanied into the water and remain within arm's reach

IN AN EMERGENCY PLEASE FOLLOW THE LIFEGUARD INSTRUCTIONS

A57 \$190

A58 \$190



## Life Saving Victoria – Terms and Conditions

#### Standard Signage Purchase Specification Document

#### LSV Responsibility – Supply Only

Under these circumstances, the level of responsibility that Life Saving Victoria accept will be restricted to the supply of the correct individual signage based on the information detailed on the order. This information is clearly displayed and is limited to the signage design, colouring, individual layout and production material.

LSV are unable to take responsibility for the following during 'supply only' sales and are therefore unable to accept any liability for any orders, designs or installations that fail to comply with the associated Australia Standards and specifications (listed below) that oversee / regulate this area. These include:

- Signage design items that lead to non-compliance
- Insufficient signage quantity items that lead to non-compliance
- Pictorial signage dimension items that lead to non-compliance
- Written / numerical signage dimension items that lead to non-compliance
- Installation of any signage that leads to non-compliance

#### Legend Colours

The written legend is recommended to be black against a white or yellow background. The written legend is recommended to be white against a blue or red background.

#### <u>Shape</u>

Regulation Signage – Circle Permissible Signage – Circle Warning Signage – Diamond (unless directed otherwise) Safety Signage – Square Safety Mandatory Signage – Circle Information Signage – Square

#### **Associated Regulations / Standards**

RLSSA Guidelines for Safe Pool Operations National Aquatic and Recreational Signage Style Manual: Third Edition AS 1319: Symbolic Safety Signs AS 1926: Swimming Pool Safety ISO/FDIS7010: Graphic Symbols – Safety Colours and Safety Signs AS 2342: Development, testing and implementing of information and safety symbols and symbolic signs AS 2416 (2010): Design and application of water safety signs (parts 1-3) AS 2700: Colour Standards for General Purpose AS 2899.2: Water Safety Signs

