

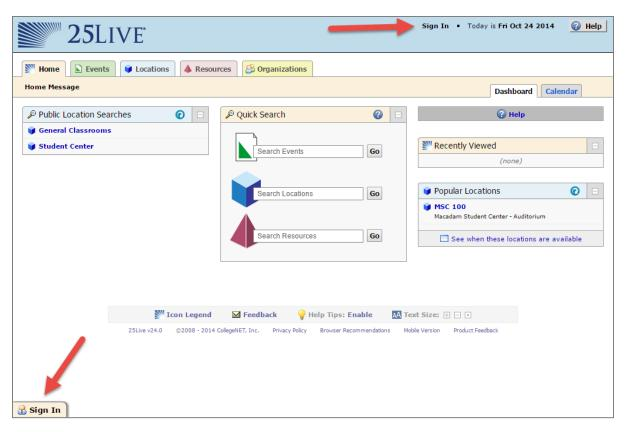
**Using 25Live** 

Navigating 25Live®

## Signing into 25Live



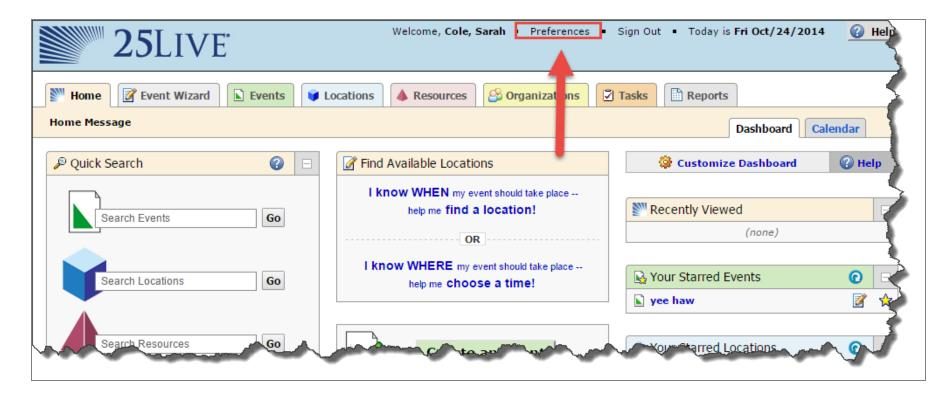
- Sign into 25Live using Username and Password
  - NOTE: What access you have is dependent on your security settings set by your administrator



#### **User Preferences**



- After signing in you can set your own User Preferences
  - Date / Time Preferences
  - Personal contact information (including email signature)



### User Preferences – Date/Time

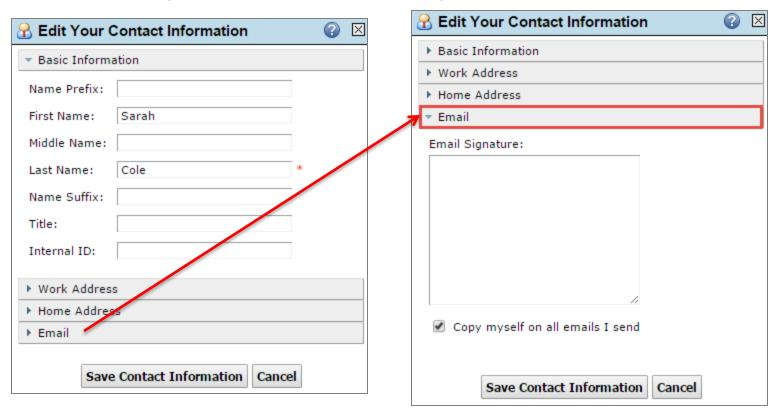


🔐 Date/Time Preferences			X
Date and Time Display			
Example Date and Time Display: Fri Oct/24/2014 11:33 AM			
Date Order:  Month Day Year	Day Month Year	Year Month Day	
Month Day Tear	O Day Mondi Tear	Teal Hondi Day	
Display Month as:  Number	Name (Initial Caps)	Name (All Caps)	
Display Day as:  Name (Initial Caps)	Name (All Caps)		
Date Separator:			
Space	<ul><li>Hyphen</li></ul>	<ul><li>Forward Slash</li></ul>	
Backward Slash	O Comma	O Period	
Time Display:  12 hour clock	24 hour clock		
Calendar Start Day			
Week start day: Sunday ▼			
Availability View Display Hours			
First Hour: 07:00 am	Last Hour: 11:00 pm	Select All Hours	
Time Zone			
Your Time Zone: Pacific Time, U.S.A. (Pacific), Canada (Pacific & Yukon), Mexico (₺ ▼			
	Update Preferences	Cancel	

# User Preferences – Contact Information



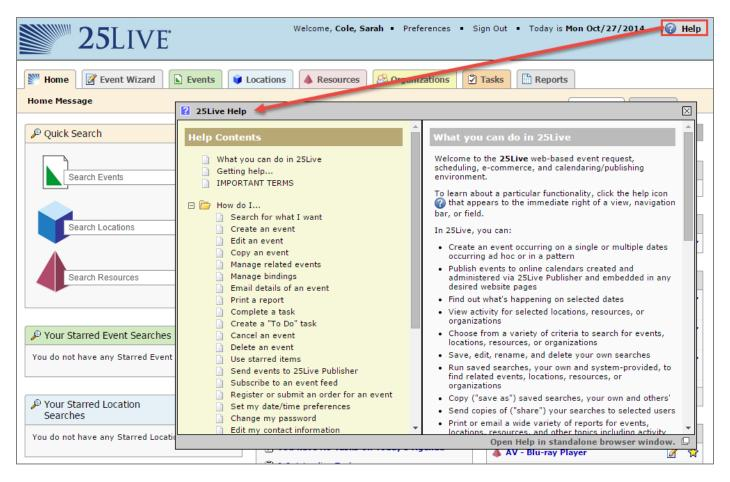
- One can edit their contact information
- When editing your contact information you can create a standard signature when sending an email



## Navigating Help



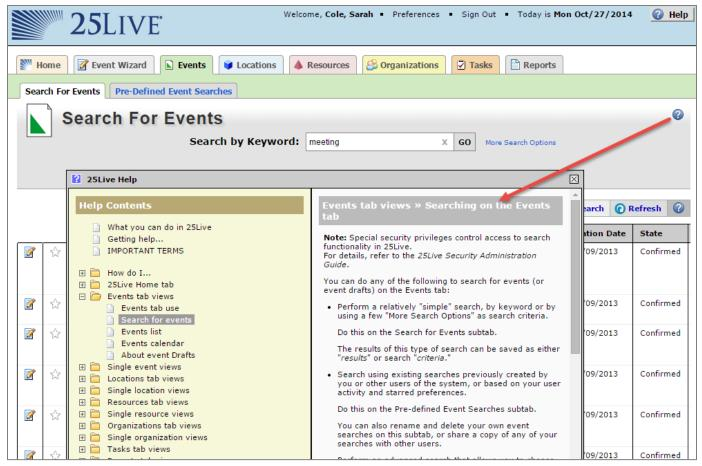
 Click the Help button at the upper right of the browser window to open up 25Live User Manual



## Navigating Help



 Click the Help icon found throughout 25Live for context sensitive help



#### 25Live Footer



At the footer of every 25Live page the following options appear

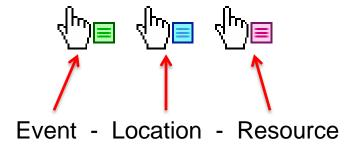


- Icon Legend legend and description of icons that are found in 25Live
- Feedback email that goes to an institution specific email address
- Help Tips enabling or disabling the tooltips displayed when your cursor hovers over a functional area
- Text Size change text size in 25Live without losing functionality

## **Special Cursors**



 Special cursors appear whenever your mouse hovers above the name of an object



- Left-click the name to open that item in the last view you were looking at when clicking on a similar object
- Right-click the name to select the view for opening that item or edit/email the item
  - Choosing a view from this list will load that item using the selected view

#### "Star" Items

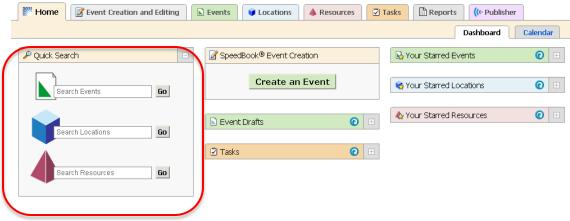


- "Starred" Events, Locations, Resources and Organizations allow quick access to information on the items you work with regularly
- By starring items you can later retrieve just those events, locations or resources in a single request or on the 25Live Home tab Dashboard view
- Contacts may be starred and unstarred, but only in the Event Wizard
- Event Types may be starred and unstarred, but only in the Event Wizard

#### **Quick Search**



 From the 25Live Home tab Dashboard, you can perform a Quick Search for events, locations or resources and searches



- Enter whole words or a beginning-of-word fragment
  - Search will look for matches in the event names and titles, event reference number; location short and formal names; or resource names
- Searches are not case sensitive
- Results will be displayed under the appropriate tab



Copyright © 2015 CollegeNET, Inc. All rights reserved.

This document, as well as the software described in it, is furnished under license and may be used or copied only in accordance with the terms of such license. Except as permitted for the personal use of an authorized user, no part of this publication may be reproduced, stored in a retrieval system, or transmitted in any form by any means, electronic, mechanical, photocopying, recording, or otherwise without the prior written permission of CollegeNET, Inc.

Information in this document is subject to change without notice. Although every precaution has been taken in the preparation of this document, CollegeNET, Inc. takes no responsibility for errors or omissions.

Unless otherwise noted, any organization, product, person, or event depicted in an example herein is fictitious, and no association with any real organization, product, person, or event is intended or should be inferred.

CollegeNET, R25, Schedule25, Series25, 25Live and X25 are registered trademarks of CollegeNET, Inc. All other trademarks are the property of their respective owners.

CollegeNET, Inc. 805 SW Broadway, Suite 1600 Portland, OR 97205 (503) 973-5200 corp.collegenet.com