Bambright Cabinet Linear Light User Manual:

APPLICATIONS

Area: Indoor use only

Purpose: Cabinet lighting, Jewelry lighting, Decoration lighting

SPECIFICATION

Dimension: $306(L) \times 16.6(W) \times 16.8(H) \text{ mm}$

Light source: LED
Input voltage: 24VDC
Power consumption: 6W
Operation temp.: -20°C ~ 40°C

SAFETY NOTICES

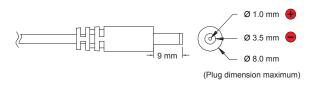
Cautions:

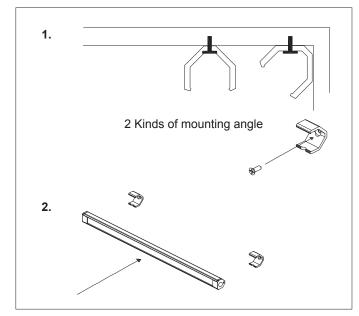
- Never use the power supply over 24VDC. (Please use appropriate power supply.)
- 2. Never cascade over 7 pcs linear lights.

Warning:

- 1. Don't use improper power supply.
- Manufactuere can't guarantee product life span if the operation temperature is over 40 degree. Celsius or under -20 degree Celsius.
- 3. Please don't turn on the power before installation complete.

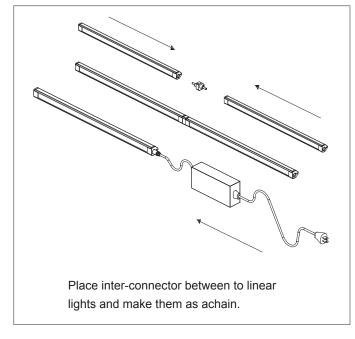
Plug dimension:





INSTALL YOUR LINEAR LIGHT

- 1. Fix the fasteners at proper place.
- 2. Put the linear light into the fastener.



CONNECT YOUR LINEAR LIGHT

Notics: Please use suitable power supply to driver linear lights.

- One 30W power supply can only drive maximum 4 linear lights in cascading.
- One 50W power supply can only drive maximum
 7 linear lights in cascading.
- Do not cascade linear lights over 7 pcs.