### **Problems**

### Possible Cause / Solution

# Player not working or stopped working

- Unplug the power connector wait 30 seconds then plug it back in. make sure the connector is plugged in securely. Be sure to observe the LED GREEN light turns ON.
- Check RCA audio cord; try re-inserting it again,
- Make sure the recording cord is unplugged (the unit will not play if recording cord is connected)

### Cannot start the recording

Make sure you can hear the audio from your speakers . this
device needs to hear the audio to start recording. Adjust the
volume on your PC or CD player if you need. If CD player use
the Headphone jack not "line out". Make sure the connecting
cord is plugged in. Make sure Green LED starts blinking to
indicate it is connected and ready to record.

#### Audio quality is poor

 Verify that the audio cord is plugged in securely, Make sure the audio volume on your PC is not too loud, for best results keep the volume levels to about 75% - this device works fine at any audio level from 25% to 100%

# Warranty

This product is warranted against defects for a period of Three (3) years from the date of original invoice. We will repair/replace the product with no charge for parts or labor within this time. To obtain warranty service the product needs to be returned freight prepaid by the customer with a copy of original invoice. This warranty does not apply if in the sole opinion of Innovative Telecommunication Technology, the product has been tampered with or damaged by lightning or any other acts of nature, misuse, neglect or unauthorized service.

EXCEPT AS SPECIFICALLY PROVIDED IN THIS AGREEMENT, THERE ARE NO OTHER WARRANTIES, EXPRESSED OR OTHERWISE, INCLUDING, BUT NOT LIMITED TO ANY IMPLIED WARRANTIES OR MERCHANTIBILITES OR FITNESS FOR A SPECIAL PURPOSE. IN NO EVENT SHALL INNOVATIVE TELECOMMUNICATION TECHNOLOGY (INVOTEL) BE LIABLE FOR LOSS OF PROFITS OR BENEFITS, INDIRECT, SPECIAL, CONSEQUENTIAL OR OTHERWISE ARRISING FROM ANY BREACH OF THIS WARRANTY OR OTHERWISE.

# invotel

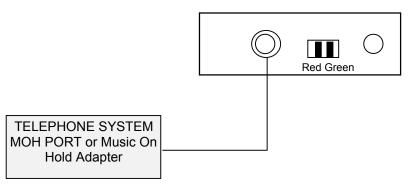
1112 Montana Ave Suite 250 Santa Monica, CA 90403 USA Tel: 310-899-0078 Fax: 310-857-6401 http://www.invotel.com

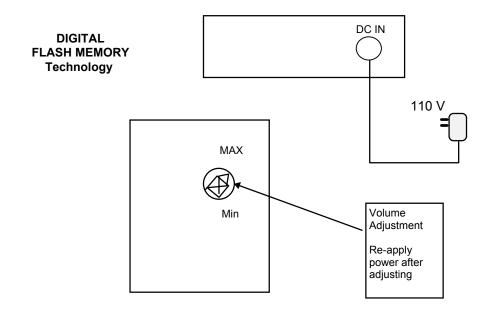


# Invotel SX9500P Rev 01 Digital Audio System Player/Recorder

Digital Addio Oyste

- Adjust playback volume level if needed
- Plug the included AC adapter. (110V AC to 6-12VDC)
- LED Green light turns ON dancing with RED to indicate device is playing back





## **Package Content:**

SX9500P Digital Player/Recorder unit Power adapter 110v AC to 6-12V DC 100-600 ma 3.5mm male to 3.5mm male audio cord ( recording cord RCA male to RCA male audio cord to connect to MOH port User's Manual

# Recording:

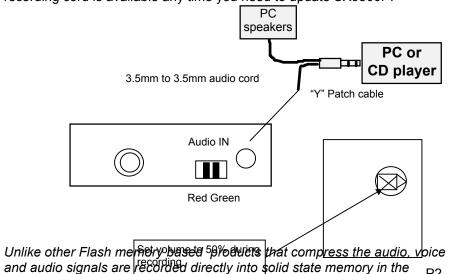
The SX9500P utilizes automatic "audio-active"™ recording. Set volume setting on SX9500P to about 50 % position during recording

**Step 1** connect the SX9500P itself (with power adapter) to any audio source (PC, CD player, radio, etc.) through the 3.5 mm recording cord (please note: audio must be off or at lowest volume level when you connect the recording cord) Green LED turns OFF to indicate device is ready to record.

**Step 2** start the audio (or increase the volume on your audio PC volume) the RED Led light turns ON solid to indicate it is recording, wait until the RED Led light turns OFF before removing the recording cord (it takes about 15 seconds after audio has stopped till RED turns OFF)

### Do not remove the recording cord when RED LED is ON

For frequent updates connect your PC speaker out jack to a "Y" patch cable, then connect both the speakers(if any) and the recording cord, this way the recording cord is available any time you need to update SX9500P:



SX9500P in their natural, un-compressed form, providing superior quality voice and music reproduction. SX9500P has 100-year retention time at zero power and can be re-recorded 100,000 times.

### Please note:

- Connecting the 3.5 mm recording cord into the SX9500P stops the playback and prepares for recording (OFF LED GREEN)
- 2) Remove the recording cord from SX9500P when RED LED has turned OFF and you are done with recording session.

# **Specifications:**

**File Formats** supports any sound file format and any PC such as Windows .wav, MP3, WMA, MAC, etc.

Frequency response 20Hz to 20 KHz.

**Sampling rate** 8-bit/16-bit uncompressed PCM @ 8, 11, 12, 16, 22, 24, 32, 44 & 48 KHz (direct internal A to D 16 bit 8KHZ)

**Distortion** less than 0.1% THD

Audio Quality supports better than CD Quality at 188 KB/s

Special effects: supports Windows Media Files and SRS WOW Effects Memory Capacity (8 minutes 30 seconds) @ full 188 KB/s sample Memory Type Multi-level Flash, 100 years retention time at no power,

100K re-recordable

**Message loading:** Audio feed **Recording:** Automatic audio active

Power supply: 110VAC 60 Hz. To 6-12 V DC 100-600ma

**Size:** 3 x 2" x 1" (L x W x H)

Color: Bone

Weight: 0.2 pounds (1/2 pounds with power supply)