

Sylvia's Scribblings...

Hello-o-o quilters! So much to share, and in no particular order:

We're sponsoring three days of demos at the Oregon State Fair this year. The demo booth, named after us, should be easy to find in the Jackman-Long building. Come see fun presentations from Karla, Jeanette, Janae', Lisa, myself and most of the rest of our staff. Demo times/teachers should be posted on the web and in the shop by the time you read this. (Dates on p.1)

If you're reading this early, there are a few more days to finish and enter your Artful Brassiere!

Sylvia's Scribblings continues on p. 7

FREE TO \$5 CLASSES

LET'S GET STARTED: This class is about beginning basics, rotary cutting, achieving the perfect 1/4" seam, squaring up and pressing, but if you feel like you've missed some of this along the way, come make a patch

Instructor: Sylvia Dorney

FREE with purchase of supplies and a RSVP

C Tue., Sept. 8 ⊕ 6 to 8 pm

Suggested book: Start Quilting with Alex Anderson

FIRST SATURDAY SAMPLER: Not only farmers get up at the crack of dawn to enjoy their day off: Join us at (yawn) 8:30 am on the first Saturday of each month to meet with Instructor Jeanette Pitalo and start a wonderfull 9" block. Your first kit is \$5.00, but if you do your homework and bring your finished block to the next class, the next kit is free! Jeanette will give you tips 'n hints 'n lotsa laughs even at the schoolish time of day.. Come on, you need another project! \$5

Sat., Sept. 12, Oct. 3, Nov. 7, Dec. 5, continues – Aug. 2010 🕑 8:30am to 9:15am

GIFTS TO SHARE: Join us for a free make-take-and-share class! Make a gift for yourself, and then another for a friend. Choose fron dainty adorable Purselets, hot potato pouches that make "oven-baked" potatoes in the microwave, hot pads, holiday stockings and still more!.

Instructor: Karla Alexander, Sylvia Dorney or Donna McCartney-Smith Free with purchase of supplies and RSVP

Sat., Sept. 12 (2) 10 to 12 pm - Snuggly Blankee - Donna

C Thur., Sept. 17 ⊕ 6 to 8 pm - Purselets - Sylvia

C Thur., Oct. 1 ⊕ 6 to 8 pm - Pillow Cases, Pillows - Sylvia
Tue., Oct. 20 ⊕ 6 to 8 pm - Decorative Ball-Ornament - Karla

C Tue., Nov. 17 ⊕ 6 to 8 pm - Baked Potato Bag, Half n' Hour Hot Pads - Sylvia

O Sat., Nov. 21 ⊕ 9:30 to 11:30 am - Quilt Smart Stocking Sylvia C Thur., Dec. 3 ⊕ 6 to 8 pm - Quilt Smart Stocking - Sylvia

€ Tue., Dec. 8 ⓑ 6 to 8 pm - Decorative Ball-Ornament - Karla

€ Wed., Dec. 9 © 6 to 8 pm - Snuggly Blankee - Donna • Sat., Dec. 12 © 2 to 5 pm- Purselets - Sylvia

FUN EVENTS & CONTESTS:

THE PRINCESS & THE PEA BLOCK OF THE MONTH: Well this should certainly please the picky princess: the peas will be all over the top of her bed instead of poking, prodding and pestering her from underneath. And if an ugly stepsister doesn't come along to irritate her, a wolf doesn't blow her house down, or she doesn't eat a half-poison apple, she'll be around to appreciate your clever use of bright pastels with just a pea salad's worth of princely chartreuse tucked in to make the block live happily ever after. Please remember the rules of the Quilted Kingdom: first block free; the rest free if you turn them in before the clock strikes one, otherwise, turn a room full of fat quarters into gold or give us \$1. Princely and Princessly prizes: one \$50 Full Can of Peas Gift Certificate, one Half-empty and one Half-full Can o' Peas \$25 Gift Certificate. Sorry, dates with the Prince were not available. Starts September 1st.

STATE FAIR DEMOS: Come see us at the QuiltedForest.com CREATIVITY WITH FABRIC Demonstration Booth in the Jackman-Long Building across from the entrance to the Quilt Walk.

Sat., Aug 29 & Sun., Aug 30th, from 10 am to 10 pm & Tues., Sept 1 from 10 am to 9 pm. Lists of demos and /or their teachers on the web or in the shop.

NW EXPO Sept. 24-26, Portland Expo Center

Come by our booth for on-going demos: 11 AM TO 4 PM Thurs: The Artful Crayon—Shading Fabrics with Terrie Kygar

Fri: Texturing Fabric & Starbuilder with Sylvia

Sat: Quilt Smart Products with Lisa

QUILTOPIA A Weekend of Quilted Events, October 1-4: Three Quilt Shows, our 9th annual Quilted Cottage Tour, Tea at Deepwood, more info on page 6.

THE ARTFUL BRASSIERE SHOW, First Wednesday, October 7th, throughout Downtown

BOOK SIGNING AND TRUNK SHOW with Karla Alexander and her new book, COLOR SHUFFLE, Come see the quilts from her latest book! Friday, October

Pre-purchase her book (before it arrives in the shop) and save 20%.

ENTER TO WIN TWO TICKETS TO THE QUILTED COTTAGE TOUR. WINNERS WILL RIDE TO THE HOMES WITH SYLVIA AND MEGAN DORNEY 1 entry per person; if you win we will re-fund your already purchased tickets. \$15.00 or Two for \$25.00. Entry forms page 7, drawing August 31st.

ENTER TO WIN TWO TICKETS TO THE TEA AT HISTORIC DEEPWOOD.

Sat., Oct 3rd - 11 am or 2 pm Aprons in America by Bobbie Schaefer One entry per person, forms on page 7 a \$30.00 value Drawing August 31

Have you purchased your Quilted Cottage Tour tickets? Sunday, October 5th - Noon to 5 pm

Sign up for our weekly e-newsletter to hear what's arriving each week. Look for the email club link at www.quiltedforest.com

NEW CLASSES

BEAUTIFUL BARGELLO: ...is back, and the "beauty rest" definitely paid off! House of White Birches has compiled 7 wonderful projects (from beginners to advanced) by leading bargello designers, and the results are "music for your eyes" from simple songs to full-blown symphonies. Whether it's your first time with one of the most intriguing quilting techniques ever, or you're ready to push your experience further, you'll be enchanted by the wonderful offerings of this book, made even

better by the informed and gentle guidance of Heather Costello.

Instructor: Heather Costello Tuition: \$49.00 LP Tuition: \$39.00

€ Wed., Oct. 14, 21, 28 ⓑ 6 to 9 pm Suggested Book: Beautiful Bargello

COLOR SHUFFLE WITH KARLA ALEXANDER: One of our favorite teachers has done it again, creating a new book filled with exciting new designs to delight her many fans! Make the most of today's fabulous fabrics with these contemporary quilts—the stunning designs look far more complicated than they actually are. You know that Karla's classes exemplify "best practices" in teaching: never a dull moment, learning that involves no pain and lots of laughs, and getting to work with an expert in superb slice-and-dice blocksacology!

Instructor: Karla Alexander Tuition: \$59.00 LP Tuition: \$49.00

€ Tue., Nov. 3, 10, 17, 24 ⓑ 6 to 9 pm Suggested Book: Color Shuffle

ANCIENT WAYS FOLK ART EMBROIDERY: Jaiaen Beck of Lacomb, Oregon will share with us the simple embroidery techniques that she shared in Zimbabwe to not only help the Zimbabweans retain their indigenous culture, but give the women a means of income as well. Jaiaen will help you create your own "Oregon Folk Art" blocks, so that you, too, can capture the spirit—the wildlife, the plants, the places—that make Oregon the special place that it is.

Instructor: Jaiaen Beck Tuition: \$49.00

Sat., Oct. 17 (1) 10 am to 4 pm

Suggested Pattern: Folk Art Embroideries

FATHER CHRISTMAS: He's never looked kinder, warmer or more charming. Join Pat Domogalla and create your own 12-15" tall symbol of the season. Wearing a pieced and fur-trimmed long coat, twinkling eyes peering out from his curly white hair, both arms bearing baskets of tiny gifts, Father Christmas will be a joy to make and a family heirloom for years to come. Come see our kit options for armature, trims, hair and beard as well as handmade clay heads and hands. You can check the instructor's website at www.pdchristmascreations.com for more inspiration.




LP Tuition: \$35.00

Instructor: Pat Domogalla Tuition: \$45.00 Sat., Oct. 3 (2) 10:30 am to 5:30 pm
Suggested Pattern: Father Christmas

FRENCH BRAID OBSESSION: If you thought French Braid was "Wow!" before, wait til you see it all grown up with high heels! Jane Hardy Miller has taken this amazingly fun and easy technique and taught it to create stars, borders and best of all a deceptive "diminishing block" technique that delights the eyes as it tricks them. Eight fabulous quilts, runners & tree-skirts.

Instructor: Sally Blankenship Tuition: \$59.00 Tue., Oct. 6, 13, 27, Nov. 3 6 to 9 pm Suggested Book: French Braid Obsession



LP Tuition: \$49.00

FUNKY FOUR PATCH WITH KARLA:

Uneven, off-kilter, crooked, slightly bent; what is it we're talking about here? Oh yeah, the four-patch redux, with the redux by Karla, which means you make fours out of threes and have a good time doing so, your blocks aren't even and that's okay, and you create a piece of huggable artwork without even knowing you're an artist. All that, and it's easy, too!

Instructor:Karla Alexander Tuition: \$45.00

Sat., Nov. 7 10:30am to 5:30 pm Suggested Pattern: Funky 4 Patch



LP Tuition: \$35.00

HALLOWEEN TREE: Twinkle, twinkle little tree, filled with pumpkins just for me! Halloween merriment doesn't get better than when giggling jack-o-lanterns and wispy ghosts dangle from an autumn tree twinkling with little lights. Come learn the tricks that will let this treat light up your Halloween for years to come!

Instructor: Cheryl Ennis

Tuition: \$45.00 LP Tuition: \$35.00 Q Wed., Sept. 23 **Q** 9:30 am to 5:30 pm **Q** Sat., Oct. 10 **Q** 9:30 am to 5:30 pm

Suggested Pattern: Twinkle Treat for Halloween



Instructor:Janae' King Tuition: \$59.00 LP Tuition: \$49.00

€ Tue., Sept. 15, 22, 29, Oct. 6 ⓑ 6 to 9 pm Suggested Book: Quilt in a Day Log Cabin

PINOT PIECING: Does it get any better? Sylvia will demo some of our greatest hits: Purslets, Casserole Covers, aprons and more while you sip a variety of wines in the ambience of Alessandro's Italian Restaurant, just down the street from Greenbaum's. Sure, we'll have to snack, sure, we'll have to talk and laugh and not pay attention, but you'll also get professional tips, design ideas, and nifty new techniques. Prost!

Instructor:Sylvia Dorney Tuition: \$18.00


€ Thur., Oct. 22 ⓑ 6 to 7:30 pm

EAROL SMITH'S LOFT: RUGMAKING AND MUCH MORE: Yeah, we wished we lived there, too. But at least you'll get to snack and enjoy the Loft Life as you

hook your rug, placemat, book cover or bag in style under Lorraine's adept tutelage. Theresa Pulido's new book has 31 diverse projects, utilizing everything from ribbons, beads and mohair to recycled plastic bags! Pick the project that's perfect for you; we've got the perfect place to start it!

Instructor:Lorraine Sherman Tuition: \$25.00 Sat., Sept. 12 © 10 to 1 pm

Suggested Book: Hook, Loop & Lock



Please Pre-Register for Classes 503-363-7973 or Toll Free 1-877-700-2233 or www.quiltedforest.com

NEW CLASSES

CLOTHES ON THE GO: Join Eileen for sewing and travel techniques as you make a Saf-T-Pocket Vest, Brief Escape, City Safari or Wear With All Jacket. Women on the go know that safely keeping documents and money is just as important as looking good and choosing the right wine on your trip: Eileen will help you with both. Hidden pockets, safety zippers, features for comfort and convenience put together with excellent construction techniques add up to an indispensable addition to your travel wardrobe.

Instructor: Eileen Williamson Tuition: \$59.00 LP Tuition: \$49.00

€ Wed., Oct. 28, Nov. 4, 11, 18 ⊕ 6 to 9 pm

Suggested Patterns: City Safari Vest, Wear With All Jacket

SIMPLY CRAZY EMBELLISHED: Take the fastest, coolest guilt block technique ever, Karla's "stack the deck," and combine it with Jeanette's expertise and artistry with machine decorative stitching, using a walking foot, and you'll be on your way to stunning crazy quilt blocks faster than you can say Betsy Ross three times. From edge embellishment, to floral design, to lace-like free-style stitching, you'll have the opportunity to use lustrously glowing threads that will make a beautiful block into an incredible one. Quickly!




Instructor: Jeanette Pitallo

Tuition: \$65.00 LP Tuition: \$55.00

O Sat., Oct. 24 & Nov. 7 (10:30am to 5:30 pm

Suggested Pattern: Simply Crazy

SUNDAY WITH SALLY: There'll be one in your eye when you discover the cool technique that makes "Twinkle" such a fast and fun guilt to make. Join Sally for an afternoon with any of a select group of quilts, which are built on the premise that all that beauty may look complex and difficult, but with the right combination of cuts, turns and color manipulations, the Flamenco flies with ease, you'll be on



your way to a Sunset well before sunrise, and the Twinkle will be out of your sewing machine without a wrinkle in time. Easy and beautiful get along great in this class!

Instructor:Sally Blankenship Tuition: \$39.00

LP Tuition: \$29.00

O Sun., Sept. 27 (1) 12 to 5 pm O Sun., Nov. 1 12 to 5 pm

Suggested Pattern: Twinkle, Boondoggle, Flamenco, Sunset


IT'S A WRAP: It's actually a Wrap, and a Wind and a Sew, as you create beautiful cotton clothesline containers in round, oval or square shapes. Susan Breier's book has wonderful projects from purses to lidded bowls, lined baskets

to funky houses. Handles, embellishing and lids are half the fun, and under Janae's professional guidance you'll be sure to be well on your way to fabric-wrapped wonder.

Instructor:Janae' King

Tuition: \$25.00 LP Tuition: \$15.00

O Sun., Oct. 11 O 1 to 4 pm O Sat., Nov. 28 (1) 10 to 1 pm O Sat., Dec. 12 (1) 10 am to 1 pm Suggested Book: It's a Wrap



Print out calendar pages from our web site; quiltedforest.com Go to the top of the home page and click on the "Calendar" button. Then click on the pdf file for Fall 09 classes.

The Winner of this quarter's filled punch card \$75 gift certificate is Christine Whiteside. Call or come in by August 31, 2009 to claim your prize!

BEGINNING CLASSES

APRONS: Pick fabric for two or three aprons and get to class! So many aprons, so little time! Great class - come share your stories while we make some American classics - fancy or frilly, basic or silly, they're still ours!

Instructor: Janae' King

Tuition: \$39.00 LP Tuition: \$29.00 O Sun., Nov. 15 (1) 12 to 5 pm

Suggested Pattern: Any apron pattern in the shop



BEGINNING BAGS: If you've never made any kind of bag or tote before, working in "3-D" can seem pretty intimidating. Come sew with Janae', a professional bag designer and maker, and she'll take the mystery out of it for you. Choose from four easy but eve-catching bags, and come learn the tricks of the trade for custom bag making pleasure!

Tuition: \$45.00 LP Tuition: \$35.00 Instructor: Janae' King


Sat., Sept. 26 (10 am to 5 pm O Sat., Oct. 24 (1) 10 am to 5 pm

Suggested Patterns: Aimee Bag, Mandy Bag, Bucket Handbag, Trendy Tote

BEGINNING NINE PATCH: Simple and sweet, easy to complete. From cutting to strip piecing to triangle corners, this is a great introduction to the wonderful world of quilting, and your lap will be eternally grateful, too!

Instructor: Janae' King

Tuition: \$59.00 LP Tuition: \$49.00 € Wed., Sept. 9, 16, 23, 30 ⊕ 6 to 9 pm € Thur., Oct. 1, 8, 22, 29 ⊕ 6 to 9 pm € Wed., Nov. 4, 11, 18, Dec. 2 ⊕ 6 to 9 pm Suggested Pattern: Nine-Patch Hourglass



<u>BEGINNING PAPER PIECING:</u> We've picked a pretty little pattern that should be just your cup of tea for learning the nifty techniques that make paper

piecing the perfect art that it is. Instructor: Lisa Encabo

Tuition: \$25.00 LP Tuition: \$15.00 O Sun., Sept. 13 (1) 1 to 4 pm C Mon., Nov. 16 ⊕ 6 to 9 pm

Suggested Pattern: "Cups! Cups! Cups!"

FOREVER FUSIBLES FOR BEGINNERS: Whether you've never worked with fusible web before or it's left you plain confused, come spend some time with Lisa working with one of modern technology's great gifts. Fusible web allows it to be done easily and securely--as long as you know what you're doing! Come learn all the sticky little secrets behind this super technique!



Instructor: Lisa Encabo Tuition: \$25.00 LP Tuition: \$15.00

O Sun, Oct. 18 O 1 to 4 pm


Suggested Patterns: Any Elegant Garden block in the shop

EXPLORING EQ6: For the computer savvy and the block challenged. Join Gigi in exploring this powerful but easy design program. Learn how to use the block library, Quick Quilt projects and drawing tools. Even a beginner can become a block designer.

Instructor: Gigi Watts

Tuition: \$25.00 LP Tuition: \$15.00 O Sun., Sept. 20 (1) 1 to 4 pm C Thur., Nov. 5 ⊕ 6 to 9 pm

Suggested Book: EQ6 User Manual



CLASSICS

ACCIDENTAL LANDSCAPES: Cool. You can't make mistakes. But what you can do is capture the feeling of a favorite spot--creating lakes or streams, mountains and sunsets, summers or winters, with this easy-to-follow technique for free-form layering and top-stitching. And their diminutive size--typically under 14"--makes them great for framing and gift-giving.

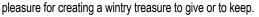
Instructor: Joanna Price

Tuition: \$39.00 LP Tuition: \$29.00

O Sun., Sept. 20 12 to 5 pm O Sun., Nov. 22 12 to 5 pm

Suggested Book: Accidental Landscapes

ALPINE WONDER: Using our wonderful collection of fabrics that are graduated in shades from the softest soft to the richest rich, you'll create this lovely solo fir tree standing in winter wonder that appears to be magically illuminated. Fast fusible appliqué or the needle-turn of your choice and Joanna's excellent guidance will make this a true



Instructor: Joanna Price

Tuition: \$39.00 LP Tuition: \$29.00 € Wed., Oct. 7, 14, 21 6 to 9 pm **Suggested Pattern: Alpine Wonder**

APPLIQUÉ WITH DEBBIE: Join Debbie in our all-day applique workshop, and by the end of it you'll be stitching like a pro. She will be teaching the Thimble Lady techniques, which besides keeping your hands pain-free, will enable you to create smooth curves, sharp points and



deep inversions, as well as wonderfully even stitching. You'll be amazed to see how much skill you gain in just one day!

Instructor: Deborah Padilla Tuition: \$39.00 LP Tuition: \$29.00

O Sun., Nov. 8 12 to 5 pm

Suggested Book: Perfect Hand Appliqué, with Thimblelady


BORDERS & BINDINGS WITH KARLA: Never again have a quilt left undone because you were intimidated by these two important finishing steps. Fix it, rescue it, renew it, enhance it. Your quilt will be all the better for having learned from quilt expert and artist Karla Alexander, whose motto is "It doesn't have to be hard in order to be good!" She'll prove it with her outstanding finishing techniques.

Instructor: Karla Alexander Tuition: \$25.00 LP Tuition: \$15.00

C Tue.. Dec. 1 ○ 6 to 9 pm

Suggested Book: The Quilter's Pocket Reference Guide

COLOR ADDED TO COLOR: Paint 'n' color expert Terrie Kygar is offering an advanced degree in coloring on fabrics. Join her class in which you'll use crayons, "Paintstiks," fabric markers, and Pigma pens to learn Terries Melt'n'Blend technique. You'll color your way to a stunning heirloom with Terrie's expert guidance & the ease of fusible



Sat., Sept. 19 10 am to 5 pm O Sun, Oct. 18 10 am to 5 pm O Sat., Nov. 21 10 am to 5 pm

Suggested Pattern: Peace in the Garden





CUTE AS A BUTTON BABY JACKET: Baby your baby! Don't have a baby? Make this anyway, they're impossible to resist. Come play with Eileen and create a wonderful child's jacket in size infant to 4T. Stretch your skills as you do topstitched patches with fused details. creative quilting and piping.

Instructor: Eileen Williamson Tuition: \$45.00 LP Tuition: \$35.00

O Sat., Oct. 10 (1) 10 am to 5 pm O Sat., Dec. 12 O 10 am to 5 pm

Suggested Pattern: Cute as a Button Baby Jacket

CRAZY CURVES QUILT: The good part is that they WON'T drive you crazy! Learn to cut 80 blocks easily using a 2-piece acrylic template set. Then you

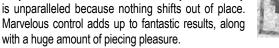
get the pleasure of mixing and un-matching your quarter circles and setting squares into traditional or wild-side settings. You'll get a blend of big and small "quarter moon" blocks that revolve around one another beautifully.

Instructor: Sylvia Dorney Tuition: \$39.00 LP Tuition: \$29.00

O Sat., Nov. 21 (1) 12 to 5 pm

Suggested Patterns: 7" Crazy Curves & 3-1/2" Small Paths Templates

DYNAMIC DAHLIA: The folks at Quiltsmart have taken the stress out of traditionally difficult patterns with their wonderful fusible foundation. The lines are there for you to fold, sew and cut on, and your accuracy is unparalleled because nothing shifts out of place. Marvelous control adds up to fantastic results, along



Instructor: Lisa Encabo Tuition: \$39.00 LP Tuition: \$29.00

O Sun., Nov. 8 (12 to 5 pm)

Suggested Pattern: Quiltsmart's Dahlia, Ohio Rose and more.

FIVE BUCK FINISH: Gather up your Rainbow Brights or Saturday Sampler blocks from months....or years... past, and spend a fun evening in a whole class effort to decide your best layout, accent, and addition or elimination options. You'll look at options in sashing, filler blocks, on-point or not on-point, and what-the-heck to do about borders. Inspiring to see others blocks, fun to compare similar blocks with your own, great to get ideas on how to beautifully tie everything together; a great way to spend five bucks.

Instructor:Sylvia Dorney Tuition: \$5.00

 Mon., Nov. 2 6 to 9 pm Suggested Book: Great Sets

FLAMINGO, PENGUIN, OR POINSETTIA WALL QUILT: The larger than life, exquisite designs from O'Carol are now including these two fun birds. You'll use her full-sized patterns along with excellent guidance from Joanna to help you create the wonderful shading in petals, the beaded stamen or stunning background. Or now you may be turning fabric into feathers, bringing a bird home.

Instructor: Joanna Price Tuition: \$49.00 L.P. Tuition: \$39.00

C Thur., Nov. 5, 12, 19 ⊕ 6 to 9 pm

Suggested Patterns: Poinsettia, Flamingo, Penguin

FLOORQUILTS!: They may look too pretty to walk on, but they're not! These are seriously sturdy rugs that will stand up to feet, dogs and spills as they add a dazzling touch to any room. The options are endless. and stitching is an option: all floorquilts can be created using layers of fabrics decoupaged together. Join Joanna in this marvelous class as you swab your rug together!



Instructor: Joanna Price Tuition: \$39.00 LP Tuition: \$29.00

O Sun., Oct. 11 12 to 5 pm Suggested book: Floorquilts!

MORE CLASSICS

FUN & DONE -- AS YOU GO QUILTING: If you've always wanted to try this, here's your chance. Learn to make a block that's quilted as you make it, each block is stitched directly onto its batting and backing. Once you're finished with the blocks, you'll assemble them, with your backing being transformed into the sashing on the quilt front. Don't you just have to see how that works??

Instructor: Jeanette Pitallo Tuition: \$49.00 LP Tuition: \$39.00

€ Tue., Oct. 13, 20, 27 ⓑ 6 to 9 pm

Suggested Patterns: Any Fun & Done Quilting patterns and Template

HANDQUILTING USING THIMBLE LADY METHODS: You will learn to use the revolutionary thimble from Australia. These deeply dimpled thimbles dramatically improve the quilting process for beginners and skilled quilters alike—faster, easier,

more even stitches after only about three hours practice. Never a sore finger again, and oh my, look at those lovely stitches!

Accredited Thimblelady Instructor: Deborah Padilla

Tuition: \$59.00 LP Tuition: \$49.00 Sat., Sept. 26 10 am to 4:30 pm Sat., Nov. 14 10 am to 4:30 pm

Suggested Book: Perfect Hand Quilting Without Pain

HAWAIIAN STAR BLOCK OF THE MONTH:

Take a little Hawaiian side trip with Lisa once a month, as you paper piece your way to an exquisite Hawaiian Star Quilt. This giant beauty is the perfect challenge for the perfection of paper piecing.

Instructor: Lisa Encabo

Tuition: \$100.00 LP Tuition: \$90.00 Every second Thursday for 6 months.

C Thur., Sept. 10, Oct. 8, Nov. 12, Dec. 10, Jan. 14, Feb. 11 [⊕] 6 to 9 pm

Suggested Pattern: Hawaiian Star or Prairie Star

Prerequisite: Beginning Paper Piecing

LIGHT MY LAMPSHADES: Our newest generation of shades are daringly modern, strikingly beautiful (especially in batiks!), and wonderfully simple to cover. And the variety of trims makes the finishing touches a blast, whether you want funky and "hairy," elegantly beaded, or teeming with tassels.

Instructor: Heather Costello Tuition: \$39.00 LP Tuition: \$29.00

O Sun., Oct. 25 D 12 to 5 pm Suggested Pattern: Lamplights

MACHINE QUILTING FOREST STYLE: Why break the rules when you can make them? Join Jeanette and discover the REAL secrets behind the tools, techniques and "rools" of machine quilting—you'll gain the confidence and skill to obtain professional strength results at home.

Instructor: Jeanette Pitalo

Tuition: \$25.00 LP Tuition: \$15.00

C Thur., Oct. 22 ⊕ 6 to 9 pm
C Thur., Nov. 19 ⊕ 6 to 9 pm

Suggested Book: Machine Quilting or Machine Quilting Made Easy

POTLUCK PIECING PARTY: Pick your Friday night, whip up a batch of Grandma Susie's Slice & Dice Wasabi Frito Pie, gather up your quilting gear and fabric stash, and get on down to the Quilted Forest for four free-style hours of quilting fun: finishing the old, starting the new, stitching, stuffing, and munching all night long! And you get a FREE fat guarter for bringing something yummy to share!

Instructor: Nancy Ingerson Tuition: \$10.00

C Fri., Dec. 18 ⊕ 6 to 10 pm Suggested Pattern or Book: Any project you want to work on RUG HOOKING FOR QUILTERS: Join Lorraine for this fun 3 hour class,

to hook you on hooking! You'll learn a nifty no-sew technique for turning your fabric into continuous long strips, and all the little ins and outs of looping a lush and sturdy rug as scrappy or patterned as you like. (Ratted hair optional!)

Instructor: Lorraine Sherman
Tuition: \$25.00 LP Tuition: \$15.00
Sat., Nov. 14 © 10 am to 1 pm

Suggested Book: "The Happy (Rug) Hooker 2" or "Fabric Locker Hooking

SCRAP SACK: Banish those paper bags taped to your sewing table. Use two fat-quarters to create some visual fun or perhaps a matched accessory for your sewing area. Eileen will help you create a rice-filled pillow that holds its fabric sack conveniently on a table or the arm of a chair. You will want to make several for yourself and as gifts.

Instructor: Eileen Williamson Tuition: \$25.00

○ Sun., Sept. 13 ○ 1 to 4 pm C Wed., Dec. 2 ○ 6 to 9 pm Suggested Pattern: Scrap Sack

STAR BUILDER: Join Sylvia as she combines the fascinating techniques behind Laura Murray's StarBuilder process, in which you use beautiful and delicately patterned rubber templates to create custom-painted facets for a variety of stars. Or come play with stencilling, sponges, "paintstiks" and more, and be ready to create an infinite variety of shimmering surface textures.

Instructor: Sylvia Dorney Tuition: \$25.00 LP Tuition: \$15.00

O Sat., September 19 O 12 to 5 pm

Suggested Books: Fabulous Fabric Beads, Paintstiks on Fabric, Star Builder

template

START WITH A SWEATSHIRT: Find a set-in sleeve sweatshirt for a base and let our talented staff help you to coordinate the five needed fabrics. It's easy, with simple block piecing, sashing, and a bit of machine quilting, this stylish jacket is perfectly suited for cool evenings or NW weather. Both asymmetrical and center closing options are available.

Instructor: Eileen Williamson Tuition: \$59.00 LP Tuition: \$49.00

€ Wed., Sept. 9, 16, 23, 30 ⊕ 6 to 9 pm Suggested Book: Start With a Sweatshirt

TWINKLING TREE: Twinkle twinkle little tree—make lots of these for

you and me! Easy and fun, filled with lights (real ones or not), ornaments and gifts (probably not real ones), it's a good thing you'll have so much fun making it, because everyone that sees it is going to want one too!

Instructor: Cheryl Ennis

Tuition: \$45.00 LP Tuition: \$35.00

Wed., Sept. 9 © 9:30 am to 5:30 pm
Sat., Oct. 17 © 9:30 am to 5:30 pm
Wed., Nov. 11 © 9:30 am to 5:30 pm
Sat., Dec. 5 © 9:30 am to 5:30 pm
Suggested Pattern: Twinkling Tree





LP Tuition: \$15.00



RETREATS

Do You Need A Weekend Away?

How does a relaxing weekend trip to the coast or the forest sound? Interested? It's easier than you think. Join us on one of our quilt retreats. Spend 3 days sewing in a spacious, peaceful environment. Enjoy spectacular settings surrounded by fresh air, delicious food and most importantly, good company. Sign-up today to reserve a spot.

Fall at Camp Cascade, Mill City
1 - Friday through Sunday, October 16-18, 2009

2 - Friday through Sunday, October 23-25, 2009

Nestled under giant fir trees in the foothills of the Cascade Range, this popular small retreat with Karla Alexander and Sally Blankenship includes all meals, overnight accommodations and fun mini classes.

Price \$210.00 See store or our web site for details.

Winter At The Newport Shilo Friday through Sunday January 22-24, 2010

Oceanfront at the Newport Shilo – This retreat features several groups of "snapshot" classes with demonstrations of some of our newest hottest shop classes and classic requested techniques. Sign-up soon; this retreat fills early. \$245.00 (Includes Saturday night dinner & overnight accomodations)

Spring at Camp Cascade, Mill City March 26-28, 2010

Secluded, under giant fir trees, this popular small retreat with Karla Alexander and Sally Blankenship fills quickly. It includes all meals, overnight accommodations and fun mini classes.

\$215.00

INTERNET MYSTERY SCRAPPY SAMPLER III: An internet Block of the Month. Even a good mystery is better with a theme: Did she do it with Batiks? Did 1930's or Brights lead her down the path of intrigue? Was the butler responsible for the shockingly beautiful reds and blacks? Join us for six months of secretive sewing, deciphering subtly placed clues (oh, okay the clues are easy...) Print out clue sheets, once a month, September through March, you'll crack the case and come up with a lap guilt that reveals that someone was guilty of making six different blocks from an awesome set of scraps! (We'll have clue sheets in the shop for those not connected.) www.guiltedforest.com Free Patterns

CLASS POLICY: Please Pre-Register for Classes 503-363-7973 or Toll Free 1-877-700-2233. Payment of fees assures a place in class until we reach the maximum # of students. Phone orders will be gladly taken with a credit card. Full refunds will be given for cancellations received five days prior to the class UNLESS OTHERWISE NOTED ON SUPPLY SHEET. If we cancel a class, refunds will be promptly made. Our fabrics, supplies, products and classes are backed by our expert advice, service and guarantee of quality! We cannot guarantee your quilt or class satisfaction if you purchase supplies elsewhere. Our loyalty discount class price is for those students purchasing or bringing class supplies purchased here in the Forest.

= OK for beginner

= = OK if you've made 1 or 2 quilts

= Intermediate



QUILTOPIA

A WEEKEND OF QUILTED EVENTS

October 2-4, 2009

9th Annual Quilted Cottage Tour, \$15 or 2 for \$25

Sunday, October 4th, Noon – 5pm

Tour 4 One-of-a-Kind homes laden with extraordinary quilts! Visit all locations, Greenbaum's Quilted Forest & Whitlocks to be eligible for the drawing for a NEW SEWING MACHINE donated by Whitlocks Sew & Vac.

Quilted Forest -Quilt Show at the Mill, \$3

Fri-Sat, 10 am - 5 pm; Sunday Noon-5 pm Opportunity to show, sell, buy & view quilts!

Quilt Vendors, Quilted Lectures Thursday - Saturday

Hand Weaver's Show and Sale at Mission Mill Museum, Free October 2-3, 2009, 10 am - 5 pm

CHARTREUSE CHAMELEON Quilt Challenge at The Beanery on Liberty Street, Free

September-October, Beanery hours. Opportunity to participate!

Bush House Museum Vintage Quilt Show, \$4 Aug. 11th - Oct. 11th

Quilter's Tea at Historical Deepwood Estate, \$30

featuring Aprons in America by Bobbie Schaeffer: Sat. October 3, 11 am OR 2 pm

Quilt Turning at Marion County Historical Society, Free Fri. & Sat. Oct. 2 & 3, Noon & 3 pm

Tickets are on sale now for our

9th Annual Quilted Cottage Tour **Sunday October 4th**

Travel to four homes laden with quilts. Try your luck at winning a donation quilt and of course drop into the shop where we will have guest guilts on display. Get your ticket stamped at all six locations and you will be eligible to win a sewing machine donated by Whitlock's Sew and Vac. Net proceeds of this event will be donated to H.A.N.S. (Help Autism Now Society.) You'll really enjoy helping us sponsor this event! Home Tour Tickets tour are on sale now at \$15 each, 2 for \$25...

Directions and more info in the tour brochure, presented at the time of purchase. Entry forms for challenges and quilt show are available in the shop or on our web page: www.quiltedforest.com, click on Quiltopia 2009 on the homepage. To order tickets click on Classes and Events.

We're still going to Tuscany in October of 2010. The itinerary is up! Join us for 10 days of fun for \$3695.00. Sign up at www.sewmanyplaces.com, click on "online reservations," in the upper right corner and they'll call you back for credit card info.

We loved the African themed embroidered blocks so much we asked Jaien Beck, the founder of the non profit Ancient Ways, and the one who taught these Zimbabwean women, to teach us these basic, but endearing stitches with local folk art theme ideas. The stitches are done on basic black calico and we are eagerly awaiting our new DMC rack of floss. Don't miss this class; she's a busy lady.

Karla's new book, Color Shuffle, is due off the press in October; look for her class in this schedule and we'll have presales of the book, 20% off if you order before it arrives. I know that's a sight un-seen thing for a few of you, but enough of us know her or her style to make this promotion a lot of fun!

Quiltopia is coming! Enter your quilts in our show at the Mill or the Chartreuse Chameleon Challenge show at the Beanery, then, bring your friends out to see them. We love quilts made in our classes or "for-sale" at the show, don't be shy. Then, buy a ticket for the 9th Quilted Cottage Tour. The net proceeds go to help children with autism and we guarantee you'll be inspired to make new creations after you see these houses laden with quilts. One ticket holder wins a brand spankin' new sewing machine donated by Whitlocks Sew and Vac, better odds than the lottery, this is a good deal at last year's prices, \$15 or two for \$25. Also, check page 7 for two Quiltopia drawings.

We just finished classroom testing the new Mystery Scrappy Sampler III for the Internet. The first (September) block is up now and will continue October through March. A big thanks to my helpful students, the quilts are beautiful and several plan to be done and hung at our fall show at the Mill. (Click on FREE PATTERNS, www.quiltedforest.com)

If you're reading this before school starts, wander in any Thursday before 1pm and see the quilt campers finishing their twin sized quilts. Their color choices, and use of our fun designer fabrics has been phenomenal. And, of course, more of that fun fabric keeps arriving, too many collections to mention, but the Christmas groups are here and already cutting, with better than ever design combinations, how can they keep doing that?

Most of this flyer is about classes; we know you'll love the new ones and the other great ones are back. Remember the free classes fill quickly and look for the 4 new projects we've added to the Gifts Class. Read on, check out the Pinot Piecing and keep on quilting.

Just Beginning?

Go to p.3

Beginning Classes or look for one thimble (**) classes.

If you are downtown more than 2 hours, remember to use the Chemeketa Parkade.

It's free all day!

Enter to Win:

Two tickets to the Quilted Cottage Tour, October 4th – winners
will ride to the homes with Sylvia and Megan Dorney
Name:
Phone:
One entry per person: Drawing August 1st.

Enter to Win:

Two tickets to the tea at the Historic Deepwood Estate, October 3^{rd} .

Name:	
Phone:	
One entry per person: Drawing August 1st.	

FREE PATTERNS ON OUR WEB PAGE

Front and center of the home page, click on the Free Patterns right next to the red FREE SHIPPING box. Print off a pdf for our Pillowcase Pattern—The Burrito Method, a Watch Frog Pattern or one of two different mystery quilts. More to follow!! Come in if you're not connected.

Enter Quilts in the State Fair

This year first place winners will be displayed on the main floor "Quilt Walk." Entry forms due August 7th (available in the shop or www.oregonstatefair.org).

State Fair phone: 503-947-3220



240 Commercial Street NE Salem, Oregon 97301 RETURN SERVICE REQUESTED PRSRT STD U.S. POSTAGE PAID SALEM, OR PERMIT # 106



Visit our website: www.quiltedforest.com

FALL CLASSES 2009



LIVIN' LARGE

by Heather Mulder Peterson \$17.99

Eleven terrific designs for those bold and beautiful large scale prints. Several table runners and even a baby quilt enhance the beauty of the fabric without cutting it into small pieces. Fun sassy quilts in a reasonably priced package, great for quick gifts or to add a fun new easy artsy looking quilt to your own décor.



PJs, pillows, bags and more, this is a great book to use as a guide if you are helping a teen to sew this summer, or as a gift for a beginning sewer. Sara offers ideas for selling handmade gifts to family, friends and at fairs. Directions are clear with lots of pictures, safety tips and helpful "hints". Oh, did I mention, Sara is 13! Her bio makes this believable! Come take a look, the projects have a youthful fun style that makes you want to whip one up.





BOOK REVIEWS

The Best APRON BOOK Ever edited by Julie Johnson \$14.95

Great designs, from classic to vintage. These patterns are flexible and cover a wide range of sizes; you'll be sure to find more than one fun style to make. We've ordered extra as we can't seem to keep this book in stock.



• HOURS •

Monday • Friday • Saturday 9:30 am to 5:30 pm

Tuesday • Wednesday • Thursday 9:30 am to 8:00 pm

Sunday **Noon** to **5:00** pm

240 Commercial Street NE 503-363-7973 • 1-877-700-2233 E-mail: sylvia@quiltedforest.com Web: www.quiltedforest.com



September 2009

Sunday	Monday	Tuesday	Wednesday	Thursday	Friday	Saturday
		1	2	3	4	5
			First Wednesday			
6	7	8	9	10	11	12
			9:30am-5:30pm Twinkling			8:30-9:15am First Sat Sampler
			Tree			10am-1pm Loft Rugs
	LABOR DAY	6-8pm Let's Get Started	6-9pm Beg. 9-Patch A1 6-9pm Sweatshirt 1	6-9pm Hawaiian Star 1 of 6	6-10pm Potluck Piecing Party	10am-12pm Gifts to Share - Blankee
13		15	16	17	18	- bialikee 19
	11		10	1/	10	
						10am-5pm Color Added
1-4pm Beg. Paper Piecing			6-9pm Beg. 9-Patch A2			to Color
1-4pm Scrap Sack	21	6-9pm Log Cabin A1	6-9pm Sweatshirt 2	6-8pm GiftsPurselets	25	12-5pm Starbuilder
20	21	22	23	24	NW QUILTING EXPO	26
					NW QUILTING EXPO	
40.5			9:30am-5:30pm Halloween Tree			40 400
12-5pm Accidental Landscapes			6-9pm Beg. 9-Patch A3			10am-4:30pm Handquilting
1-4pm EQ- 6		6-9pm Log Cabin A2	6-9pm Sweatshirt 3	6-9pm Amazon Star 6 of 6		10am-5pm Beg. Bags
27	28	29	30			
			6-9pm Beg. 9-Patch A4			
12-5pm Sunday w/ Sally		6-9pm Log Cabin A3	6-9pm Sweatshirt 4			

October 2009

Sunday	Monday	Tuesday	Wednesday	Thursday	Friday	Saturday
				1	2	3
					QUILT SHOW AT MISSION	MILL
				6-9pm Beg. 9-Patch B1 6-8pm Gifts Pillow Cases		8:30-9:15am First Sat Sampler 10:30am to 5:30pm Father
				Pillows		Christmas Figure
QUILT SHOW AT MISSION MILL	5	6	7	8	9	10
QUILTED COTTAGE TOUR		6-9pm Log Cabin A4	First Wednesday Artful Brassiere	6-9pm Beg. 9-Patch B2	0.40 D. II I. Div. i	9:30am-5:30pm Halloween Tree
		6-9 pmFrench Braid Obsession 1	6-9pm Alpine Wonder 1	6-9pm Hawaiian Star 2 of 6	6-10pm Potluck Piecing Party	10am-5pm Cute as A Button Baby Jacket
11	12	13	14	15	16	17
						9:30am-5:30pm Twinkling Tree
12-5pm Floor Quilts		6-9pm Fun & Done 1 6-9 pmFrench Braid	6-9pm Bargello 1			10am-4pm Folk Art Embroidery
1-4pm It's a Wrap	10	Obsession 2	6-9pm Alpine Wonder 2	class room un-available	Fall Quilt Retreat at Camp C	
Fall Quilt Retreat at Camp Cascade 1	19	20	21	22	23 Fall Quilt Retreat at Camp C	24 Cascade 2
10am-5pm Color Added		C 0 5 9 D 0	C Once Alaina Mandago	6-7:30pm Pinot Piecing at Alessandro's Ristorante		10:30am-5:30pm Simply
to Color 1-4pm Forever Fusibles		6-9pm Fun & Done 2 6-8pm Gifts Ornaments	6-9pm Alpine Wonder 3 6-9pm Bargello 2	6-9pm Beg. 9-Patch B3 6-9pm Machine Quilting		Crazy Embellished 1 10am-5pm Beg. Bags
25	26	27	28	29	30	31
Fall Quilt Retreat at Camp Cascade 2	20	27	20			31
		6-9pm Fun & Done 3 6-9 pmFrench Braid	6-9pm Clothes on the Go 1		4-6pm Book Signing w/	
12-5pm Lampshade		Obsession 3	6-9pm Bargello 3	6-9pm Beg. 9-Patch B4	Karla	

November 2009

	Т	İ	UVCIIIDCI ZUU	i	r	
Sunday	Monday	Tuesday	Wednesday	Thursday	Friday	Saturday
1	2	3	4	5	6	7
						8:30-9:15am First Sat Sampler
		6-9pm Color Shuffle 1	6-9pm Beg. 9-Patch C1	6-9pm EQ- 6		10:30am-5:30pm Funky Four Patch
12-5pm Sunday w/ Sally	6-9pm Five Buck Finish	6-9 pm French Braid Obsession 4	6-9pm Clothes on the Go 2	6-9pm Penguin, Poinsettia or Flamingo Wall Quilt 1		10:30am-5:30pm Simply Crazy Embellished 2
8	9	10	11	12	13	14
12-5pm Quilt Smart 12-5pm Applique w/			9:30am-5:30pm Twinkling Tree 6-9pm Beg. 9-Patch C2 6-9pm Clothes on the	6-9pm Hawaiian Star 3 of 6 6-9pm Penguin, Poinsettia	6-10pm Potluck Piecing	10am-4:30pm Handquilting
Debbie		6-9 pm Color Shuffle 2	Go 3	or Flamingo Wall Quilt 2	Party	10am-1pm Rugs
15	16	17	18	19	20	21
						10am-5pm Color Added to Color
		6-9 pm Color Shuffle 3	6-9pm Beg. 9-Patch C3	6-9pm Penguin, Poinsettia or Flamingo Wall Quilt 3		9:30-11:30am Gifts Stockings
12-5pm Aprons	6-9 pm Beg. Paper Piecing	6-8pm Gifts Baked Potato BagHot Pads	6-9pm Clothes on the Go 4	6-9pm Machine Quilting		12-5pm Crazy Curves
22	23	24	25	26	27	28
12-5pm Accidental Landscapes		6-9 pm Color Shuffle 4		THANKSGIVING Shop Closed	Turkey Pop Day! 6-10pm Potluck Piecing Party	10am-1pm It's a Wrap
29	30	,			•	

December 2009

Sunday	Monday	Tuesday	Wednesday	Thursday	Friday	Saturday
		1	2	3	4	5
						8:30-9:15am First Sat
						Sampler
		C On an Dougland & Diadinas	6-9pm Beg. 9-Patch C4	C Onne Ciffe Charleines		9:30am-5:30pm Twinkling
6	7	6-9pm Borders & Bindings	6-9pm Scrap Sack	6-8pm Gifts Stockings	11	Tree 12
0	/	o	9	10	11	12
						10am-5pm Cute as A Button Baby Jacket
			6-8pm Gifts to Share -	6-9pm Hawaiian Star 4	6-10pm Potluck Piecing	2-5pm GiftsPurselets
		6-8pm Gifts Ornaments	Blankee	of 6	Party	10am-1pm It's a Wrap
13	14	15	16	17	18	19
					6-10pm Potluck Piecing Party	
20	21	22	23	24	-	26
				CHRISTMAS EVE		
				Open: 9:30am-4:00pm	CHRISTMAS	
				Орен. 9.30ант-4.00рн		
27	28	29	30	21		
2/	20	29	30	31		
			NEW VEARIOEVE			
			NEW YEAR'S EVE			
			Open: 9:30am-4:00pm			