# mericon™ Plant and Animal Identification Handbook

For identification of plant and animal matter in food or animal feed samples using real-time PCR



# **QIAGEN Sample and Assay Technologies**

QIAGEN is the leading provider of innovative sample and assay technologies, enabling the isolation and detection of contents of any biological sample. Our advanced, high-quality products and services ensure success from sample to result.

#### **QIAGEN** sets standards in:

- Purification of DNA, RNA, and proteins
- Nucleic acid and protein assays
- microRNA research and RNAi
- Automation of sample and assay technologies

Our mission is to enable you to achieve outstanding success and breakthroughs. For more information, visit <a href="www.qiagen.com">www.qiagen.com</a>.

# **Contents**

Kit	Contents	4
Sto	orage	6
Qυ	ality Control	6
Tec	chnical Assistance	7
Saf	fety Information	7
Intr	roduction	8
Equ	uipment and Reagents to Be Supplied by User	22
lmp	portant Notes	23
Pro	otocols	
	Detection of DNA from Specific Plants or Animals by Re PCR without ROX	eal-Time 25
	Detection of DNA from Specific Plants or Animals by Rewith ROX	eal-Time PCR 28
	Analyzing the Results	32
Tro	oubleshooting Guide	34
Ref	ferences	36
Ord	dering Information	37

# **Kit Contents**

	Plant and Animal Identification Assays le 1 for specific kits	(24)	(96)
Numbe	r of reactions	24	96
Yellow	mericon Assay*	2 x 12 reactions	1 x 96 reactions
Red	Positive Control DNA	20 reactions	20 reactions
	QuantiTect® Nucleic Acid Dilution Buffer	1.5 ml	1.5 ml
	RNase-Free Water	1.9 ml	1.9 ml
Blue	Multiplex PCR Master Mix <sup>†</sup>	2 x 130 μl	$1040~\mu$ l
	50x ROX Dye Solution	45 μl	$210\mu$ l
	Quick-Start Protocol	1	1

<sup>\*</sup> Contains target-specific primers and probes, as well as the internal control (IC)

<sup>&</sup>lt;sup>†</sup> Contains HotStarTaq<sup>®</sup> *Plus* DNA Polymerase, dedicated multiplex real-time PCR buffer, and dNTP mix (dATP, dCTP, dGTP, dTTP).

Table 1. mericon Plant and Animal Identification Assays

	Catalog no.	
Product name	(24)	(96)
mericon Soy Kit For specific detection of food components made from soy*	293013	293045
mericon Corn Kit For specific detection of food components made from corn*	293023	293025
mericon Apricot Kernels Kit For specific detection of food components made from apricot kernels*	293033	293035
mericon Pig Kit For specific detection of food components of pig origin*	292013	292015
mericon Cattle Kit For specific detection of food components of cattle origin*	292023	292025
mericon Chicken Kit For specific detection of food components of chicken origin*	292033	292035
mericon Turkey Kit For specific detection of food components of turkey origin*	292043	292045
mericon Ruminants Kit For specific detection of food components of ruminant origin*	292073	292075
mericon Sheep Kit For specific detection of food components of sheep origin*	292063	292065
mericon Goat Kit For specific detection of food components of goat origin*	292053	292055
mericon Horse Kit' For specific detection of food components of horse origin*	292143	292145

<sup>\*</sup> For more detailed information, see "Assay-specific information", starting page 11.

# **Storage**

mericon Plant and Animal Identification Assays are shipped on dry ice. Multiplex PCR Master Mix and ROX dye should be stored immediately at –20°C upon receipt, in a constant-temperature freezer. All remaining not reconstituted kit components should be stored at 2–8°C and protected from light. Stored under these conditions and handled correctly, assay performance remains unaffected until the date of expiration printed on the quality control label inside the kit box or envelope.

Reconstituted reagents of *mericon* Plant and Animal Identification Assays should be dispensed into aliquots to avoid more than 5 freeze–thaw cycles, and stored at 2–8°C for short-term storage (1 month) or –20°C for long-term storage.

# **Product Use Limitations**

mericon Plant and Animal Identification Assays are intended for molecular biology applications in food, animal feed, and pharmaceutical product testing. These products are not intended for the diagnosis, prevention, or treatment of a disease.

# **Product Warranty and Satisfaction Guarantee**

QIAGEN guarantees the performance of all products in the manner described in our product literature. The purchaser must determine the suitability of the product for its particular use. Should any product fail to perform satisfactorily due to any reason other than misuse, QIAGEN will replace it free of charge or refund the purchase price. We reserve the right to change, alter, or modify any product to enhance its performance and design. If a QIAGEN® product does not meet your expectations, simply call your local Technical Service Department or distributor. We will credit your account or exchange the product — as you wish. Separate conditions apply to QIAGEN scientific instruments, service products, and to products shipped on dry ice. Please inquire for more information.

A copy of QIAGEN terms and conditions can be obtained on request, and is also provided on the back of our invoices. If you have questions about product specifications or performance, please call QIAGEN Technical Services or your local distributor (see back cover or visit <a href="https://www.qiagen.com">www.qiagen.com</a>).

# **Quality Control**

In accordance with QIAGEN's ISO-certified Quality Management System, each lot of *mericon* Plant and Animal Identification Assays is tested against predetermined specifications to ensure consistent product quality.

# **Technical Assistance**

At QIAGEN, we pride ourselves on the quality and availability of our technical support. Our Technical Service Departments are staffed by experienced scientists with extensive practical and theoretical expertise in sample and assay technologies and the use of QIAGEN products. If you have any questions or experience any difficulties regarding *mericon* Plant and Animal Identification Assays or QIAGEN products in general, please do not hesitate to contact us.

QIAGEN customers are a major source of information regarding advanced or specialized uses of our products. This information is helpful to other scientists as well as to the researchers at QIAGEN. We therefore encourage you to contact us if you have any suggestions about product performance or new applications and techniques.

For technical assistance and more information, please see our Technical Support Center at <a href="https://www.qiagen.com/Support">www.qiagen.com/Support</a> or call one of the QIAGEN Technical Service Departments or local distributors (see back cover or visit www.qiagen.com).

# **Safety Information**

When working with chemicals, always wear a suitable lab coat, disposable gloves, and protective goggles. For more information, please consult the appropriate safety data sheets (SDSs). These are available online in convenient and compact PDF format at <a href="https://www.qiagen.com/safety">www.qiagen.com/safety</a> where you can find, view, and print the SDS for each QIAGEN kit and kit component.

# 24-hour emergency information

Emergency medical information in English, French, and German can be obtained 24 hours a day from:

Poison Information Center Mainz, Germany

Tel: +49-6131-19240

# Introduction

mericon Plant and Animal Identification Assays are a ready-to-use system for the detection of DNA sequences from specific animal or plant material found in food, animal feed, and pharmaceutical products using real-time polymerase chain reaction (PCR). These assays perform optimally on the Rotor-Gene® Q but have been validated for block thermal cyclers as well. The Multiplex PCR Master Mix included in each kit contains QIAGEN proprietary technology including HotStarTaq® Plus DNA Polymerase, patented multiplex PCR technology such as Factor MP, and fast cycling technology including Q-Bond®. Multiplex PCR Master Mix is also highly tolerant to PCR inhibitors.

Each *mericon* Assay is an optimized mixture of PCR primer sets for a plant- or animal-specific target sequence and an internal control (IC), plus probes labeled with 2 distinct fluorescent dyes (the test sample is detected with FAM<sup>®</sup> reporter [495/520 nm], and the internal control is detected with MAX<sup>™</sup> NHS Ester reporter [MAX; 524/557 nm]). In addition, each kit includes positive control DNA and all of the reagents necessary to perform the analysis.

# **Principle**

Detection of plant or animal material by the polymerase chain reaction (PCR) is based on the amplification of a genetic construct used in GMOs. In real-time PCR, the amplified product is detected via target-specific fluorescent probes that bind to the amplified product. Accumulation of PCR product results in an increased fluorescent signal from the bound probes. Monitoring the fluorescence intensities during the PCR run (i.e., in real time) allows the detection of the accumulating PCR product without having to re-open the reaction tubes after the PCR run.

The probes of mericon PCR Assays are sequence-specific oligonucleotides with a fluorophore and a quencher moiety attached. The fluorophore is at the 5' end of the probe, and the quencher moiety is located at the 3' end. If the target DNA sequence is present, the probe is cleaved by the 5'→3' exonuclease activity of HotStarTaq Plus DNA Polymerase during the extension phase of PCR. This separates the fluorophore and the quencher moiety resulting in a detectable fluorescence that is proportional to the amount of accumulated PCR product.

The PCR primer set for each assay is highly specific and targets a unique and conserved DNA region of the tested plant or animal that is verified bioinformatically and experimentally. Cross-reactivity has been bioinformatically investigated and thoroughly tested with a panel of selected targets for each mericon PCR Assay. Each assay can detect down to 10 target copies in a reaction.

Dedicated *mericon* sample preparation solutions are available from QIAGEN for a broad range of starting materials. These solutions were developed to complement the *mericon* PCR Assays, and provide a complete and efficient workflow for food safety testing.

#### HotStarTaq Plus DNA Polymerase

HotStarTaq *Plus* DNA Polymerase is a modified form of QIAGEN *Taq* DNA Polymerase. It is provided in an inactive state and has no enzymatic activity at ambient temperature. This prevents the formation of misprimed products and primer–dimers during reaction setup and the first denaturation step. Competition for reactants by PCR artifacts is therefore avoided, enabling high PCR specificity and accurate quantification. The enzyme is activated first at the start of a reaction by a 5-minute, 95°C incubation step, which enables reactions to be set up rapidly and conveniently at room temperature. In addition, the concentration of the polymerase in the master mix is optimized to allow short extension times in the combined annealing/extension step of each PCR cycle.

#### **Multiplex PCR Master Mix**

The Multiplex PCR Master Mix is specifically developed for fast-cycling, multiplex, real-time PCR using sequence-specific probes. A novel additive in the buffer, Q-Bond, allows short cycling times on standard cyclers and on fast cyclers with rapid ramping rates. Q-Bond increases the affinity of HotStarTaq Plus DNA Polymerase for short single-stranded DNA, reducing the time required for primer/probe annealing to a few seconds. The buffer also contains Factor MP, which facilitates multiplex PCR. This synthetic factor increases the local concentration of primers and probes at the DNA template and stabilizes specifically bound primers and probes, allowing efficient annealing and extension. In addition, the Multiplex PCR Buffer is carefully formulated to be highly tolerant to inhibitors commonly present in food.

## **QuantiTect Nucleic Acid Dilution Buffer**

QuantiTect Nucleic Acid Dilution Buffer is an optimized solution to dilute the nucleic acids used as positive controls for *mericon* PCR Assays. The buffer stabilizes DNA controls during dilution and reaction setup and prevents loss of nucleic acids on plastic surfaces, such as tubes or pipet tips. The buffer is ready to use and is free of DNases. Proper use of the buffer enables safe and accurate dilution of the small amounts of nucleic acids typically used as controls for analysis of nucleic acids. Aliquots of diluted positive control can be stored in QuantiTect Nucleic Acid Dilution Buffer at –15 to –30°C for up to 6 months. Repeated freezing and thawing should be avoided.

#### **ROX Dye Solution, 50x**

For certain real-time cyclers, the presence of ROX passive reference dye in real-time PCR compensates for non-PCR–related variations in fluorescence detection. The use of ROX dye is necessary for most instruments from Applied Biosystems® and is optional for Stratagene® cyclers from Agilent. ROX dye is not necessary for the Rotor-Gene® Q, LightCycler® systems from Roche, SmartCycler® instruments from Cepheid, and Bio-Rad instruments. ROX dye is provided in a 50x solution suitable for PCR instruments requiring a low ROX Dye concentration such as the Applied Biosystems models 7500 and 7500Fast. Instructions for using the dye are provided in the protocol "Detection of GMO DNA by real-time PCR with ROX" on page 28.

## Primer/probe mix with internal control

Each *mericon* PCR Assay includes rigorously designed primers and probes in a carefully balanced mix that amplify a target sequence and an internal control (IC) with high specificity. This internal control provides information regarding the presence of inhibitors in the tested samples and the overall success of the PCR. MAX NHS Ester is employed as the reporter dye for the internal control. With excitation/emission maxima of 524/557 nm and a non-fluorescent quencher (Iowa Black®), the MAX dye has a spectral profile comparable to HEX®, JOE®, or VIC®, and can be used with most real-time cyclers.

# **Assay-specific information**

## mericon Soy Kit

The mericon Soy Kit is designed for the detection of soy (Glycine max) in food, animal feed, and pharmaceutical products.

#### Limit of detection

The merican Soy Kit can detect down to 10 copies of target DNA in a reaction.

# **Specificity**

The *mericon* Soy Kit exhibits high specificity for soy and Roundup Ready soy. No cross-reactivity was observed with other plant or animal species or genetically modified organisms (Table 2), using 50 ng of the tested DNA.

Table 2. Results from cross-reactivity experiment\*

Genetic construct, GMO, or species	Result	Genetic construct, GMO, or species	Result
Soy	+	Roundup Ready soy	_
Potato	-	Cattle	-
Horse	-	Goat	-
Rye	-	Corn	-
Barley	_	Pig	_
Rice	-	Sheep	-
Canola	_	Wheat	_
Roundup Ready rice	-	CaMV	-
T25 corn	_	CGH351 corn	_
NK603 corn	-	Bt176 corn	-
Bt11 corn	_	MON 810 corn	-

<sup>\*</sup> Cross-reactivity experiments are ongoing. For up-to-date information, visit <a href="https://www.qiagen.com/mericonPathogens">www.qiagen.com/mericonPathogens</a>.

## mericon Corn Kit

The *mericon* Corn Kit is designed for the detection of corn in food, animal feed, and pharmaceutical products.

#### Limit of detection

The mericon Corn Kit can detect down to 10 copies of target DNA in a reaction.

# **Specificity**

The *mericon* Corn Kit exhibits high specificity for corn. No cross-reactivity was observed with other plant or animal species (Table 3), using 50 ng of the tested DNA.

Table 3. Results from cross-reactivity experiment\*

Species	Result	Species	Result
Corn	+	Sheep	_
Soy	-	Goat	-
Canola	_	Horse	_
Rice	-	Hazelnut	-
Potato	_	Pecan nut	_
Barley	-	Brazil nut	-
Wheat	_	Almond	_
Rye	-	Mustard	-
Cattle	_	Lupine	_
Pig	-		

<sup>\*</sup> Cross-reactivity experiments are ongoing. For up-to-date information, visit <a href="https://www.qiagen.com/mericonPathogens">www.qiagen.com/mericonPathogens</a>.

## mericon Apricot Kernels Kit

The *mericon* Apricot Kernels Kit is designed for the detection of apricot kernels in food, animal feed, and pharmaceutical products.

#### Limit of detection

The *mericon* Apricot Kernels Kit can detect down to 10 copies of target DNA in a reaction.

# **Specificity**

The *mericon* Apricot Kernels Kit exhibits high specificity for apricot. No cross-reactivity was observed with other plant or animal species (Table 4), using 50 ng of the tested DNA.

Table 4. Results from cross-reactivity experiment\*

Species	Result	Species	Result
Apricot South Africa	+	Apricot China (sweet)	+
Apricot Turkey	+	Apricot Iran	+
Apricot Greece	+	Apricot Syria	+
Almond	-	Potato	-
Peach	-	Barley	_
Plum	-	Wheat	-
Rice	_	Rye	_
Cherry	-	Cattle	-
Hazelnut	_	Pig	_
Peanut	-	Sheep	-
Walnut	_	Goat	_
Pecan nut	-	Horse	-
Corn	-	Celery	_
Canola	-	Mustard	-
Soy	_	Lupine	_

<sup>\*</sup> Cross-reactivity experiments are ongoing. For up-to-date information, visit <a href="https://www.qiagen.com/mericonPathogens">www.qiagen.com/mericonPathogens</a>.

## mericon Pig Kit

The mericon Pig Kit is designed for the detection of domesticated pig (Sus scrofa domestica) and wild boar (Sus scrofa) matter in food and in animal feed.

#### Limit of detection

The mericon Pig Kit can detect down to 10 copies of target DNA in a reaction.

## **Specificity**

The *mericon* Pig Kit exhibits high specificity for domesticated pig and wild boar. No cross-reactivity was observed with other animal species (Table 5), using 50 ng of the tested DNA.

Table 5. Results from cross-reactivity experiment\*

Species	Result	Species	Result
Domesticated pig	+	Chicken	-
Wild boar	+	Sheep	-
Turkey	_	Goat	_
Duck	-	Cattle	-
Goose	_	Horse	_
Deer	-	Ostrich	-
Kangaroo	_	Reindeer	_
Moose	-	Cod	-
Salmon	_		

<sup>\*</sup> Cross-reactivity experiments are ongoing. For up-to-date information, visit <a href="https://www.qiagen.com/mericonPathogens">www.qiagen.com/mericonPathogens</a>.

#### mericon Cattle Kit

The *mericon* Cattle Kit is designed for the detection of cattle matter (excluding water buffalo) in food and in animal feed.

#### Limit of detection

The *mericon* Cattle Kit can detect down to 10 copies of target DNA in a reaction.

# **Specificity**

The *mericon* Cattle Kit exhibits high specificity for cattle. No cross-reactivity was observed with other plant or animal species (Table 6), using 50 ng of the tested DNA.

Table 6. Results from cross-reactivity experiment\*

Species	Result	Species	Result
Cattle	+	Deer	_
Water buffalo	-	Cod	-
Turkey	-	Salmon	_
Chicken	-	Rabbit	-
Goose	-	Corn	-
Duck	-	Soy	-
Pig	-	Rice	-
Sheep	-	Wheat	-
Goat	_	Potato	_
Horse	-		

<sup>\*</sup> Cross-reactivity experiments are ongoing. For up-to-date information, visit www.qiagen.com/mericonPathogens.

#### mericon Chicken Kit

The *mericon* Chicken Kit is designed for the detection of chicken matter in food and in animal feed.

#### Limit of detection

The *mericon* Chicken Kit can detect down to 10 copies of target DNA in a reaction.

# **Specificity**

The *mericon* Chicken Kit exhibits high specificity for chicken. No cross-reactivity was observed with other animal species (Table 7), using 50 ng of the tested DNA.

Table 7. Results from cross-reactivity experiment\*

Genetic construct, GMO, or species	Result	Genetic construct, GMO, or species	Result
Chicken	+	Deer	_
Turkey	-	Cod	_
Goose	_	Water buffalo	_
Duck	-	Salmon	-
Ostrich	-	Rabbit	_
Cattle	-	Corn	_
Pig	-	Soy	_
Sheep	-	Rice	_
Goat	_	Wheat	_
Horse	-	Potato	-

<sup>\*</sup> Cross-reactivity experiments are ongoing. For up-to-date information, visit <a href="https://www.qiagen.com/mericonPathogens">www.qiagen.com/mericonPathogens</a>.

# mericon Turkey Kit

The *mericon* Turkey Kit is designed for the detection of turkey matter in food and in animal feed.

#### Limit of detection

The *mericon* Turkey Kit can detect down to 10 copies of target DNA in a reaction.

# **Specificity**

The *mericon* Turkey Kit exhibits high specificity for turkey. No cross-reactivity was observed with other animal species (Table 8), using 50 ng of the tested DNA.

Table 8. Results from cross-reactivity experiment\*

Species	Result	Species	Result
Turkey	+	Deer	_
Chicken	-	Cod	-
Goose	-	Water buffalo	-
Duck	-	Salmon	-
Ostrich	-	Rabbit	-
Cattle	-	Corn	-
Pig	-	Soy	-
Sheep	-	Rice	-
Goat	_	Wheat	-
Horse	-	Potato	-

<sup>\*</sup> Cross-reactivity experiments are ongoing. For up-to-date information, visit <a href="https://www.qiagen.com/mericonPathogens">www.qiagen.com/mericonPathogens</a>.

#### mericon Ruminants Kit

The *mericon* Ruminants Kit is designed for the detection of ruminant matter in food and in animal feed.

#### Limit of detection

The *mericon* Ruminants Kit can detect down to 10 copies of target DNA in a reaction.

# **Specificity**

The *mericon* Ruminants Kit exhibits high specificity for ruminants. No cross-reactivity was observed with other animal species (Table 9), using 50 ng of the tested DNA.

Table 9. Results from cross-reactivity experiment\*

Species	Result	Species	Result
Cattle	+	Water buffalo	+
Sheep	+	Goat	+
Deer	+	Salmon	_
Turkey	-	Rabbit	-
Chicken	_	Corn	-
Goose	_	Soy	-
Duck	_	Rice	-
Pig	-	Wheat	-
Horse	_	Potato	_
Cod	-		-

<sup>\*</sup> Cross-reactivity experiments are ongoing. For up-to-date information, visit www.qiagen.com/mericonPathogens.

# mericon Sheep Kit

The *mericon* Sheep Kit is designed for the detection of sheep matter in food and in animal feed.

#### Limit of detection

The *mericon* Sheep Kit can detect down to 10 copies of target DNA in a reaction.

# **Specificity**

The mericon Sheep Kit exhibits high specificity for sheep. No cross-reactivity was observed with other animal species (Table 10), using 50 ng of the tested DNA.

Table 10. Results from cross-reactivity experiment\*

Species	Result	Species	Result
Sheep	+	Water buffalo	_
Cattle	-	Goat	-
Deer	-	Salmon	_
Turkey	-	Rabbit	-
Chicken	-	Corn	_
Goose	-	Soy	-
Duck	-	Rice	_
Pig	-	Wheat	_
Horse	_	Potato	_
Cod	-		-

<sup>\*</sup> Cross-reactivity experiments are ongoing. For up-to-date information, visit <a href="https://www.giagen.com/mericonPathogens">www.giagen.com/mericonPathogens</a>.

#### mericon Goat Kit

The *mericon* Goat Kit is designed for the detection of goat matter in food and in animal feed.

#### Limit of detection

The mericon Goat Kit can detect down to 10 copies of target DNA in a reaction.

# **Specificity**

The mericon Goat Kit exhibits high specificity for goat. No cross-reactivity was observed with other animal species (Table 11), using 50 ng of the tested DNA.

Table 11. Results from cross-reactivity experiment\*

Species	Result	Species	Result
Goat	+	Water buffalo	_
Cattle	-	Sheep	-
Deer	-	Salmon	-
Turkey	-	Rabbit	-
Chicken	_	Corn	_
Goose	-	Soy	-
Duck	-	Rice	-
Pig	-	Wheat	-
Horse	-	Potato	-
Cod	-		-

<sup>\*</sup> Cross-reactivity experiments are ongoing. For up-to-date information, visit www.giagen.com/mericonPathogens.

#### mericon Horse Kit

The mericon Horse Kit is designed for the detection of horse matter in food and in animal feed.

#### Limit of detection

The *mericon* Horse Kit can detect down to 10 copies of target DNA in a reaction.

# **Specificity**

The mericon Horse Kit exhibits high specificity for horse. No cross-reactivity was observed with other animal species (Table 12), using 50 ng of the tested DNA.

Table 12. Results from cross-reactivity experiment\*

Species	Result	Species	Result
Horse	+	Water buffalo	_
Donkey	+	Goat	_
Cattle	-	Salmon	_
Deer	-	Rabbit	-
Turkey	-	Chicken	_
Goose	-	Soy	_
Duck	-	Rice	_
Pig	-	Wheat	_
Sheep	-	Potato	_
Cod	-	Corn	-

<sup>\*</sup> Cross-reactivity experiments are ongoing. For up-to-date information, visit www.qiagen.com/mericonPathogens.

# Equipment and Reagents to Be Supplied by User

When working with chemicals, always wear a suitable lab coat, disposable gloves, and protective goggles. For more information, consult the appropriate safety data sheets (SDSs), available from the product supplier.

- Nucleic acid isolation kit. We recommend the DNeasy® mericon Food Kit (see Ordering Information)
- Pipets (adjustable)\*
- Sterile pipet tips with filters
- Rotor-Gene Q or other real-time PCR instrument\* with fluorescence detection for approximately 520 nm (FAM fluorescence) and approximately 560 nm (for yellow dyes). See Table 13 on page 24 for examples.
- PCR plastics for the thermal cycler to be used.

  For Rotor-Gene Q: Strip Tubes and Caps, 0.1 ml, for use with 72-well rotor (cat. no. 981103 or 981106) or PCR Tubes, 0.2 ml, for use with 36-well rotor (cat. no. 981005 or 981008)<sup>†</sup>
- For Rotor-Gene Q: Loading Block 72 x 0.1 ml Tubes, cat. no. 9018901, or Loading Block 96 x 0.2 ml Tubes, cat. no. 9018905
- Tube rack
- Microcentrifuge\*
- Vortexer\*
- Ice bucket with ice or cooled Loading Block

<sup>\*</sup> Ensure that instruments have been checked and calibrated according to the manufacturer's recommendations. Use of yellow dye to detect the internal control of the *mericon* PCR Assays requires calibration on some instruments. See Table 4, page 14 for details.

# Important Notes

# **General precautions**

The user should always pay attention to the following:

- Use gloves as well as sterile pipet tips with filters.
- All materials and media possibly containing DNA of the tested plant or animal should be autoclaved for 20 min at 120°C.
- Store and extract positive materials (specimens, positive controls, and amplicons) separately from all other reagents, and add them to the reaction mix in a spatially separated facility.
- Thaw all components thoroughly at room temperature (15–25°C) before starting an assay.
- When thawed, mix the components (by pipetting repeatedly up and down or by pulse vortexing) and centrifuge briefly.

# Relevant assay controls

#### Internal control

Each vial of *mericon* Assay contains an internal control to detect possible PCR inhibition.

## **Negative PCR control**

Negative controls should be included in each analysis run to check for possible contamination of the *mericon* Assay during reaction setup. Instead of adding sample DNA to a reaction vial containing Multiplex PCR Master Mix, add the same volume of QuantiTect Nucleic Acid Dilution Buffer or RNase-free water.

#### Positive PCR control

Positive controls should be included in each analysis run to check the functionality of the Multiplex PCR Master Mix. Instead of adding sample DNA to a reaction vial containing Multiplex PCR Master Mix, add the same volume of the positive control included in the kit.

# Internal control calibration for real-time cyclers

MAX NHS Ester (MAX) dye is used to detect the internal control of *mericon* PCR Assays. Table 13 lists common thermal cyclers with their calibration requirement and the detection channel or filter set for this dye. Refer to the manufacturer's manual of the thermal cycler to be used for detailed calibration instructions.

Table 13. Calibration requirements and detection channel for MAX NHS Ester (MAX) dye

Thermal cycler	Dye calibration*	Filter suitable for MAX NHS Ester detection
Rotor-Gene Q Rotor-Gene 6000	Not required	Yellow
Applied Biosystems models 7000, 7300, 7500,7500 Fast 7700, 7900HT, StepOne™, StepOnePlus™	Required for new instruments <sup>†</sup>	VIC
Stratagene (Agilent) models Mx3005P®, Mx3000P®	Not required	Filter set 535/550 nm (HEX, JOE, VIC)

<sup>\*</sup> For information on detection channel settings for instruments not listed in Table 13, contact QIAGEN Technical Services.

<sup>&</sup>lt;sup>†</sup> If the instrument is new, a dye calibration for the individual channels (e.g., VIC) of the real-time cycler must be performed. See the manufacturer's manual for details on calibration.

# Protocol: Detection of DNA from Specific Plants or Animals by Real-Time PCR without ROX

## Important points before starting

- Before beginning the procedure, read "Important Notes", page 23.
- Take time to familiarize yourself with the Rotor-Gene Q or other real-time PCR instrument to be used before starting the protocol. See the instrument user manual.
- Make sure that at least one positive and one negative control are included per PCR run.

## Things to do before starting

Prepare the mericon Assay (tube with yellow lid).

**24-sample kit**: Add 130  $\mu$ l Multiplex PCR Master Mix (tube with blue lid) to each vial of *mericon* Assay (yellow lid). Mix by pipetting up and down 5 times or vortexing and centrifuge briefly.

**96-sample kit**: Add 1040  $\mu$ l Multiplex PCR Master Mix (tube with blue lid) to the vial of *mericon* Assay (yellow lid). Mix by pipetting up and down 5 times or vortexing and centrifuge briefly.

**Note**: If the reconstituted *mericon* Assay will not be used entirely in one assay run, make appropriate aliquots to avoid more than 5 freeze—thaw cycles, and store the aliquots at 2–8°C for short-term storage (1 month) or –20°C for long-term storage.

Dissolve the dried Positive Control DNA (tube with red lid). Add 200  $\mu$ l of QuantiTect Nucleic Acid Dilution Buffer to the vial and mix by pipetting up and down 5 times or vortexing. Centrifuge briefly.

**Note**: If the dissolved positive control will not be used entirely in one assay run, make appropriate aliquots to avoid more than 5 freeze—thaw cycles, and store the aliquots at 2–8°C for short-term storage (1 month) or –20°C for long-term storage.

Before each use, all reagents need to be thawed completely, mixed (by repeated up and down pipetting or by quick vortexing), and centrifuged briefly.

#### **Procedure**

1. Set up the sample and control reactions according to Table 14, page 26. Keep all samples and reaction tubes on ice during setup.

If using the Rotor-Gene Q, place the desired number of PCR tubes or strips into the adapters of the cooling block for the Rotor-Gene Q.

Table 14. Setup of sample and control reactions

Component	Sample	Positive PCR control	Negative PCR control
Reconstituted mericon Assay	10 <i>μ</i> Ι	10 <i>μ</i> Ι	10 <i>μ</i> l
Sample DNA	10 $\mu$ l	-	-
Dissolved Positive Control DNA	-	10 μΙ	-
QuantiTect Nucleic Acid Dilution Buffer or RNase-free water	-	-	10 <i>μ</i> l
Total volume	20 μΙ	20 μΙ	20 μΙ

2. Close the PCR tubes or strips and place them in the reaction chamber of the thermal cycler, securing them according to the instrument manual.

If using the Rotor-Gene Q, make sure that the locking ring is placed on top of the rotor to prevent accidental opening of the tubes during the run.

3. Program the thermal cycler. If using the Rotor-Gene Q or Rotor-Gene 6000, use the cycling protocol in Table 15 (page 27). For all other real-time cyclers, use the cycling protocol in Table 16 (page 27).

**Note**: For information on instrument detection settings for the MAX NHS Ester dye (MAX) used to detect the internal control of *mericon* Assays, see Table 17 on page 28.

- 4. For the Rotor-Gene Q or Rotor-Gene 6000 make sure that 'Perform Optimisation Before 1st Acquisition' in the Gain Optimisation menu is activated.
- 5. Start the PCR run.
- 6. Proceed to the protocol "Analyzing the Results" on page 32.

Table 15. Cycling protocol for Rotor-Gene Q or Rotor-Gene 6000

Step	Time	Temperature	Comments
Initial PCR activation step	5 min	95°C	Activation of HotStarTaq Plus DNA polymerase
3-step cycling:			
Denaturation	15 s	95°C	Data collection at 60°C
Annealing	15 s	60°C	Data collection at 60 C
Extension	10 s	72°C	
Number of cycles	45		
Detection	Reporter	Excitation/emi	ssion Channel
Target	FAM	495/520 nm	Green
Internal control	MAX	524/557 nm	Yellow

Table 16. Cycling protocol for real-time cyclers other than Rotor-Gene Q or Rotor-Gene 6000

Car		
perature Co	mments	
5°C Activation of Plus DNA p	of HotStarTaq polymerase	
	Data collection at 60°C	
	tion at ou C	
2°C		
ation/emission	Channel	
520 nm	Green (FAM)	
557 nm	Yellow (VIC) <sup>†</sup>	
	Plus DNA p	

<sup>\*</sup> For some instruments, the shortest annealing time possible is longer than 23 s (in the range of 32 s). Use the shortest annealing time permitted by the instrument.

<sup>&</sup>lt;sup>†</sup> See Table.13, page 24, for information on instrument-specific detection channel or filter set.

# Protocol: Detection of DNA from Specific Plants or Animals by Real-Time PCR with ROX

For certain real-time thermal cyclers, the use of a ROX passive reference dye during the PCR is necessary to compensate for variations in the fluorescence signal that are not related to the PCR.

## Important points before starting

- Before beginning the procedure, read "Important Notes", page 23.
- Take time to familiarize yourself with the real-time PCR instrument to be used before starting the protocol. See the instrument user manual.
- Make sure that at least one positive and one negative control are included per PCR run.

## Things to do before starting

Prepare the *mericon* Assay (tube with yellow lid) by adding Multiplex PCR Master Mix (tube with blue lid) and ROX dye to the tube(s) of *mericon* Assay according to Table 17. Mix by pipetting up and down 5 times or vortexing and centrifuge briefly.

**Note**: The 50x ROX Dye solution provided is suitable for PCR instruments, requiring a low ROX Dye concentration (Table 20). For PCR instruments requiring a high ROX Dye concentration please contact QIAGEN Technical Service.

Table 17. Components to add to the mericon Assay

Thermal cycler	Kit size	ROX dye	Multiplex PCR Master Mix
Applied Biosystems model 7500 and 7500 Fast	24 96	5.4 μl per vial 43.3 μl	130 μl per vial 1040 μl
Rotor-Gene models, Stratagene Mx models, LightCycler 480, SmartCycler models, Bio-Rad instruments	ROX r	eference dye not n	ecessary

**Note**: If the reconstituted *mericon* Assay will not be used entirely in one assay run, make appropriate aliquots to avoid more than 5 freeze—thaw cycles, and store the aliquots at 2–8°C for short-term storage (1 month) or –20°C for long-term storage.

Dissolve the dried Positive Control DNA (tube with red lid). Add 200  $\mu$ l of QuantiTect Nucleic Acid Dilution Buffer to the vial and mix by pipetting up and down 5 times or vortexing.

**Note**: If the dissolved positive control will not be used entirely in one assay run, make appropriate aliquots to avoid more than 5 freeze—thaw cycles, and store the aliquots at 2–8°C for short-term storage (1 month) or –20°C for long-term storage.

Before each use, all reagents need to be thawed completely, mixed (by repeated up and down pipetting or by quick vortexing), and centrifuged briefly.

#### **Procedure**

1. Set up the sample and control reactions according to Table 18 (page 29), depending on the thermal cycler to be used. Keep all samples and reaction tubes on ice during setup.

Table 18. Setup of sample and control reactions for PCR instruments requiring ROX Dye at a low concentration

Component	Sample	Positive PCR control	Negative PCR control
Reconstituted mericon Assay	10.4 $\mu$ l	10.4 <i>μ</i> l	10.4 <i>μ</i> l
Sample DNA	9.6 μl	-	-
Dissolved Positive Control DNA	_	9.6 μl	-
QuantiTect Nucleic Acid Dilution Buffer or RNase-free water	-	-	9.6 <i>μ</i> l
Total volume	20 μΙ	20 μΙ	20 μΙ

- 2. Close the PCR tubes or strips and place them in the reaction chamber of the thermal cycler, securing them according to the instrument manual.
- 3. Program the real-time cycler according to Table 19 (page 31).

  Note: For information on instrument detection settings for the MAX NHS Ester dye (MAX) used to detect the internal control of mericon Assays, see Table 13 on page 24.
- 4. Start the PCR run.
- 5. Proceed to the protocol "Analyzing the Results" on page 32.

Table 19. Cycling protocol for real-time cyclers using ROX reference dye

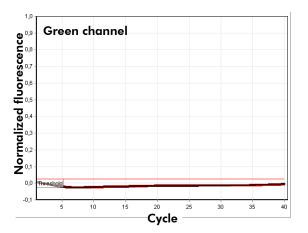
Step	Time	Temperature	Comments
Initial PCR activation step	5 min	95°C	Activation of HotStarTaq Plus DNA Polymerase
3-step cycling:			
Denaturation	15 s	95°C	Data collection at 60°C
Annealing	23 s*	60°C	Data collection at 60 C
Extension	10 s	72°C	
Number of cycles	45		
Detection	Reporter	Emission maxi	mum Channel
Target	FAM	520 nm	Green (FAM)
Internal control	MAX	560 nm	Yellow (VIC)†

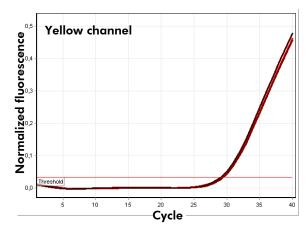
<sup>\*</sup> For some instruments, the shortest annealing time possible is longer than 23 s (in the range of 32 s). Use the shortest annealing time permitted by the instrument.

<sup>&</sup>lt;sup>†</sup> See Table 13, page 24, for information on instrument-specific detection channel or filter set.

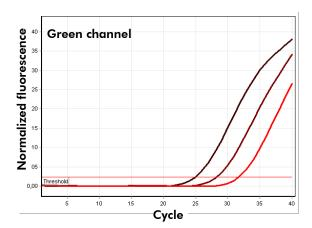
# **Protocol: Analyzing the Results**

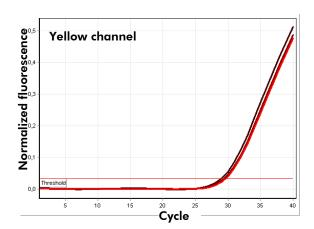
Determining the presence or absence of DNA from genetically modified organisms (GMO) is carried out based on the amplification of the target sequence and is visualized in real time on the amplification plot generated by the application software of the real-time PCR instrument used. A positive result is visible as a final point on the fluorescence curve that lies clearly above the threshold. Figures 1–3 are examples of possible outcomes, which are summarized in Table 20 (page 21).



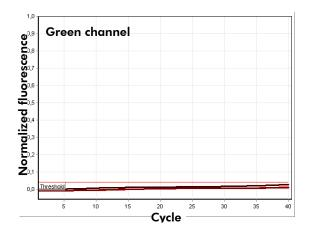


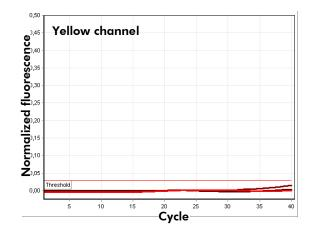
**Figure 1. The sample is negative for the tested plant or animal.** The 3 sample curves in the green channel (left) are at the baseline and below a preset threshold. The corresponding curves of the internal control in the yellow channel (right) are above the threshold, indicating that the PCR was successful.





**Figure 2. The sample is positive for the tested plant or animal.** The 3 sample curves in the green channel (left) and the corresponding curves of the internal control in the yellow channel (right) are above a preset threshold indicating the presence of target DNA in the sample and a successful PCR.





**Figure 3. The PCR is inhibited**. There is no amplification of the three samples in the green channel (left) or the internal control in the yellow channel (right). All curves lie along the baseline and do not exceed a preset threshold.

Table 20. Summary of possible outcomes

Amplification of internal control	Amplification of sample	Result
+	+	Sample is positive
+	-	Sample is negative
-	-	PCR failed

Partial inhibition of the PCR due to the presence of detectable but tolerable concentrations of inhibitors in the samples is typically indicated by a shift of the internal control to higher cycle thresholds ( $C_T$ ) values. As a guideline, the uninhibited internal control should give a cycle threshold value ranging between 28 and 32. A cycle threshold value above 33 indicates inhibition.

In the event of PCR inhibition, dilute the extracted samples 1:10 with RNase-free water and repeat the test.

If DNA template concentration in the PCR reaction is very high, a shift of the Internal Control to lower cycle values may occur, which does not influence its sensitivity toward PCR inhibitors or amplification of the target DNA.

# **Troubleshooting Guide**

This troubleshooting guide may be helpful in solving any problems that may arise. For more information, see also the Frequently Asked Questions page at our Technical Support Center: <a href="www.qiagen.com/FAQ/FAQList.aspx">www.qiagen.com/FAQ/FAQList.aspx</a>. The scientists in QIAGEN Technical Services are always happy to answer any questions you may have about either the information and protocol in this handbook or sample and assay technologies (for contact information, see back cover or visit <a href="www.qiagen.com">www.qiagen.com</a>).

## Comments and suggestions

# No signal with positive control

 a) The selected fluorescence channel for PCR data analysis does not comply with the protocol For data analysis, select the green channel (FAM) for the samples and the yellow channel (VIC or corresponding filter set) for the internal control. See Table 15 or Table 16 on page 27, or Table 19 on page 31. For Applied Biosystems software, the channel for the internal control is specified during calibration with MAX NHS Ester dye. Refer to the manufacturer's manual of the cycler to be used.

b) Incorrect programming of the real-time PCR instrument

Compare the temperature profile with the protocol. See Table 15 or Table 16.on page 27, or Table 19 on page 31. Refer to the manufacturer's manual of the cycler to be used.

c) Incorrect configuration of the PCR

Check that reactions were set up according to Table 14. (page 26) or Table 18 (page 29). Repeat the PCR, if necessary.

d) The storage conditions for one or more kit components did not comply with the instructions given in "Storage" (page 6) Check the storage conditions and the expiration date (see the kit label) of the reagents and use a new kit, if necessary.

e) The *mericon* PCR Assay has expired

Check the storage conditions and the expiration date (see the kit label) of the reagents and use a new kit, if necessary.

## Comments and suggestions

#### Weak or no signal in the internal amplification control

 a) The PCR conditions do not comply with the protocol Check that PCR conditions match the cycling protocols in Table 15 or Table 16.on page 27, or

Table 19 on page 32. Repeat the PCR with corrected settings, if necessary.

b) The PCR was inhibited

Use the recommended DNA isolation method and closely follow the manufacturer's instructions. QIAGEN offers dedicated sample preparation kits developed to complement mericon PCR Assays, and provides a complete and efficient workflow for food safety testing.

c) The storage conditions for one or more kit components did not comply with the instructions given in "Storage" (page 6) Check the storage conditions and the expiration date (see the kit label) of the reagents and use a new kit, if necessary.

d) The mericon PCR Assay has expired

Check the storage conditions and the expiration date (see the kit label) of the reagents and use a new kit, if necessary.

## Signals present for the negative controls

a) Contamination occurred during PCR setup Repeat the PCR with new reagents in replicates.

If possible, close the PCR tubes directly after addition of the sample to be tested.

Make sure to pipet the positive controls last.

Make sure that the work space and instruments are decontaminated at regular intervals.

b) Contamination occurred during extraction

Repeat the extraction and PCR of the sample to be tested using new reagents.

Make sure that the work space and instruments are decontaminated at regular intervals.

# References

QIAGEN maintains a large, up-to-date online database of scientific publications utilizing QIAGEN products. Comprehensive search options allow you to find the articles you need, either by a simple keyword search or by specifying the application, research area, title, etc.

For a complete list of references, visit the QIAGEN Reference Database online at <a href="https://www.qiagen.com/RefDB/search.asp">www.qiagen.com/RefDB/search.asp</a> or contact QIAGEN Technical Services or your local distributor.

# **Ordering Information**

Product	Contents	Cat. no.
mericon Soy Kit (24)*	For 24 reactions: PCR Assay Soy, Positive Control, Multiplex PCR Master Mix, QuantiTect Nucleic Acid Dilution Buffer, RNase-Free Water, 50x ROX Dye Solution	293013
mericon Corn Kit (24)*	For 24 reactions: PCR Assay Corn, Positive Control, Multiplex PCR Master Mix, QuantiTect Nucleic Acid Dilution Buffer, RNase-Free Water, 50x ROX Dye Solution	293023
mericon Apricot Kernels Kit (24)*	For 24 reactions: PCR Assay Apricot Kernels, Positive Control, Multiplex PCR Master Mix, QuantiTect Nucleic Acid Dilution Buffer, RNase-Free Water, 50x ROX Dye Solution	293033
mericon Pig Kit (24)*	For 24 reactions: PCR Assay Pig, Positive Control, Multiplex PCR Master Mix, QuantiTect Nucleic Acid Dilution Buffer, RNase-Free Water, 50x ROX Dye Solution	292013
mericon Cattle Kit (24)*	For 24 reactions: PCR Assay Cattle, Positive Control, Multiplex PCR Master Mix, QuantiTect Nucleic Acid Dilution Buffer, RNase-Free Water, 50x ROX Dye Solution	292023
mericon Chicken Kit (24)*	For 24 reactions: PCR Assay Chicken, Positive Control, Multiplex PCR Master Mix, QuantiTect Nucleic Acid Dilution Buffer, RNase-Free Water, 50x ROX Dye Solution	292033
mericon Turkey Kit (24)*	For 24 reactions: PCR Assay Turkey, Positive Control, Multiplex PCR Master Mix, QuantiTect Nucleic Acid Dilution Buffer, RNase-Free Water, 50x ROX Dye Solution	292043

<sup>\*</sup> Larger kit sizes available; please inquire.

Product	Contents	Cat. no.
mericon Ruminant Kit (24)*	For 24 reactions: PCR Assay Turkey, Positive Control, Multiplex PCR Master Mix, QuantiTect Nucleic Acid Dilution Buffer, RNase-Free Water, 50x ROX Dye Solution	292073
mericon Sheep Kit (24)*	For 24 reactions: PCR Assay Turkey, Positive Control, Multiplex PCR Master Mix, QuantiTect Nucleic Acid Dilution Buffer, RNase-Free Water, 50x ROX Dye Solution	292063
mericon Goat Kit (24)*	For 24 reactions: PCR Assay Turkey, Positive Control, Multiplex PCR Master Mix, QuantiTect Nucleic Acid Dilution Buffer, RNase-Free Water, 50x ROX Dye Solution	292053
mericon Horse Kit (24)*	For 24 reactions: PCR Assay Turkey, Positive Control, Multiplex PCR Master Mix, QuantiTect Nucleic Acid Dilution Buffer, RNase-Free Water, 50x ROX Dye Solution	292143
Related products		
mericon GMO Detection	n Assays	
mericon Screen 35S Kit (24)*	For 24 reactions: PCR Assay Screen 35S, Positive Control, Multiplex PCR Master Mix, QuantiTect Nucleic Acid Dilution Buffer, RNase-Free Water, 50x ROX Dye Solution	291013
mericon Screen Nos Kit (24)*	For 24 reactions: PCR Assay Screen Nos, Positive Control, Multiplex PCR Master Mix, QuantiTect Nucleic Acid Dilution Buffer, RNase-Free Water, 50x ROX Dye Solution	291043

<sup>\*</sup> Larger kit sizes available; please inquire

Product	Contents	Cat. no.	
mericon RR Soy (24)*	For 24 reactions: PCR Assay RR Soy, Positive Control, Multiplex PCR Master Mix, QuantiTect Nucleic Acid Dilution Buffer, RNase-Free Water, 50x ROX Dye Solution	291113	
mericon GMO Screen 35S-pat (24)*	For 24 reactions: PCR Assay GMO Screen 35S-pat, Positive Control, Multiplex PCR Master Mix, QuantiTect Nucleic Acid Dilution Buffer, RNase- Free Water, 50x ROX Dye Solution	291023	
mericon GMO Screen CTP2-CP4EPSPS (24)*	For 24 reactions: PCR Assay GMO Screen CTP2-CP4EPSPS, Positive Control, Multiplex PCR Master Mix, QuantiTect Nucleic Acid Dilution Buffer, RNase-Free Water, 50x ROX Dye Solution	291053	
mericon GMO Screen bar (24)*	For 24 reactions: PCR Assay GMO Screen bar, Positive Control, Multiplex PCR Master Mix, QuantiTect Nucleic Acid Dilution Buffer, RNase-Free Water, 50x ROX Dye Solution	291063	
mericon Mon 810 Corn (24)*	For 24 reactions: PCR Assay Mon 810 Corn, Positive Control, Multiplex PCR Master Mix, QuantiTect Nucleic Acid Dilution Buffer, RNase-Free Water, 50x ROX Dye Solution	291073	
mericon Quant GMO Detection Assays			
mericon Quant Roundup Ready Soy (48)	For 48 reactions: PCR Assay Quant RR Soy, PCR Assay Ref. System Quant RR Soy, Quant Control DNA Quant RR Soy, Standard DNA Quant RR Soy, Multiplex PCR Master Mix, QuantiTect Nucleic Acid Dilution Buffer, RNase- Free Water, 50x ROX Dye Solution	291514	

<sup>\*</sup> Larger kit sizes available; please inquire

Product	Contents	Cat. no.
mericon Quant MON 810 (48)	For 48 reactions: PCR Assay Quant MON 810, PCR Assay Ref. System Quant MON 810, Quant Control DNA Quant MON 810, Standard DNA Quant MON 810, Multiplex PCR Master Mix, QuantiTect Nucleic Acid Dilution Buffer, RNase-Free Water, 50x ROX Dye Solution	291524
mericon Pathogen Dete	ection Assays	
mericon Listeria spp (24)*	For 24 reactions: PCR Assay Listeria spp, Positive Control, Multiplex PCR Master Mix, QuantiTect Nucleic Acid Dilution Buffer, RNase-Free Water, 50x ROX Dye Solution	290123
mericon Salmonella spp Kit (24)*	For 24 reactions: PCR Assay Salmonella spp, Positive Control, Multiplex PCR Master Mix, QuantiTect Nucleic Acid Dilution Buffer, RNase-Free Water, 50x ROX Dye Solution	290013
mericon L. monocytogenes Kit (24)*	For 24 reactions: PCR Assay L. monocytogenes, Positive Control, Multiplex PCR Master Mix, QuantiTect Nucleic Acid Dilution Buffer, RNase- Free Water, 50x ROX Dye Solution	290023
mericon Campylobacter spp Kit (24)*	For 24 reactions: PCR Assay Campylobacter spp, Positive Control, Multiplex PCR Master Mix, QuantiTect Nucleic Acid Dilution Buffer, RNase- Free Water, 50x ROX Dye Solution	290033
mericon Campylobacter triple Kit (24)*	For 24 reactions: PCR Assay Campylobacter triple, Positive Control, Multiplex PCR Master Mix, QuantiTect Nucleic Acid Dilution Buffer, RNase- Free Water, 50x ROX Dye Solution	290043
mericon VTEC stx1/2 Kit (24)*	For 24 reactions: PCR Assay VTEC stx1/2, Positive Control, Multiplex PCR Master Mix, QuantiTect Nucleic Acid Dilution Buffer, RNase-Free Water, 50x ROX Dye Solution	290053

Product	Contents	Cat. no.	
mericon Cronobacter spp Kit (24)*	For 24 reactions: PCR Assay Cronobacter spp, Positive Control, Multiplex PCR Master Mix, QuantiTect Nucleic Acid Dilution Buffer, RNase- Free Water, 50x ROX Dye Solution	290063	
mericon S. aureus Kit (24)*	For 24 reactions: PCR Assay S. aureus, Positive Control, Multiplex PCR Master Mix, QuantiTect Nucleic Acid Dilution Buffer, RNase-Free Water, 50x ROX Dye Solution	290073	
mericon Quant Legionella spp Kit (96)*	For 24 reactions: PCR Assay Legionella spp, Positive Control, Multiplex PCR Master Mix, QuantiTect Nucleic Acid Dilution Buffer, RNase-Free Water, 50x ROX Dye Solution	290083	
mericon Quant L. pneumophila Kit (96)*	For 24 reactions: PCR Assay L. pneumophila, Positive Control, Multiplex PCR Master Mix, QuantiTect Nucleic Acid Dilution Buffer, RNase-Free Water, 50x ROX Dye Solution	290093	
mericon Shigella spp Kit (24)*	For 24 reactions: PCR Assay Shigella spp, Positive Control, Multiplex PCR Master Mix, QuantiTect Nucleic Acid Dilution Buffer, RNase-Free Water, 50x ROX Dye Solution	290103	
mericon Y. enterocolitica Kit (24)*	For 24 reactions: PCR Assay Y. enterocolitica, Positive Control, Multiplex PCR Master Mix, QuantiTect Nucleic Acid Dilution Buffer, RNase- Free Water, 50x ROX Dye Solution	290113	
mericon sample preparation kits			
DNeasy <i>mericon</i> Food Kit (50)	50 QIAquick® Spin Columns, Proteinase K, buffers	69514	
mericon DNA Bacteria Kit (100)	Fast Lysis Buffer	69525	

<sup>\*</sup> Larger kit sizes available; please inquire.

<sup>\*</sup> Larger kit sizes available; please inquire.

Product	Contents	Cat. no.
mericon DNA Bacteria Plus Kit (50)	50 Pathogen Lysis Tubes L, Fast Lysis Buffer	69534
Instrumentation		
Rotor-Gene Q 5plex	Real-time PCR cycler with 5 channels (green, yellow, orange, red, crimson), laptop computer, software, accessories, 1-year warranty on parts and labor	Inquire

For up-to-date licensing information and product-specific disclaimers, see the respective QIAGEN kit handbook or user manual. QIAGEN kit handbooks and user manuals are available at <a href="https://www.qiagen.com">www.qiagen.com</a> or can be requested from QIAGEN Technical Services or your local distributor.

Trademarks: QIAGEN®, QIAquick®, DNeasy®, HotStarTaq®, mericon™, Q-Bond®, QuantiTect®, Rotor-Gene® (QIAGEN Group); Mx3005P®, Mx3000P®, Stratagene® (Agilent Technologies); SmartCycler® (Cepheid); Roche® (Hoffman-La Roche, Inc.); Iowa Black®, MAX™ (Integrated DNA Technologies, Inc.); Applied Biosystems®, FAM®, HEX®, JOE®, StepOne™, StepOnePlus™, VIC® (Life Technologies); LightCycler® (Roche Group).

Developed by: ifp Institut für Produktqualität, Teltowkanalstr. 2, 12247 Berlin, Germany. www.produktqualitaet.com

#### **Limited License Agreement**

Use of this product signifies the agreement of any purchaser or user of the mericon Plant and Animal Identification Assays to the following terms:

- 1. The mericon Plant and Animal Identification Assays may be used solely in accordance with the mericon Plant and Animal Identification Handbook and for use with components contained in the Kit only. QIAGEN grants no license under any of its intellectual property to use or incorporate the enclosed components of this Kit with any components not included within this Kit except as described in the mericon Plant and Animal Identification Handbook and additional protocols available at <a href="https://www.qiagen.com">www.qiagen.com</a>.
- 2. Other than expressly stated licenses, QIAGEN makes no warranty that this Kit and/or its use(s) do not infringe the rights of third-parties.
- 3. This Kit and its components are licensed for one-time use and may not be reused, refurbished, or resold.
- 4. QIAGEN specifically disclaims any other licenses, expressed or implied other than those expressly stated.
- 5. The purchaser and user of the Kit agree not to take or permit anyone else to take any steps that could lead to or facilitate any acts prohibited above. QIAGEN may enforce the prohibitions of this Limited License Agreement in any Court, and shall recover all its investigative and Court costs, including attorney fees, in any action to enforce this Limited License Agreement or any of its intellectual property rights relating to the Kit and/or its components.

For updated license terms, see  $\underline{www.qiagen.com}.$ 

#### NOTICE TO PURCHASER: LIMITED LICENSE

The purchase price of this product includes a limited, non-transferable license under some or all of US. Patents Nos. 5,210,015, 5,487,972, 5,476,774, 5,219,727, and 5,804,375 or corresponding patent claims outside the United States, owned by Roche Molecular Systems, Inc. or F. Hoffmann-La Roche Ltd, and US. Patents Nos. 5,538,848, 5,723,591, 5,876,930, 6,030,787, and 6,258,569 and corresponding patent claims outside the United States, owned by Applera Corporation, to use only this amount of product to practice the 5' nuclease process solely in the Food Testing Applications Field, including reporting results of purchaser's activities for a fee or other commercial consideration and also for the purchaser's own internal research. No right under any other patent claims (such as apparatus or system claims in US. Patent No. 6,814,934) and no right to use this product for any other purpose, is hereby granted expressly, by implication or by estoppel. Further information on purchasing licenses may be obtained by contacting the Director of Licensing, Applied Biosystems, 850 Lincoln Center Drive, Foster City, California 94404, USA.

License Probe manufactured by Integrated DNA Technologies, Inc. under license from Applied Biosystems. License Probe incorporates IDT's Iowa Black quencher technology and is accompanied by a limited research use only license from IDT.

© 2012-2013 QIAGEN, all rights reserved.

#### www.qiagen.com

Australia = Orders 03-9840-9800 = Fax 03-9840-9888 = Technical 1-800-243-066

**Austria** Orders 0800/28-10-10 Fax 0800/28-10-19 Technical 0800/28-10-11

**Belgium** • Orders 0800-79612 • Fax 0800-79611 • Technical 0800-79556

**Brazil** Orders 0800-557779 Fax 55-11-5079-4001 Technical 0800-557779

Canada = Orders 800-572-9613 = Fax 800-713-5951 = Technical 800-DNA-PREP (800-362-7737)

China - Orders 021-3865-3865 - Fax 021-3865-3965 - Technical 800-988-0325

**Denmark** • Orders 80-885945 • Fax 80-885944 • Technical 80-885942

Finland • Orders 0800-914416 • Fax 0800-914415 • Technical 0800-914413

France = Orders 01-60-920-926 = Fax 01-60-920-925 = Technical 01-60-920-930 = Offers 01-60-920-928

Germany Orders 02103-29-12000 Fax 02103-29-22000 Technical 02103-29-12400

Hong Kong = Orders 800 933 965 = Fax 800 930 439 = Technical 800 930 425

**Ireland =** Orders 1800 555 049 **=** Fax 1800 555 048 **=** Technical 1800 555 061

Italy = Orders 02-33430-420 = Fax 02-33430-426 = Technical 800-787980

**Japan** Telephone 03-6890-7300 Fax 03-5547-0818 Technical 03-6890-7300

**Korea (South) =** Orders 1544 7145 = Fax 1544 7146 = Technical 1544 7145

**Luxembourg** Orders 8002-2076 Fax 8002-2073 Technical 8002-2067

**Mexico** ■ Orders 01-800-7742-639 ■ Fax 01-800-1122-330 ■ Technical 01-800-7742-639

The Netherlands = Orders 0800-0229592 = Fax 0800-0229593 = Technical 0800-0229602

**Norway** Orders 800-18859 Fax 800-18817 Technical 800-18712

**Singapore** • Orders 65-67775366 • Fax 65-67785177 • Technical 65-67775366

**Spain** Orders 91-630-7050 Fax 91-630-5145 Technical 91-630-7050

**Sweden** ■ Orders 020-790282 ■ Fax 020-790582 ■ Technical 020-798328

**Switzerland** Orders 055-254-22-11 Fax 055-254-22-13 Technical 055-254-22-12

**UK** • Orders 01293-422-911 • Fax 01293-422-922 • Technical 01293-422-999

**USA** ■ Orders 800-426-8157 ■ Fax 800-718-2056 ■ Technical 800-DNA-PREP (800-362-7737)



# Sample & Assay Technologies