



NHM Writer

Features:

- Context sensitive key preview
- Enables "Regional Language Support" without need of "Windows CD".
- Extendable to more encodings & Keyboard layouts for any language.
- "Windows Text Services" for smooth typing of Unicode in MS Office applications.

Technical Specifications:

- Keymaps in an easy XMLStructure that makes NHM Writer extendable to any language easily
- Works with Windows 2003/XP & Vista
- Fast, Compact and Effective tool with file size less than 1 MB
- Automatic Update
- One Tool with 36 Keymaps (9 Encodings in 4 Keyboard layouts) for Tamil

Encodings:

Unicode, TSCII, Tab, Tam, Diacritic, Bamini, Softview, Shreelipi and Vanavil.

Keyboard Layouts:

Tamil99, Phonetic, OldTypewriter & Bamini

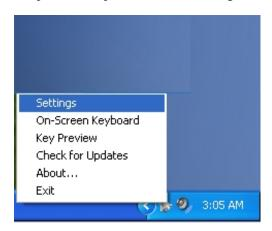




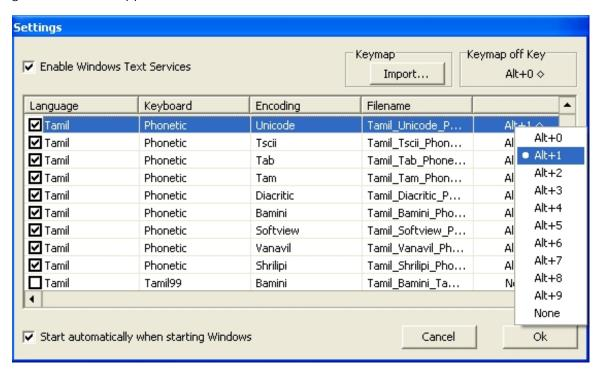
Settings

To change NHM Writer's default setting:

Right Click NHM Writer icon on the System Tray -> Select 'Settings' in the pop up menu.



A 'Settings' Window will appear as below.



- Set toggle keys for different Keymaps and Off key by clicking on the same.
- Additional Keymaps can be added using *Import...* button.

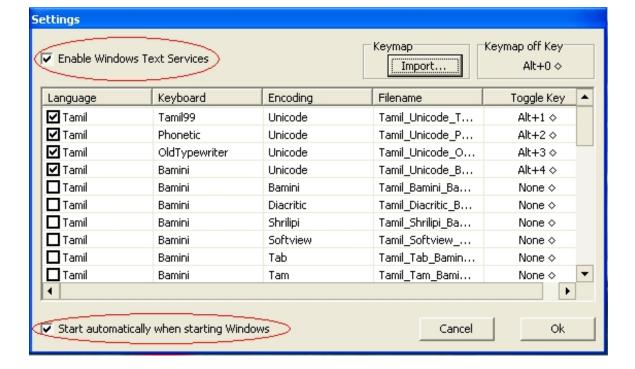
Note: Same toggle key cannot be for more than one encoding.

Enable windows Text Services

For smooth typing of Unicode in MS Office applications

Start automatically when starting Windows

Enable to start the NHM Writer automatically on Windows startup.

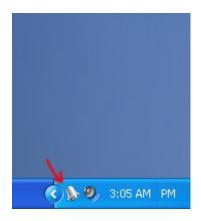






How To type?

Start NHM Writer. NHM Writer will be be placed in system tray as shown below.



Left Click the NHM Writer icon, a Popup with available keymaps will appear as shown below.

Alt+0 Keymap off

Alt+1 Tamil Typewriter Tam

Alt+2 Tamil Phonetic Softview

Alt+3 Tamil Phonetic Unicode

Alt+4 Tamil Phonetic Tam

How to type?

- * Open any application (like MS Word, Pagemaker, Indesign etc.)
- * Select the desired Keymap either using toggle keys or using left click menu.
- * Start typing.

Note: Keymap is a definition file of mapping keys in a keyboard layout to characters of a particular language encoding

* NHM Writer recommends "Tamil99" typing method for Tamil.



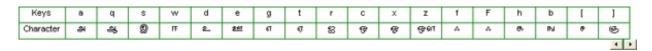


Key Preview

If you are not sure about the keyboard layout that you are typing, you can use this feature. Select Key Preview from right click popup menu.



Key Preview window



Context sensitive Key Preview helps you to understand and practice any keyboard layout easily.

* NHM Writer recommends "Tamil99" typing method for Tamil.





On-Screen Keyboard

On Screen keyboard displays the keyboard layout for any keymap.

To get On-Screen Keyboard,

Right click on NHM Writer icon -> Select On-Screen Keyboard.



Below given is the sreenshot of Tamil99 Keyboard Layout Method.



Note: On-Screen Keyboard is for viewing purpose only and charaters cannot be generated by clicking on it.

* NHM Writer recommends "Tamil99" typing method for Tamil.





New Horizon Media Pvt Ltd

New Horizon Media is a publishing house set up in 2004 in Chennai, India, with the mission of enlightening minds and enriching lives, of the huge audience of over one billion Indians in India.

We aim to do so by publishing in the top ten Indian languages across multiple media formats. We envision ourselves as a language-neutral and format-neutral publisher or high quality content, providing compelling experiences our customers through print, audio books, DVDs and other appropriate media. We currently publish books in $\underline{\text{Tamil}}$, $\underline{\text{English}}$ and $\underline{\text{Malayalam}}$. Besides printed books, we also publish e-books and audio-books.

New Horizon Media Private Limited 33/15, Eldams Road, Alwarpet, Chennai 600018, Tamil Nadu, India.

Ph: 91-44-4200 9601 Fax: 91-44-4300 9701

Publication:

url: http://www.nhm.in
Feedback: support@nhm.in

Software:

url: http://software.nhm.in
Feedback: software@nhm.in