

the photoelectric specialist

## Power ON Indicator Received Signal Indicator 2 m Cable or Pigtall Quick-Disconnect

## VS1 Series – Visible Red

Miniature convergent/diffuse-mode self-contained sensors

### **VS1 Series Features**

- Totally self-contained miniature sensors
- 10 to 30V dc operation
- · Visible red sensing beam
- Choose models with 10 mm (0.4") or 20 mm (0.8") convergent point
- · Choose dark or light operate models
- · Choose models with NPN (sinking) or PNP (sourcing) output
- · 3-wire hookup; output load capacity to 50 mA
- · Choice of integral cable or quick-disconnect connector

### VS1 Series Overview

VS1 Series miniature self-contained sensors are designed for precision sensing in small areas previously accessible only to remote or fiber optic models. Typical applications include mounting inside vibrating feeders and electronic component handling equipment, where larger sensors will not fit.



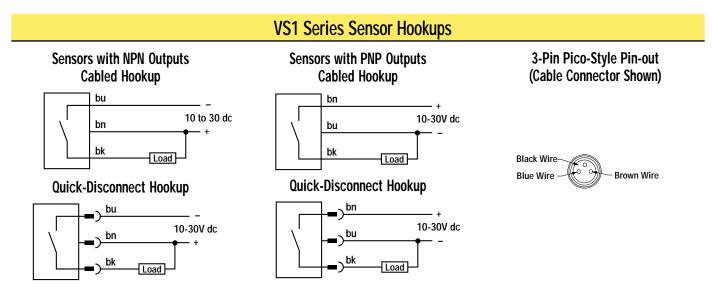
Visible red, 630 nm



	<b>•</b>		Supply	Output	Excess Gain	Beam Pattern	
Models	Range*	Cable	Voltage	Туре	Performance based on 90% reflectance white test card		
VS1AN5CV10		2 m (6.5') 3-wire	10-30V dc	NPN/	1000 E C C 100 C S G 10 M C S C 10 M C S S C 10 M C S S C 10 M C S S S C S S S S S S S S S S S S S	3 mm 2 mm 1 mm 2 mm 1 mm 2 mm 2 mm 3 mm 0 dim 0 d	
VS1AN5CV10Q	10 mm (0.4") ±5 mm	3-Pin Pico-style Pigtail QD		LO			
VS1RN5CV10		2 m (6.5') 3-wire		NPN/			
VS1RN5CV10Q		3-Pin Pico-style Pigtail QD		DO			
VS1AP5CV10		2 m (6.5') 3-wire		PNP/			
VS1AP5CV10Q		3-Pin Pico-style Pigtail QD		LO			
VS1RP5CV10		2 m (6.5') 3-wire		PNP/			
VS1RP5CV10Q		3-Pin Pico-style Pigtail QD		DO			
VS1AN5CV20	20 mm (0.8") ±10 mm	2 m (6.5') 3-wire		NPN/	1000 E X C C C 100 C S S G 10 A 1 1 mm 10 m	VS1 Series 20 mm Convergent Mode 4 mm 4 mm 0 2 mm 4 mm 4 mm 0 2 mm 4 mm 0 2 mm 0 0 0 mm 0 0 2 mm 4 mm 0 0 0 0 mm 0 0 0 0 mm 0 0 0 0 mm 0 0 0 mm 0 0 0 mm 0 0 0 mm 0 0 0 mm 0 0 0 mm 0	
VS1AN5CV20Q		3-Pin Pico-style Pigtail QD		LO			
VS1RN5CV20		2 m (6.5') 3-wire		NPN/ DO			
VS1RN5CV20Q		3-Pin Pico-style Pigtail QD					
VS1AP5CV20		2 m (6.5') 3-wire		PNP/			
VS1AP5CV20Q		3-Pin Pico-style Pigtail QD		LO			
VS1RP5CV20		2 m (6.5') 3-wire		PNP/			
VS1RP5CV20Q		3-Pin Pico-style Pigtail QD		DO			
*Range based on 90% white reflectance test card							

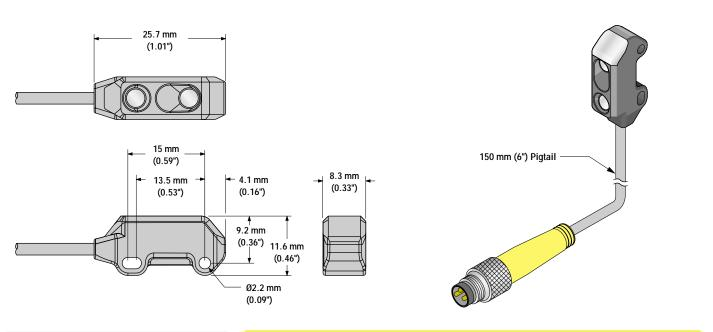
## VS1 Series Convergent Mode Sensors

VS1 Series Specifications						
Supply Voltage and Current	10 to 30V dc (10% maximum ripple) at less than 25 mA (exclusive of load)					
Supply Protection Circuitry	Protected against reverse polarity and transient voltages					
Output Configuration	SPST solid-state switch Choose NPN (current sinking) or PNP (current sourcing) models Choose light operate (N.O.) or dark operate (N.C.) models					
Output Rating	50 mA maximum Off-state leakage current: < 1 microamp at 24V dc On-state saturation voltage: < 0.25V at 10 mA dc; < 0.5V at 50 mA dc					
Output Protection Circuitry	Protected against false pulse on power-up and continuous overload or short circuit of outputs Overload trip point $\geq$ 100 mA					
Output Response Time	1 millisecond ON and OFF					
Repeatability	250 microseconds					
Indicators	Two LEDs: Green and YellowGREEN ON steadily= power to sensor is ONGREEN flashing= output overloadYELLOW ON steadily= light is sensedYELLOW flashing= marginal excess gain (1-1.5x) in light condition					
Construction	Black ABS/polycarbonate housing with clear acrylic lens					
Environmental Rating	IP67; NEMA 6					
Connections	2 m (6.5') attached cable: three #28 ga stranded conductors with PE insulation; PVC outer cable jacket; or 3-pin Pico-style pigtail quick-disconnect fitting. QD cables are ordered separately.					
Operating Conditions	Temperature: -20° to +55°C (-4° to +131°F) Maximum Relative Humidity: 80% at 50°C (non-condensing)					
Application Notes	M2 stainless steel mounting hardware included (see "VS1 Mounting"). Optional mounting brackets are available (page 4).					
Certifications	CE					



# Banner Engineering Corp. • Minneapolis, U.S.A. www.bannerengineering.com • Tel: 763.544.3164

### **VS1 Series Sensor Dimensions**



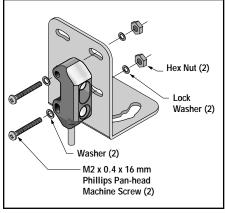


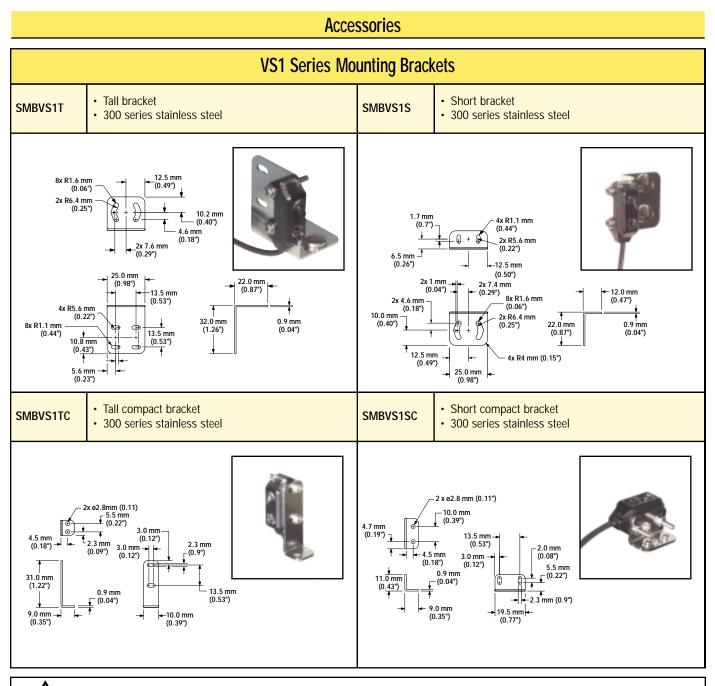
Figure 1. VS1 Series sensor mounting

**VS1 Series Mounting** 

Included with each sensor is a hardware packet containing two stainless steel M2 x  $0.4 \times 16$  mm Phillips pan-head machine screws, flat washers, lock washers, and hex nuts. To mount the VS1 Series housing, use the supplied flat washer against the front surface of the sensor housing, between it and the screw head. If mounting to one of the optional brackets, place the lock washer against the back of the bracket, followed by the nut. If mounting directly to a threaded hole, place the lock washer between the screw head and the flat washer (see figure 1).

For best results, the VS1 should be mounted where it is protected from moisture, high humidity and dirt.

Accessories										
Quick-Disconnect (QD) Cables										
Style	Models Length		For Use With	Dimensions	Pinout					
3-pin Pico Style Straight	PKG3M-2 PKG3M-9	2 m (6.5') 9 m (30')	All VS1 Series sensors with model suffix "Q".	→ 34.7 mm → (1.37") → → → → → → → → → → → → → → → → → → →	Black Wire Blue Wire — Brown Wire					



WAR Never

#### WARNING . . . Not To Be Used for Personnel Protection

Never use this product as a sensing device for personnel protection. Doing so could lead to serious injury or death.

This product does NOT include the self-checking redundant circuitry necessary to allow its use in personnel safety applications. A sensor failure or malfunction can cause either an energized or de-energized sensor output condition. Consult your current Banner Safety Products catalog for safety products which meet OSHA, ANSI and IEC standards for personnel protection.

**WARRANTY:** Banner Engineering Corp. warrants its products to be free from defects for one year. Banner Engineering Corp. will repair or replace, free of charge, any product of its manufacture found to be defective at the time it is returned to the factory during the warranty period. This warranty does not cover damage or liability for the improper application of Banner products. This warranty is in lieu of any other warranty either expressed or implied.