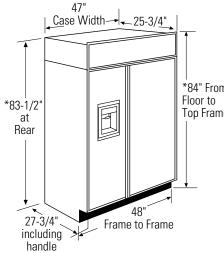
## ZISS480NXSS GE Monogram® 48" Built-In Stainless Steel Side-by-Side Refrigerator with Automatic Icemaker and Water Filter

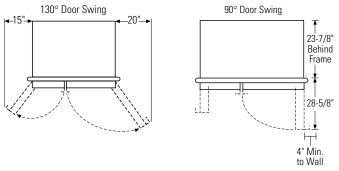
#### Dimensions and Installation Information (in inches)



\* Shipping height. The refrigerator can be adjusted to fit into a cutout that is 83-1/2" min. to \*84" From 84-1/2" max. height. Floor to Top Frame case trim at the front is 1/2" higher and will overlap upper cabinetry or soffit. Use leveling legs and wheels for a maximum 1" height adjustment.

#### **Product Clearances**

These refrigerators are equipped with a 2 position door stop. The factory set 130° door swing can be adjusted to 90° if clearance to adjacent cabinets or walls is restricted.



Allow minimum clearances for freezer door and fresh food door for a full 130° door swing and to allow for pan removal.

4" minimum clearance is required when door swing is adjusted to 90? If the 90° door stop position is used, pan access is maintained, but pan removal is restricted.

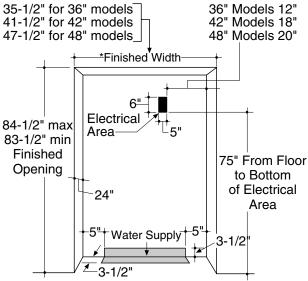
#### Installation Information: Before installing, consult installation instructions packed with product, or online at Monogram.com, for current dimensional data.

For answers to your Monogram,<sup>®</sup> GE Profile<sup>™</sup> or GE<sup>®</sup> appliance questions, visit our website at ge.com or call GE Answer Center<sup>®</sup> service, 800.626.2000.

## ee 86

imagination at work

#### The Installation Space



#### Water and electrical locations

The opening must be prepared with the electrical and water supply located as shown.

#### The cutout depth must be 24"

The refrigerator will project forward, slightly beyond adjacent cabinetry, depending on your installation.

#### The cutout depth beneath a soffit:

When installed beneath a soffit, the soffit cannot exceed the 24" installation depth shown. The top case trim overlaps the bottom of the soffit.

#### Frameless cabinets:

The case trim overlaps cabinets at the top and sides. Therefore, frameless cabinets may require filler strips to prevent interference with cabinet door swing. The opening must allow for filler strips.

#### **Additional Specifications**

• A 115 volt 60Hz., 15 or 20 amp power supply is required. An individual properly grounded branch circuit or circuit breaker is recommended. Install a properly grounded 3prong electrical receptacle recessed into the back wall. Electrical must be located on rear wall as shown.

Note: GFI (ground fault interrupter) is not recommended.

• Water line can enter the opening through the floor or back wall. The water line should be 1/4" O.D. copper tubing or GE SmartConnect™ kit between the cold water line and water connection location, long enough to extend to the front of the refrigerator. Installation of an easily accessible shut off valve in the water line is recommended.



## ZISS480NXSS

# GE Monogram<sup>®</sup> 48" Built-In Stainless Steel Side-by-Side Refrigerator with Automatic Icemaker and Water Filter

### **Features and Benefits**

- Halogen Light Columns Located in the freezer and fresh food compartments, extend the full length of the interior compartments providing brilliant, all-level illumination
- LED Lighting Located at the top of the fresh food compartment, and inside the high-humidity and climatecontrol drawers, illuminates contents without compromising space
- Advanced Temperature Management System with Multi-Shelf Air Tower - Provides even distribution of air throughout the refrigerator
- Climate-Control Drawer Allows you to express-chill beverages, express-thaw meats and select specific temperatures for perishable foods
- Humidity-Controlled Vegetable Drawer Helps preserve the freshness of foods
- Gallon-Size Door Bin Holds milk containers, two-liter bottles and pitchers
- Adjustable Spillproof Glass Shelves Easily accommodate party trays and platters
- Drop-Down Shelf Provides additional space for a casserole dish or pizza box
- Adjustable Deli Drawer on Full-Extension Slides Keeps meats, cheeses and other everyday foods within easy reach
- Dairy Bin with Center Divider Has a unique magnetic seal that locks in freshness
- Adjustable Door Bins Can be moved to one of two positions in seven locations
- GE® Water Filter Has been moved from the fresh food compartment to the overhead cabinet, where it is discreetly out of sight
- Model ZISS480NXSS Stainless steel wrap, non-dispenser

For answers to your Monogram,<sup>®</sup> GE Profile<sup>™</sup> or GE<sup>®</sup> appliance questions, visit our website at ge.com or call GE Answer Center<sup>®</sup> service, 800.626.2000.



