

GALLERY_®



French Door Refrigerators

FGHN2844L F/M/P/E



Signature Features



SpaceWise® **Organization System**

Makes it easy to keep food organized and easy to find when you need it with a Store-More™ full-width drawer, gallon-size door bins, and Effortless™ Glide freezer drawers



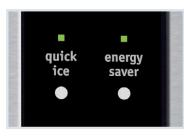
Real Stainless Steel²

Real stainless steel with a protective coating that reduces fingerprints and smudges so it's easy to clean.



Best-in-Class Ice & Water Filtration¹

PureSource Ultra® Water Filtration offers best-in-class water filtration so you get cleaner, fresher ice and water for your family.



Quick Ice³

Quick Ice delivers up to 37 percent

28 Cu. Ft. Standard-Depth

Product Dimensions

Height (Including Hinges & Rollers) 69-3/8" Width (Doors) 36" Depth (Including Door) 33-1/8"

More Easy-To-Use Features

Store-More™ Full-Width Cool Zone™ Drawer

A large capacity full-width drawer provides enough space to easily store anything from sheet cakes and large platters to snacks and juice boxes.

Effortless™ Glide Crisper Drawers

Keep your fruits and vegetables fresh in our crisper drawers which easily glide out, and are designed to effortlessly close.

Effortless™ Glide Freezer Drawers

Drawers glide out smoothly and fully extend, giving you easy access to what's inside

Store-More™ Bins

Our gallon-size bins are designed to store more, so you can fit a gallon of milk.

SpillSafe® Glass Shelves

SpillSafe® glass shelves slide out for easy access and are designed to keep spills contained, making cleanup a breeze.

Energy Saver Plus Technology

Express-Select® Controls

Easily select options with the touch of a button.


Automatic Alerts

Refrigerator alerts you if the door is left open or if temperature rises.

ENERGY STAR® Sabbath Mode (Star-K* Certified)



Available in:



¹As compared to other consumer refrigeration water filtration systems.

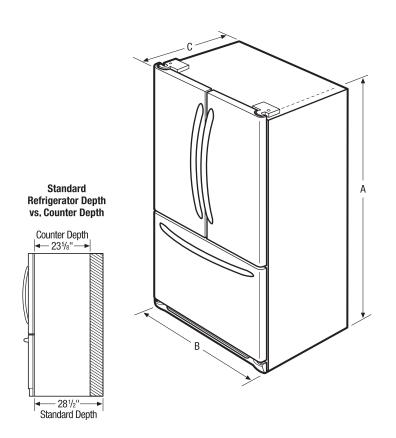
²Select model only.

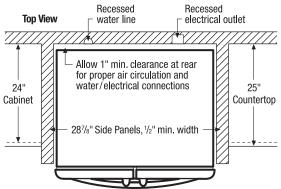
²In a 24-hour period.

FRIGIDAIRE

GALLERY.

Features	
Door Design	Soft-Arc Doors
Door Handle Design	Stainless Steel (F), Black (M), Color-Coordinated (P/E)
Cabinet Finish	Grey (S), Black (M), Color-Coordinated (P/E)
Door Stops/Door Closers	Yes/Yes
Door Hinge Covers	Hidden
Rollers - Front/Rear	Adjustable/Yes
Energy Saver Plus Technology	Yes
Water Filter Location	Top-Right Fresh
Sound Package	Food Section Quiet Pack
Control Features	
Controls	Express-Select*
Control Panel Location	Left Door, Inside Edge
Number of Control Buttons	5
Ice Option/Freeze Option	Quick Ice/No
Display On/Off Option	Yes
Lock	
Temp/Door Ajar/Power Failure Alerts	Yes/Yes/Yes
Water Filter Change Indicator Light	Yes
Air Filter Change Indicator Light	
-	
Refrigerator Features	
Lighting	Designer
Water Filter Type	PureSource Ultra*
Air Filter Type	
Fixed Shelves	
Quarter-Width Sliding Shelves	
Half-Width Sliding Shelves	4 SpillSafe®
Cantilever Shelves	Yes
Store-More™ Full-Width Drawer	1 Cool Zone™
Hanging Wine Rack	
Hanging Can Dispenser	
Crisper Drawer	2 Clear
Humidity Controls	2
Dairy Compartment	2 Clear (1 per door)
Store-More™ Fixed Door Bins	2 White (1 per door)
Fixed Door Bins	
Adjustable Door Bins/Dispenser Bin	4 Two-Gallon Clear/No
Non-Slip Bin Liner/Bottle Retainers	
Freezer Features	
Self-Closing Pull Out Drawer	Yes
Sliding Full-Width Freezer Baskets	2 Effortless™ Glide
Basket Dividers	1 (Bottom Basket)
Lighting	Yes
Ice Maker	Yes
Certifications	
Sabbath Mode (Star-K* Certified)	Yes
ENERGY STAR*	Yes
Specifications	
	27.8
Total Capacity (Cu. Ft.)	
Total Capacity (Cu. Ft.) Refrigerator Capacity (Cu. Ft.)	19.04
	19.04 8.76
Refrigerator Capacity (Cu. Ft.) Freezer Capacity (Cu. Ft.) Power Supply Connection Location	
Refrigerator Capacity (Cu. Ft.) Freezer Capacity (Cu. Ft.)	8.76
Refrigerator Capacity (Cu. Ft.) Freezer Capacity (Cu. Ft.) Power Supply Connection Location	8.76 Right Bottom Rear
Refrigerator Capacity (Cu. Ft.) Freezer Capacity (Cu. Ft.) Power Supply Connection Location Water Inlet Connection Location	8.76 Right Bottom Rear Left Bottom Rear
Refrigerator Capacity (Cu. Ft.) Freezer Capacity (Cu. Ft.) Power Supply Connection Location Water Inlet Connection Location Voltage Rating Connected Load (kW rating)	8.76 Right Bottom Rear Left Bottom Rear 120V/60Hz/15 or 20A
Refrigerator Capacity (Cu. Ft.) Freezer Capacity (Cu. Ft.) Power Supply Connection Location Water Inlet Connection Location Voltage Rating Connected Load (kW rating) @ 120 Volts¹	8.76 Right Bottom Rear Left Bottom Rear 120V/60Hz/15 or 20A 1.02
Refrigerator Capacity (Cu. Ft.) Freezer Capacity (Cu. Ft.) Power Supply Connection Location Water Inlet Connection Location Voltage Rating Connected Load (kW rating) @ 120 Volts¹ Amps @ 120 Volts	8.76 Right Bottom Rear Left Bottom Rear 120V/60Hz/15 or 20A 1.02 8.5





NOTE: For planning purposes only. Always consult local and national electric and plumbing codes. Refer to Product Installation Guide for detailed installation instructions on the web at frigidaire.com.

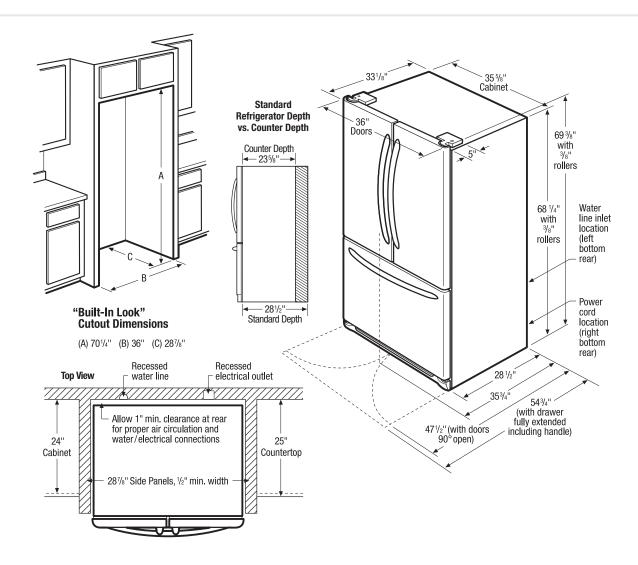


Product Dimensions	
A-Height (Incl. hinges and rollers)	69-3/8"
B-Cabinet Width/Door Width	35-5/8"/36"
C-Depth (Incl. Door)	33-1/8"
Depth with Door Open 90°	47-1/2"
Depth with Drawer Fully Extended (Incl. Handle)	54-3/4"

Accessories information available on the web at **frigidaire.com**

FRIGIDAIRE.

'For use on adequately wired 120V, dedicated circuit having 2-wire service with a separate ground wire. Appliance must be grounded for safe operation.



French Door Refrigerator Specifications

- Product Shipping Weight (approx.) 365 Lbs.
- An electrical supply with grounded three-prong receptacle is required. The power supply circuit must be installed in accordance with current edition of National Electrical Code (NFPA 70) and local codes & ordinances.
- Voltage Rating 120V/60 Hz/15 or 20 Amps
- Connected Load (kW Rating)@120 Volts = 1.02 kW
- Amps @ 120 Volts = 8.5 Amps
- · Always consult local and national electric & plumbing codes.
- Floor should be level surface of hard material, capable of supporting fully loaded refrigerator.
- When installing refrigerator adjacent to wall, cabinet or other appliance that extends beyond front edge of unit, 20" minimum clearance recommended to allow for optimum 120° to 180° door swing, providing complete drawer/crisper access and removal. (Absolute 4-1, minimum clearance will ONLY allow for 90° door swing which will provide drawer/crisper access with restricted removal.)
- To ensure optimum performance, avoid installing in direct sunlight or close proximity to range, dishwasher or other heat source.
- For proper ventilation, front grille MUST remain unobstructed.

- Recess electrical outlet when possible.
- Water recess on rear wall recommended to prevent water line damage.
- Water Pressure Cold water line must provide between 30 and 100 pounds per square inch (psi).
- Copper tubing with 1/4" O.D. recommended for water supply line with length equal to distance from rear of unit to household water supply line plus 7 additional feet. Optional Water Supply Installation
- · Adjustable front rollers to assist with door alignment.

"Built-In Look" Specifications

- Minimum opening of 70-1/4" H x 36" W x 28-7/8" D required to allow for ease of installation, proper air circulation, and plumbing/electrical
- Remove all wall/floor molding prior to installation.

Note: For planning purposes only. Refer to Product Installation Guide on the web at frigidaire.com for detailed instructions.

