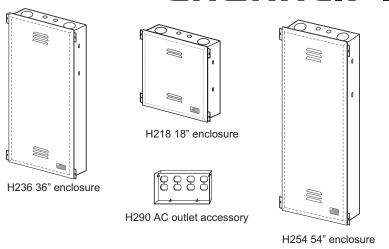
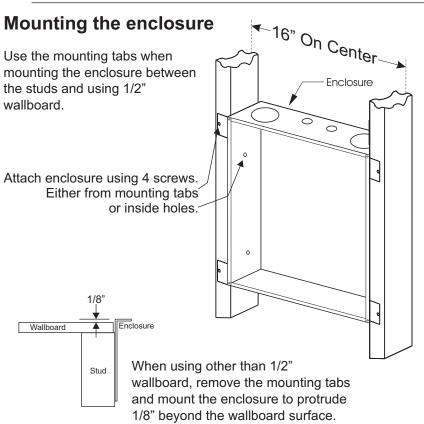
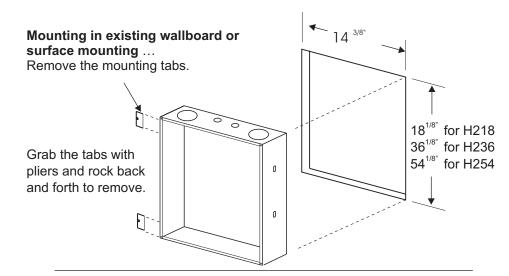
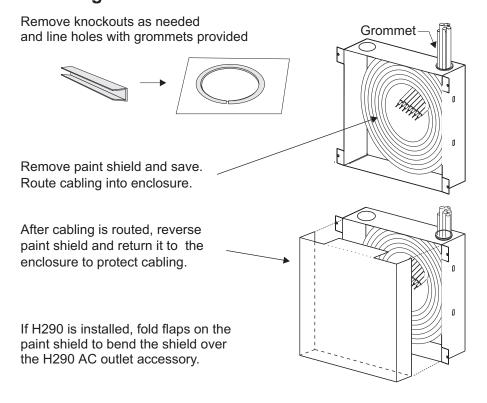
ChannelPlus Enclosures



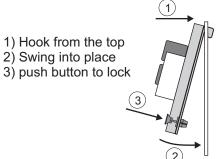


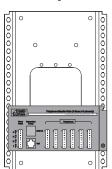


Installing cables



OpenHouse modules attach from the top

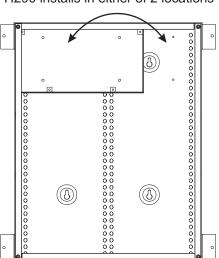


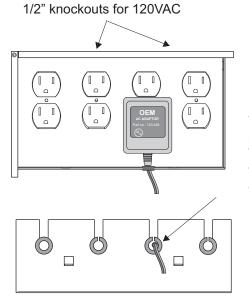


Mounting the H290 AC outlet accessory

H290 installs in either of 2 locations

The H290 accessory brings AC power inside the H218, H236 or H254 enclosure. The H290 gives the installer a clean, UL approved location to mount power adaptors. Mount the H290 to either the upper right or upper left corner of the enclosure using the four #6 screws provided. Installation of AC outlets should be done only by a qualified electrician.



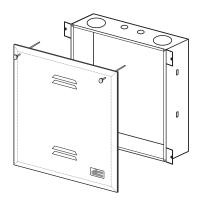


The H290 provides space for 4 standard duplex receptacles. Wires should exit the H290 using the grommets provided. The grommets may be cut as shown.

Installing the cover

An old electrician's trick ...

When hanging a heavy cabinet cover, insert nails through the mounting holes on the cover. Guide the nails into the mating holes on the enclosure and let the cover hang from the nails while you attach the screws. (We've included two of these sophisticated devices for your assistance.)



Grounding the cabinet

When used with model H290 accessory, the grounding lug on the H290 is used. No separate ground lug is provided on the H218, H236 or H254. The user must install ground lugs as necessary.

Home office - phone, TV, ethernet, satellite receiver, cable modem, hi-speed data Media center - phone, TV, ethernet, satellite receiver, AV modulators, hi-speed data

Typical room - phone, TV, ethernet, satellite receiver .. tsə8 phone, TV, ethernet, cable modem Home office -

Media center - phone, TV, ethernet, satellite receiver, AV modulators Typical room - phone, TV, ethernet Better ..

phone, TV, cable modem - eoffice -

Media center - phone, satellite receiver, AV modulators Typical room - phone, TV

3 RG-6	3 RG-6	2 RG-6	
3 Cat-5	3 Cat-5	2 Cat-5	fsəB
2 RG-6	3 RG-6	9-9A I	103304
2 Cat-5	2 Cat-5	2 Cat-5	Better
2 RG-6	3 RG-6	8-59A r	p005
1 Cat-5	1 Cat-5	1 Cat-5	poog
Home Office	Media Center	Typical Room	

the service center to the rooms indicated. We recommend the following pre-wire schemes. Run these wires from VCR or a satellite receiver.)

modulator creates new TV channels for front door camera, DVD player, a cable), satellite dish, cable modem, or AV modulator signals. (An AV data or 1 to 4 telephone lines. RG-6 coax handles television (antenna or entertainment: Cat-5, 4-UTP (4 Unshielded Twisted Pairs) wire handles wiring.) Two types of wire are used for communication and directly to the service center location. (This is known as 'home run' The cables in an OpenHouse run from the various rooms of the house

Wiring a house for OpenHouse

Models H218, H236, H254, H290 Service Center Enclosures "zul9lanned)



3001 Enterprise Street, Brea, CA 92821-6213, U.S.A. 714-996-4100 * 800-999-5225 * FAX 714-996-4900 * www.channelplus.com

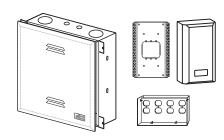
Warranty

Multiplex Technology, Inc. warrants this product to be free from defects in materials and workmanship for a period of one year from the date of purchase or MTI will repair, or at its option, replace the defective product. To obtain warranty service, call MTI for a return material authorization (RMA) number and return the product prepaid to Multiplex Technology, Inc., 3001 Enterprise Street, Brea, CA 92821, Attention: Customer Service. Please put the RMA number on the outside of the carton.

Any implied warranty arising from the sale of the product including implied warranties of merchantability and fitness for purpose are limited to the warranty stated above. MTI shall not be responsible for losses or damages or expenses, whether direct, consequential or incidental arising from the use of or the inability to use this product. Some states do not allow limitations on how long the implied warranty lasts or the exclusion or limitation or incidental or consequential damages, so the above limitations and exclusions may not apply to you. This warranty gives you specific legal rights, and you may have other rights which may vary from state to state.



ChannelPlus Enclosures, Modules, **Accessories & Wall Plates**




Service center enclosures

A full line of OpenHouse compatible enclosures, from simple, inexpensive mounting plates to high capacity in-wall cabinets. AC outlets can be mounted inside the cabinets using a UL listed accessory.

Starter systems

RF splitters and telephone punch downs. When it is time to upgrade, just snap this module out and replace with one of more of the more sophisticated units.




Data hubs

Termination blocks for the CAT-5 cables, Ethernet hubs. Bring the Internet to any room in the home. Or create a home data network

Telephone hubs

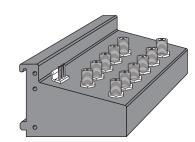
Connections for 1-4 phone lines to every room. Starter hub adds RJ-31X jack for security system dialer.





Wall plates

Wall plate systems for all rooms. The typical room gets TV and telephone. The Home office wall plate adds data ports. The media center wall plate adds satellite feeds.

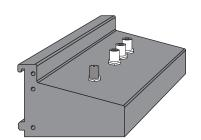


Coax panels

Distribute antenna or cable TV to every room of the house. Some models include bi-directional amplifiers for interactive cable systems. Some models include modulator inputs and IR engines.



Create a new TV channel for a front door camera. Some models feature Cat-5 input connections.



AV modulators (for media center)

Create new TV channels for DVD, VCR, or a satellite receiver. These modulators sit in the media center. Some offer true MTS stereo



Control video devices from any room.



New ChannelPlus products are added all the time. Visit our website to learn more: www.channelplus.com