
RGA Universal Remote Control

This Universal Remote Control is compatible with most models of infrared controlled Televisions, VCRs, Cable Boxes, and Audio Equipment manufactured after 1984. Please retain this guide for future reference.

TABLE OF CONTENTS

Button Description	2
Setting Up Your Universal Remote	2
Programming Your Universal Remote	е
Code Search	3
Code Lists	4
Operating a TV	5
Operating a Cable Box	6
Operating a Satellite Receiver	
Operating A VCR	7
Operating a Laserdisc Player	8
Operating Audio Equipment	9
Operating A TV/VCR Combo	10
Special Operations	
Code Lists	
TV	11
VCR	12
Laserdisc Player	13
Satellite Receiver	
Cable Box	13
TV/VCR Combinations	13
Audio Equipment	14
Warranty	Center Card



Button Description

Device Buttons

(VCR1, VCR2•LD, SAT•CABLE, AUDIO, TV) Determines which device you are controlling.

Channel and Sound (DSPY, ENTER, VOL,

CHAN, MUTE, PREV CH) Use these buttons to control sound and channel changes.

Menu Buttons

(MENU•PROG, MOVE, -, +

▲, ▼) Use these buttons to adjust on-screen menu features and programming information.

PIP Buttons -

(PIP, MOVE PIP, SWAP, FREEZE) Use these buttons to adjust the Picture-in Picture feature if it is available on your TV.

VCRI SATCABLE VCRI SATCABLE VCRI CALL AUTO VCRI CALL VCR

STEMLINK ЗА **RGЛ**

VCR Buttons

(TV/VCR, REW, PLAY, FF, REC, STOP, PAUSE) Use these buttons to control playback from a VCR or Laserdisc Player. Also used to record onto a VCR tape.

/Number Buttons (0-9)

Use these buttons to directly enter channel numbers for a TV, VCR and Cable Box. Also used for accessing preset channels of an AM/FM tuner or entering disk and track numbers for a CD player. Also used for entering program code numbers from brand lists.

Code Search Button

Programs devices by searching through brand codes. Use when code lists are not available or when the listed code does not work with your device. *See page 3.*

Setting Up Your Universal Remote

Place Batteries in the remote

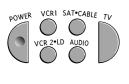
- 1. Remove the battery compartment cover.
- 2. Place four AAA batteries as shown, matching the + and – end of each battery as indicated in the battery compartment.
- 3. Replace the cover.

Determine if your remote needs programming

Some RCA, GE and ProScan devices may already be pre-programmed.

- 1. Press the button of the device you want to control (for example TV).
- 2. If the device turns on, press another button, to confirm (for example CHANNEL UP).
- **3.** If the device you selected (TV) responds, you will not need to program the remote. If the device you selected (TV) does not respond, you will need to program the remote. (See pages 3-4 for programming instructions).







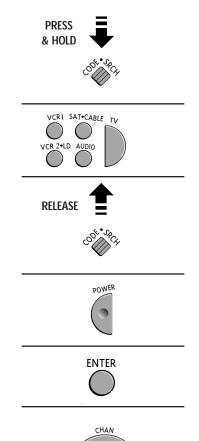
4. Repeat steps 1-3 for other devices.

Programming Your Universal Remote

The remote may already be set up to operate your brand of TV, VCR, Laserdisc, Satellite Receiver, Audio Equipment, or Cable Box. It is pre-programmed with the following codes: TV-000, VCR1-000, AUDIO-003, and SAT•Cable Box-000. For brands that require programming, there are two ways to program: Using Code Lists or Code Search. Use Code Search if the code lists are not available or if the codes from the lists do not operate a device.

Programming a Device using CODE SEARCH

- Manually turn on your device (TV, VCR, Laserdisc Player, Satellite Receiver, Cable Box or Audio Equipment).
- 2. Press and hold CODE•SRCH.
- Press and release the device button you want to set up (TV, VCR1, VCR2•LD, SAT•CABLE, or AUDIO).
- 4. Release CODE•SRCH.
- 5. Press **POWER** repeatedly until the device turns off (you may have to press up to 100 times).
- 6. Once the device turns off, press and release **ENTER**.
- 7. With the device on, press another button, for example **CHANNEL UP**. If the device responds, no further programming is required. If the device does not respond, repeat steps 1-7.





Programming Your Universal Remote

Programming a Device using the Code Lists

- 1. Find codes for each device and brand on page numbers shown below.
- Press and hold the TV, VCR1, VCR2•LD, SAT•CABLE, or AUDIO button you want to set up.
- 3. Enter the three digit code from the TV, VCR, Laserdisc Player, Satellite Receiver, Cable Box, or Audio code list.

DevicePageTV11VCR12LaserDisc Player13Satellite Receiver13Cable Box13Audio Equipment14

 I
 I
 I
 I
 I
 I
 I
 I
 I
 I
 I
 I
 I
 I
 I
 I
 I
 I
 I
 I
 I
 I
 I
 I
 I
 I
 I
 I
 I
 I
 I
 I
 I
 I
 I
 I
 I
 I
 I
 I
 I
 I
 I
 I
 I
 I
 I
 I
 I
 I
 I
 I
 I
 I
 I
 I
 I
 I
 I
 I
 I
 I
 I
 I
 I
 I
 I
 I
 I
 I
 I
 I
 I
 I
 I
 I
 I
 I
 I
 I
 I
 I
 I
 I
 I
 I
 I
 I
 I
 I
 I
 I
 I
 I
 I
 I
 I
 I
 I
 I
 I
 I
 I
 I
 I
 I
 I
 I
 I
 I
 I
 I
 I
 I
 I
 I
 I
 I
 I

C.HAN

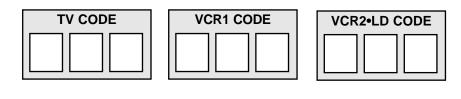
VCR1 SAT•CABLE TV


CR 2.LD AUDIO

PRESS

& HOLD

- 4. Release the device key.
- 5. With the device on, press another button, for example **CHANNEL UP.** If the device responds, no further programming is required. If the device does not respond, repeat 2-4 using another code.
- 6. Enter your device codes here for easy reference.







4

Operating A TV

Turning the TV On and Off.

- 1. Press **TV** to set the remote to control the TV (Most RCA, GE and ProScan models will only turn on when TV is pressed, not POWER.)
- 2. Press **POWER** to turn the TV on or off.

Change Channels on the TV

Press **CHANNEL UP** or **CHANNEL DOWN** to change channels on the TV or enter the channels as you would normally for your TV.

Use the buttons below to adjust features on your TV.

DISPLAY – Shows displays on the screen and clears menus from the screen.

MUTE - Switches the TV sound on or off.

PREV CH (PREVIOUS CHANNEL) – Changes back and forth between two channels. Select a channel using the number buttons and then select another. Press **PREV CH** to switch between the two channels.

If your TV has picture-in-picture, you may be able to use the following buttons to adjust PIP.

PIP (PICTURE-IN-PICTURE) – Turns the small picture on or off.

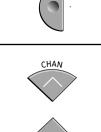
PIP MOVE – Moves the small picture to the next corner.

SWAP – Switches the channel in the small picture with the big picture.

FREEZE – Freezes or unfreezes the small picture.

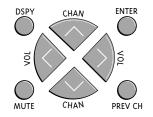
You may want to experiment with the remote to determine all the buttons which will work with your TV.



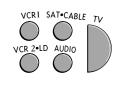


CHAN

DOWER







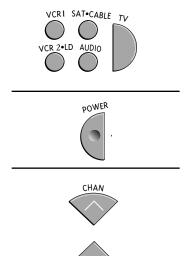
Operating A Cable Box

Turning the Cable Box On and Off.

- 1. Point the remote at the cable box and press **SAT•CABLE**.
- 2. Press **POWER** to turn it on or off.

Changing Channels on the Cable Box.

Press **CHANNEL UP** or **DOWN** to change channels on the cable box or enter the channel as you would normally for your cable box.



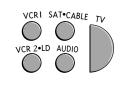
CHAN

Operating A Satellite Receiver

Turning the Satellite Receiver On and Off.

- 1. Point the remote at the Satellite Receiver and press **SAT-CABLE**.
- 2. Press **POWER** to turn it on or off.

You may want to experiment with the remote to determine all the buttons which work with your Satellite Receiver.

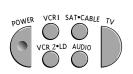




Operating A VCR

Turn the VCR On and Off.

1. Press VCR1 or VCR2•LD to set the remote to control the VCR. (Most RCA, GE and ProScan models will only turn on when pressing VCR not POWER).



POWER

2. Press **POWER** to turn the VCR on or off.

Watch a tape in your VCR.

- 1. Turn on the VCR.
- 2. Insert a tape in the VCR.
- 3. Press **PLAY** to start the tape.
- 4. Press **STOP** when you are finished.
- 5. Press **REW** to rewind the tape.
- 6. Press **PAUSE** to pause the tape.

Record one channel and watch another.

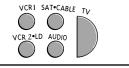
- 1. Press VCR1 or VCR2•LD to set the remote to control the VCR.
- 2. Tune the VCR to the channel you want to record.
- 3. Press **REC** to start recording.
- 4. Press TV/VCR.
- 5. Press **TV** to set the remote to control the TV.

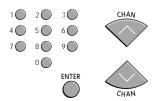
6. Press **CHANNEL UP** or **DOWN** to change channels on the TV.

7. To see the channel you are recording, tune the TV to channel 3 or 4 (same as CH3/4 switch on the VCR). Tune to 90, 91, or 92 for some RCA, GE or ProScan products.





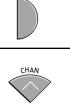








Τv





Operating A Laserdisc Player

Turn the Laserdisc Player On and Off.

- 1. Press **VCR2•LD** to set the remote to control the Laserdisc Player. (Most RCA and ProScan models will only turn on when pressing VCR2•LD not POWER).
- 2. Press **POWER** to turn the Laserdisc Player on or off.

Watch a disc in your Laserdisc Player.

- 1. Turn on the Laserdisc Player.
- 2. Place a disc in the Laserdisc Player.
- 3. Press **PLAY** to start the disc.
- 4. Press **STOP** when you are finished.
- 5. Press **PAUSE** to pause the disc.

You may want to experiment with the remote to determine all the buttons which work with your Laserdisc Player.



8







Operating Audio Equipment

Turn the Audio Equipment On and Off.

- 1. Press **AUDIO** to set the remote to control the Audio Equipment. (Most RCA, GE and ProScan models will only turn on when pressing AUDIO not POWER).
- 2. Press **POWER** to turn the Audio Equipment on or off.

Play a tape or CD in your Audio Equipment.

- 1. Turn on the Audio Equipment.
- 2. Insert a tape or CD.
- 3. Press **PLAY** to start the tape or CD.
- 4. Press **STOP** when you are finished.
- 5. Press **REW** to rewind the tape.
- 6. Press **PAUSE** to pause the tape or CD.

You may want to experiment with the remote to determine all the buttons which work with your Audio Equipment.







Operating A TV/VCR Combo Unit

Some TV/VCR combination units may be controlled by using a combination of TV and VCR codes. For example, the Samsung TV/VCR combo unit may be controlled by both the Samsung TV code and the Samsung VCR code.

Special Operations

RCA, GE and PROSCAN Brand Devices:

Many of these devices (TVs and VCRs) will not need to be programmed. In the event that programming is required, the code search method is suggested. Note: With these brands, the device button (TV, VCR1, VCR2•LD, AUDIO) will usually turn the units on. The POWER button will only turn off the device, if you used the TV, VCR1 or AUDIO button to turn the unit on.

SCIENTIFIC ATLANTIC Cable Boxes:

This brand of cable box can be programmed using the code search method by using the **CHANNEL UP** key rather than **POWER** during Code Search. NOTE: The device must be turned on prior to beginning the code search. Once the device turns off, press and release **ENTER**. In most cases this cable box can be turned on and off using the **CHANNEL UP** key <u>not</u> the **POWER** button. If the unit will not turn on using the **CHANNEL UP** key, then manually turn it on and only partial compatibility will be achieved.

JERROLD or GENERAL INSTRUMENTS Cable Boxes:

These units can be programmed using the code search method. In some cases, these devices will change channels during the code search. Continue until the unit turns off, then press and release **ENTER**.

ZENITH and OAK cable boxes

Some Zenith and Oak Cable Boxes require pressing **CHANNEL DOWN** rather than **ENTER** after numeric entry.

TV Code List

Admiral005
Amtron
Akai
Anam National038
AOC011,019,027,088
Bell & Howell005
Candle011,027,033
Citizen011,027,033,064
Colortyme011,027,084
Concerto011,027
Contec/Cony036,037,040,042,064
Craig064
Curtis Mathes000,011,015,027,037
CXC
Daewoo011,019,027
Daytron011,027
Dimensia000
Electrohome006,011,014,027,038,
061,068
Emerson011,026,027,028,029,030,
031,032,037,042,053,064,065,
067,075,076,078,079,091,094,095,096
Envision011,027
Fisher017,021,039,041
Funai
GE000,008,009,011,012,027,
038,068,086,089,091
Goldstar003,004,006,011,019,
Goldstar003,004,006,011,019,
Goldstar003,004,006,011,019, 027,037,050 Hallmark011,027
Goldstar003,004,006,011,019, 027,037,050 Hallmark011,027 Hitachi009,011,027,036,037,040,
Goldstar003,004,006,011,019, 027,037,050 Hallmark011,027 Hitachi009,011,027,036,037,040, 047,048,063,080,094,097,098
Goldstar003,004,006,011,019, 027,037,050 Hallmark011,027 Hitachi009,011,027,036,037,040,
Goldstar003,004,006,011,019, 027,037,050 Hallmark011,027 Hitachi009,011,027,036,037,040, 047,048,063,080,094,097,098 Infinity013
Goldstar003,004,006,011,019, 027,037,050 Hallmark011,027 Hitachi009,011,027,036,037,040, 047,048,063,080,094,097,098 Infinity013 JBL013
Goldstar003,004,006,011,019, 027,037,050 Hallmark011,027 Hitachi009,011,027,036,037,040, 047,048,063,080,094,097,098 Infinity013 JBL013 Jensen011,027
Goldstar003,004,006,011,019, 027,037,050 Hallmark011,027 Hitachi009,011,027,036,037,040, 047,048,063,080,094,097,098 Infinity013 JBL013 Jensen011,027 JVC012,024,036,037,040,048,051,074
Goldstar003,004,006,011,019, 027,037,050 Hallmark011,027 Hitachi009,011,027,036,037,040, 047,048,063,080,094,097,098 Infinity013 JBL013 Jensen011,027 JVC012,024,036,037,040,048,051,074 Kawasho002,011,027
Goldstar003,004,006,011,019, 027,037,050 Hallmark011,027 Hitachi009,011,027,036,037,040, 047,048,063,080,094,097,098 Infinity013 JBL013 Jensen011,027 JVC012,024,036,037,040,048,051,074 Kawasho002,011,027 Kenwood006,011,014,027
Goldstar003,004,006,011,019, 027,037,050 Hallmark011,027 Hitachi009,011,027,036,037,040, 047,048,063,080,094,097,098 Infinity013 JBL013 Jensen011,027 JVC012,024,036,037,040,048,051,074 Kawasho002,011,027 Kenwood006,011,014,027
Goldstar003,004,006,011,019, 027,037,050 Hallmark011,027 Hitachi009,011,027,036,037,040, 047,048,063,080,094,097,098 Infinity013 JBL013 Jensen011,027 JVC012,024,036,037,040,048,051,074 Kawasho002,011,027 Kenwood006,011,014,027 Kloss Novabeam035,043
Goldstar003,004,006,011,019, 027,037,050 Hallmark011,027 Hitachi009,011,027,036,037,040, 047,048,063,080,094,097,098 Infinity013 JBL013 JBL013 JVC012,024,036,037,040,048,051,074 Kawasho002,011,027 Kenwood006,011,014,027 Kloss Novabeam035,043 KTV078
Goldstar003,004,006,011,019, 027,037,050 Hallmark011,027 Hitachi009,011,027,036,037,040, 047,048,063,080,094,097,098 Infinity013 JBL013 JBL013 JVC012,024,036,037,040,048,051,074 Kawasho002,011,027 Kenwood006,011,014,027 Kloss Novabeam035,043 KTV078 Loewe013
Goldstar003,004,006,011,019, 027,037,050 Hallmark011,027 Hitachi009,011,027,036,037,040, 047,048,063,080,094,097,098 Infinity013 JBL013 JBL013 Jensen011,027 JVC012,024,036,037,040,048,051,074 Kawasho002,011,027 Kenwood006,011,014,027 Kloss Novabeam035,043 KTV078 Loewe013 Luxman011,027
Goldstar003,004,006,011,019, 027,037,050 Hallmark011,027 Hitachi009,011,027,036,037,040, 047,048,063,080,094,097,098 Infinity013 JBL013 JBL013 Jensen011,027 JVC012,024,036,037,040,048,051,074 Kawasho002,011,027 Kenwood006,011,014,027 Kloss Novabeam035,043 KTV078 Loewe013 Luxman011,027 LXI000,013,018,021,023,054
Goldstar003,004,006,011,019, 027,037,050 Hallmark011,027 Hitachi009,011,027,036,037,040, 047,048,063,080,094,097,098 Infinity013 JBL013 JBL013 Jensen011,027 JVC012,024,036,037,040,048,051,074 Kawasho002,011,027 Kenwood006,011,014,027 Kloss Novabeam035,043 KTV078 Loewe013 Luxman011,027
Goldstar003,004,006,011,019, 027,037,050 Hallmark011,027 Hitachi009,011,027,036,037,040, 047,048,063,080,094,097,098 Infinity013 JBL013 JBL013 Jensen011,027 JVC012,024,036,037,040,048,051,074 Kawasho002,011,027 Kenwood006,011,014,027 Kloss Novabeam035,043 KTV078 Loewe013 Luxman011,027 LXI000,013,018,021,023,054 Magnavox006,007,010,011,013,016,
Goldstar003,004,006,011,019, 027,037,050 Hallmark011,027 Hitachi009,011,027,036,037,040, 047,048,063,080,094,097,098 Infinity013 JBL013 JBL013 Jensen011,027 JVC012,024,036,037,040,048,051,074 Kawasho002,011,027 Kenwood006,011,014,027 Kloss Novabeam035,043 KTV078 Loewe013 Luxman011,027 LXI000,013,018,021,023,054 Magnavox006,007,010,011,013,016, 027,033,035,043,049,066,087,089
Goldstar003,004,006,011,019, 027,037,050 Hallmark011,027 Hitachi009,011,027,036,037,040, 047,048,063,080,094,097,098 Infinity013 JBL013 Jensen011,027 JVC012,024,036,037,040,048,051,074 Kawasho002,011,027 Kenwood006,011,014,027 Kloss Novabeam006,011,014,027 Kloss Novabeam013 Luxman013 Luxman013,018,021,023,054 Magnavox006,007,010,011,013,016, 027,033,035,043,049,066,087,089 Marants013
Goldstar003,004,006,011,019, 027,037,050 Hallmark011,027 Hitachi009,011,027,036,037,040, 047,048,063,080,094,097,098 Infinity013 JBL013 Jensen011,027 JVC012,024,036,037,040,048,051,074 Kawasho002,011,027 Kenwood006,011,014,027 Kloss Novabeam006,011,014,027 Kloss Novabeam013,043 KTV078 Loewe013 Luxman013,018,021,023,054 Magnavox006,007,010,011,013,016, 027,033,035,043,049,066,087,089 Marants013 Marantz011,013,027,069
Goldstar003,004,006,011,019, 027,037,050 Hallmark011,027 Hitachi009,011,027,036,037,040, 047,048,063,080,094,097,098 Infinity013 JBL013 JBL013 Jensen011,027 JVC012,024,036,037,040,048,051,074 Kawasho002,011,027 Kenwood006,011,014,027 Kloss Novabeam006,011,014,027 Kloss Novabeam013,043 KTV078 Loewe013 Luxman011,027 LXI006,007,010,011,013,016, 027,033,035,043,049,066,087,089 Marants013 Marantz011,013,027,069 Memorex005
Goldstar003,004,006,011,019, 027,037,050 Hallmark011,027 Hitachi009,011,027,036,037,040, 047,048,063,080,094,097,098 Infinity013 JBL013 JBL013 Jensen011,027 JVC012,024,036,037,040,048,051,074 Kawasho002,011,027 Kenwood006,011,014,027 Kloss Novabeam006,011,014,027 Kloss Novabeam011,027 Loewe013 Luxman011,027 LXI006,007,010,011,013,016, 027,033,035,043,049,066,087,089 Marants013 Marantz011,013,027,069 Memorex005 MGA006,011,014,019,022,
Goldstar003,004,006,011,019, 027,037,050 Hallmark011,027 Hitachi009,011,027,036,037,040, 047,048,063,080,094,097,098 Infinity013 JBL013 Jensen011,027 JVC012,024,036,037,040,048,051,074 Kawasho002,011,027 Kenwood006,011,014,027 Kloss Novabeam035,043 KTV078 Loewe013 Luxman011,027 LXI000,013,018,021,023,054 Magnavox006,007,010,011,013,016, 027,033,035,043,049,066,087,089 Marants013 Marantz013 Marantz011,013,027,069 Memorex005 MGA006,011,014,019,022, 027,041,056,061,068
Goldstar003,004,006,011,019, 027,037,050 Hallmark011,027 Hitachi009,011,027,036,037,040, 047,048,063,080,094,097,098 Infinity013 JBL013 Jensen011,027 JVC012,024,036,037,040,048,051,074 Kawasho002,011,027 Kenwood006,011,014,027 Kloss Novabeam035,043 KTV078 Loewe013 Luxman011,027 LXI000,013,018,021,023,054 Magnavox006,007,010,011,013,016, 027,033,035,043,049,066,087,089 Marants013 Marantz013 Marantz011,013,027,069 Memorex005 MGA006,011,014,019,022, 027,041,056,061,068
Goldstar003,004,006,011,019, 027,037,050 Hallmark011,027 Hitachi009,011,027,036,037,040, 047,048,063,080,094,097,098 Infinity013 JBL013 JBL013 Jensen011,027 JVC012,024,036,037,040,048,051,074 Kawasho002,011,027 Kenwood006,011,014,027 Kloss Novabeam006,011,014,027 Kloss Novabeam011,027 Loewe013 Luxman011,027 LXI000,013,018,021,023,054 Magnavox006,007,010,011,013,016, 027,033,035,043,049,066,087,089 Marants013 Marantz011,013,027,069 Memorex005 MGA006,011,014,019,022, 027,041,056,061,068 Mitsubishi006,011,014,019,022,
Goldstar003,004,006,011,019, 027,037,050 Hallmark011,027 Hitachi009,011,027,036,037,040, 047,048,063,080,094,097,098 Infinity013 JBL013 Jensen011,027 JVC012,024,036,037,040,048,051,074 Kawasho002,011,027 Kenwood006,011,014,027 Kloss Novabeam006,011,014,027 Kloss Novabeam011,027 LVC013,018,021,023,054 Magnavox006,007,010,011,013,016, 027,033,035,043,049,066,087,089 Marants013 Marantz011,013,027,069 Memorex005 MGA006,011,014,019,022, 027,041,055,056,061,068
Goldstar003,004,006,011,019, 027,037,050 Hallmark011,027 Hitachi009,011,027,036,037,040, 047,048,063,080,094,097,098 Infinity013 JBL013 Jensen011,027 JVC012,024,036,037,040,048,051,074 Kawasho002,011,027 Kenwood006,011,014,027 Kloss Novabeam006,011,014,027 Kloss Novabeam035,043 KTV078 Loewe011,027 LXI000,013,018,021,023,054 Magnavox006,007,010,011,013,016, 027,033,035,043,049,066,087,089 Marants011 Marantz011,013,027,069 Memorex005 MGA006,011,014,019,022, 027,041,055,056,061,068 MTC011,019,027
Goldstar003,004,006,011,019, 027,037,050 Hallmark011,027 Hitachi009,011,027,036,037,040, 047,048,063,080,094,097,098 Infinity013 JBL013 Jensen011,027 JVC012,024,036,037,040,048,051,074 Kawasho002,011,027 Kenwood006,011,014,027 Kloss Novabeam006,011,014,027 Kloss Novabeam011,027 LVC013,018,021,023,054 Magnavox006,007,010,011,013,016, 027,033,035,043,049,066,087,089 Marants013 Marantz011,013,027,069 Memorex005 MGA006,011,014,019,022, 027,041,055,056,061,068

	018,023
	11,014,019,027,038,084
Panasonic	012,013,038,086
Penney	000,008,011,019,
0	27,040,068,077,086,088
Philco006,00	07,010,011,013,016,019,
	35,037,038,043,087,089
	06,007,010,011,013,016,
	35,037,038,043,066,073
	011,027,045,062,093
	011,019,027,037
Proton	011,027,037,072
Quaser	012,038,092
Radio Shack	
Rudio briden	037,059,064,078
RCA	000,006,011,019,027,
	034,038,044,046,088
Sampo	011,027
Sampung	006,011,014,015,
Samua 0	019,027,036,037,077 17,021,039,056,057,058
Sally00	
)6,011,014,017,018,021,
	40,041,051,071,083,095
	011,020,025,027,037,
snarp	011,020,025,027,037, 052,053,059,060
Signaturo	
	003,094
	011,027,033
)7,010,011,013,016,027,
	35,043,049,066,087,089
	011,027
Текпіка	011,019,027,033,
T 1 <i>i</i>	036,037,040,066 090
	011,027
Toshiba	018,021,023,040,
	071,077,085,090
	051
	019,027
Wards	000,005,006,007,008,
	009,010,011,013,019,
	025,027,028,035,043,
	059,066,076,082,089
Yamaha	006 014 010 027
Zenith	

VCR Code List

Admiral006	3
Aiwa015	
Akai003,017,022,023,063,066	3
Audio Dynamics014,016	3
Bell & Howell002	
Broksonic010	
Candle007,009,013,044,045	
046.052	
Canon008,053	
Capehart001	í
Citizen007,009,013,044,045	
046,052	
Colortyme014	
Craig012	
Curtis-Mathes000,007,008,014	5
015,044,046,053,064,067	
Daewoo013,045,052	
dbx014,016	
Dimensia000	
Dynatech015	
Electrohome027	
Emerson008,009,010,013,015	
020,023,027,034,041	
042,047,049,057,062	
065,067,068,070)
Fisher002,012,018,019	
043,048,058	
Funai015	5
GE000,007,008,032,037,053	3
GE000,007,008,032,037,053 Goldstar009,014,046,060	3
GE000,007,008,032,037,053 Goldstar009,014,046,060 Harman Kardon014	3) 1
GE000,007,008,032,037,053 Goldstar009,014,046,060	3) 1
GE000,007,008,032,037,053 Goldstar009,014,046,060 Harman Kardon014 Hitachi05,015,035,036	3) 1 3
GE000,007,008,032,037,053 Goldstar009,014,046,060 Harman Kardon014 Hitachi005,015,035,036 Instant Replay008	3) 1 3 3
GE000,007,008,032,037,053 Goldstar009,014,046,060 Harman Kardon014 Hitachi005,015,035,036 Instant Replay008 JCL008	30133
GE000,007,008,032,037,053 Goldstar009,014,046,060 Harman Kardon014 Hitachi005,015,035,036 Instant Replay008 JCL008 JC Penney002,005,007,008,014	30433,
GE000,007,008,032,037,053 Goldstar009,014,046,066 Harman Kardon014 Hitachi005,015,035,036 Instant Replay008 JCL002,005,007,008,014 016,030,035,051,055	30433,3
GE000,007,008,032,037,053 Goldstar009,014,046,066 Harman Kardon014 Hitachi005,015,035,036 Instant Replay008 JCL002,005,007,008,014 016,030,035,051,053 JVC002,014,016,030,046	304333,333
GE000,007,008,032,037,053 Goldstar009,014,046,060 Harman Kardon014 Hitachi005,015,035,036 Instant Replay008 JCL002,005,007,008,014 016,030,035,051,053 JVC002,014,016,030,046 Kenwood002,014,016	3)133,33,
GE000,007,008,032,037,053 Goldstar009,014,046,060 Harman Kardon014 Hitachi005,015,035,036 Instant Replay005,015,035,036 JCL002,005,007,008,014 016,030,035,051,053 JVC002,014,016,030,046 Kenwood002,014,016 030,044,046	301333,33,3
GE000,007,008,032,037,053 Goldstar009,014,046,060 Harman Kardon014 Hitachi005,015,035,036 Instant Replay005,015,035,036 JCL002,005,007,008,014 016,030,035,051,053 JVC002,014,016,030,046 Kenwood002,014,016 030,044,046 Lloyd015	301333,33,35
GE000,007,008,032,037,053 Goldstar009,014,046,060 Harman Kardon014 Hitachi005,015,035,036 Instant Replay008 JCL002,005,007,008,014 016,030,035,051,053 JVC002,014,016,030,046 Kenwood	301333,33,351
GE	301333,33,35,5513
GE000,007,008,032,037,053 Goldstar009,014,046,060 Harman Kardon014 Hitachi005,015,035,036 Instant Replay005,015,035,036 JCL002,005,007,008,014 016,030,035,051,053 JVC002,014,016,030,046 Kenwood016,030,044,016 030,044,046 Lloyd	3) 433 7, 7, 7, 7, 7, 7, 7, 7, 7, 7, 7, 7, 7,
GE	3) 1 3 3 3 3 3 3 5 1 3 5 1 3 5 1 3 5 1 3 5 1 5 1 1 5 1 1 5 1 1 1 1 1 1 1 1 1 1 1 1 1
GE	3) 4 3 3 3 3 3 5 1 3 , 1 9
GE	3) 4 5 3 8 , 3 5 , 5 5 1 5 , 1 9 3
GE000,007,008,032,037,055 Goldstar009,014,046,060 Harman Kardon014 Hitachi005,015,035,036 Instant Replay008 JCL002,005,007,008,014 016,030,035,051,055 JVC002,014,016,030,046 Kenwood002,014,016,030,046 Kenwood002,014,016,030,044 Lloyd015 Logik008,029,053,056 Marantz002,008,014,016,029 002,008,014,016,029 	3) 1 3 3 3 3 3 3 5 1 3 5 1 3 5 1 3 5 1 3 5 1 3 5 1 3 5 1 3 5 1 3 5 1 3 5 1 3 5 1 3 5 1 5 1
GE000,007,008,032,037,053 Goldstar009,014,046,060 Harman Kardon014 Hitachi005,015,035,036 Instant Replay008,0035,051,053 JCL016,030,035,051,053 JVC016,030,035,051,053 JVC002,014,016,030,046 Kenwood016,030,044,046 Lloyd002,014,016,030,044 Lloyd	304333,335,355L3,L9357
GE000,007,008,032,037,055 Goldstar009,014,046,060 Harman Kardon014 Hitachi005,015,035,036 Instant Replay008 JCL002,005,007,008,014 016,030,035,051,055 JVC002,014,016,030,046 Kenwood016,030,044,046 Lloyd002,014,016,030,044 Lloyd008,029,053,056 Marantz002,008,014,016,029 	304338,333,3513,193572
GE000,007,008,032,037,055 Goldstar009,014,046,060 Harman Kardon014 Hitachi005,015,035,036 Instant Replay008 JCL008 JC Penney002,005,007,008,014 016,030,035,051,055 JVC002,014,016,030,046 Kenwood016,030,044,046 Lloyd002,014,016,030,044 Lloyd008,029,053,056 Marantz002,008,014,016,029 002,008,014,016,029 	304338,333,3513,1935725
GE000,007,008,032,037,055 Goldstar009,014,046,060 Harman Kardon014 Hitachi005,015,035,036 Instant Replay008,015,035,036 JCL002,005,007,008,014 016,030,035,051,055 JVC002,014,016,030,046 Kenwood016,030,044,046 Lloyd	
GE000,007,008,032,037,053 Goldstar009,014,046,060 Harman Kardon014 Hitachi005,015,035,036 Instant Replay008 JCL002,005,007,008,014 016,030,035,051,053 JVC002,014,016,030,046 Kenwood002,014,016,030,046 Kenwood002,014,016,030,046 Kenwood002,014,016,030,044 Lloyd	304333,336,3513,193572503
GE000,007,008,032,037,055 Goldstar009,014,046,060 Harman Kardon014 Hitachi005,015,035,036 Instant Replay008,015,035,036 JCL002,005,007,008,014 016,030,035,051,055 JVC002,014,016,030,046 Kenwood016,030,044,046 Lloyd	304333,333,3513,1935725035

NEC	002,014,016,030,
	044,046,059,061,064
Panasonic	008,053
Pentex Resear	ch046
Philco	008,029,053,056
Philips	
Pioneer	
Portland	
	008,053
ŘCA	.000,005,007,008,028,
	035,037,054,069
Radio Shack/F	Realistic002,006,
	008,009,012,015,
	019,027,043,053
Samsung	007,013,022,032,042
Scott	004,013,041,049,068
Soars	.002,005,009,012,018,
Seals	019,035,043,048
Sharp	006,024,027,039,045
Signatura	017,020,031,033
Signature	017,026,038
Sony	
Sylvania	008,015,029,053,056
Symphonic	
Tashiko	
Tatung	
Teac	015,030,069
Technics	
Teknika	008,009,015,021
Toshiba	005,013,019,048,049
	007,009
	067
	007
	ch014,016,044
	016
	ots014,016,044
	007
	,006,007,008,009,012,
	3,015,025,027,031,035
	002,014,016,030,046
Zenith	011,017,026,072

Laserdisc Player Code List

Pioneer	33
ProScan	37

Satellite Receiver Code List

Chaparral	80,81
Cheyenne	81
Drake	
General Instruments	92,93,94
Realistic	84
Sierra I,II,III	81
STS1	85

STS2	86
STS3	87
STS4	88
Toshiba	89
Uniden	90
Video Cipher II	91

Cable Box Code List

ABC022	,046,053,054
Anvision	
Cablestar	
Diamond	
Eagle	
Eastern Int.	
General Instrument*	
GI 400*004,	005,015,023,
	,025,030,036
Hamlin003,012	
Hitachi	
Jerrold*004,005,015,	
· · · · · · · · · · · · · · · · · · ·	
Macom	
Magnavox 007,008,019,	021,026,028,
	,033,040,041
NSC	009
Oak*	
Oak Sigma	, ,
Panasonic003	
	0,027,033,001
Philips007,008,019,	021,026,028,
029,032	,033,040,041

Pioneer	018,020,044
RCA	
Randtek	
Regal	
Regency	
Samsung	
Sci. Atlanta *	
Signature	
Sprucer	
Starcom	
Stargate 2000	
Sylvania	
Teknika	
Texscan	
Tocom017,021	
Unika	
Universal	, ,
Viewstar007,008,019	.021.026.028.
Warner Amex	
Zenith*014	
	,,,,

TV/VCR Combinations

Use TV or VCR codes listed for your brand to operate your TV/VCR combo unit.

* See special notes on page 10.

Audio Equipment Code List

ADS AMP01
AIWA CD60
AKAI AMP02,08
DENON CD57
DYNAMIC BASS
AM/FM29
CD25
TAPE26,27
PHONO28
EMERSON CD66
FISHER
AMP23
CD67
HITACHI CD63
JVC
AMP16,58
AM/FM
CD
TAPE33,34
AUX31
KENWOOD
AMP17,74
AM/FM74
CD67,70,77
TAPE71,72
PHONO73
KYOCERA AMP09
LOTTE (NEC)
CD
MAGNAVOX
AMP65
AM/FM65
CD61
MARANTZ
AMP22,76
AM/FM76 CD68
MITSUBISHI
AMP15,59
AM/FM
NAKAMICHI
AMP

ON	KYO	
	AM/FM8	
	CD	
	TAPE	
	PHONO	79
PAN	NASONIC	
	AMP	
	AM/FM	
	CD36,8 TAPE	
	IAPE	57
PHI	LLIPS	
	AMP	
	AM/FM	
	CD	10
PIC	NEER	
	AMP	
	AM/FM	
	CD	
		±1
RCA		
	AMP	
	AM/FM	
	CD07,43,4	
	TAPE	
	PHONO	
		71
REA	ALISTIC CD63.0	36
	CD63,0	36
	CD63,0	
SAN	CD63,0 ISUI CD	
	CD63,0 ISUI CD DTT	45
SAN	CD63,0 ISUI CD YTT CD	45 36
SAN	CD63,0 ISUI CD DTT	45 36
SAN SCC	CD63,0 ISUI CD OTT CD TAPE55,0 ERWOOD	45 36 56
SAN SCC	CD63,0 ISUI CD DTT CD TAPE55,9	45 36 56
SAN SCC	CD63,0 ISUI CD DTT CD TAPE55,5 ERWOOD AMP11,	45 36 56
SAN SCC SHI	CD63,0 ISUI CD DTT CD TAPE55,5 ERWOOD AMP11,	45 56 13
SAN SCC SHI	CD	45 56 13 21 49
SAN SCC SHI	CD	45 36 56 13 21 49
SAN SCC SHI	CD	45 56 13 21 49 46 53
SAN SCC SHI	CD	45 56 13 21 49 46 53
SAN SCC SHI	CD	45 56 13 21 49 46 53 47
SAN SCC SHI SOI	CD	45 56 13 21 49 46 53 47 10
SAN SCC SHI SOI	CD	45 56 13 21 49 46 53 47 10
SAN SCC SHI SON TEA	CD	45 56 13 21 49 46 53 47 10
SAN SCC SHI SON TEA	CD	45 56 13 21 49 46 53 47 10 59
SAN SCC SHI SON TEA	CD	45 56 13 21 46 53 47 10 52 50
SAN SCC SHI SON TEA	CD	45 56 13 21 46 53 47 10 52 50
SAN SCC SHI SON TEA	CD	45 56 13 21 46 53 47 10 52 50



THIS SYSTEMLINK[™]5+ REMOTE CONTROL IS COMPATIBLE WITH MOST MODELS OF THE FOLLOWING BRANDS (with infrared controlled components manufactured after 1984):

> © 1994 Thomson Consumer Electronics, Inc. 2000 Clements Bridge Road Deptford, NJ 08096-2088 Made in Mexico Printed and packaged in the USA Part Number 1Q57 437-01A

