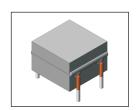
# Through Hole Couple Inductor

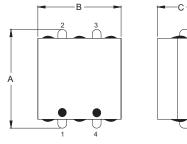
## TDHCB Type

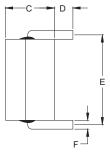
### **Features**


- RoHS compliant.
- Low profile, SMD type.
- High current.
- Magnetic shielded.
- High energy storage and low DCR.
- Provided with embossed carrier tape packing.
- Ideal for power source circuits, DC-DC converter, DC-AC inverters inductor applications.
- In addition to the standard versions shown here, customized inductors are available to meet your exact requirements.



#### **Mechanical Dimension:**







UNIT: mm

SERIES	A	В	С	D	E	R	G
TDHCB1385B	14.5 Max.	13.5 Max.	8.5 Max.	3.5 ± 0.5	13.0 ± 0.5	1.0	4.80
TDHCB1590B	17.5 Max.	14.0 Max.	9.0 Max.	2.5 ± 0.5	15.5 ± 0.5	1.0	5.05

#### Electrical Characteristics: At 25°C: 100KHz, 1V

PART NO.	լ1 (nH)	L @ Isat1 (NH)	2 * Lk <sup>2</sup> (nH)	DCR $(m\Omega)$ MAX	Isat <sup>3</sup> (Adc)
TDHCB1385B-0R3	300±20%	240±20%	200±20%	0.47±20%	60
TDHCB1590B-R45	450±20%	360±20%	300±20%	0.54±20%	55

- 1. L is the inductance of each phase (1-2 @ 4,3 open or 4-3 @ 1,2 open) @100KHz, 1V, 25°C.
- 2. 2\*Lk is two times of leakage inductance (1-4 @ 2,3 short)
  3. Isat1 is the DC current which cause the L drop to L @ Isat1.
- 4. Operating temperature: -40°C to 125°C (including self-temperature rise).

