Parts Manual for

SNAPPER

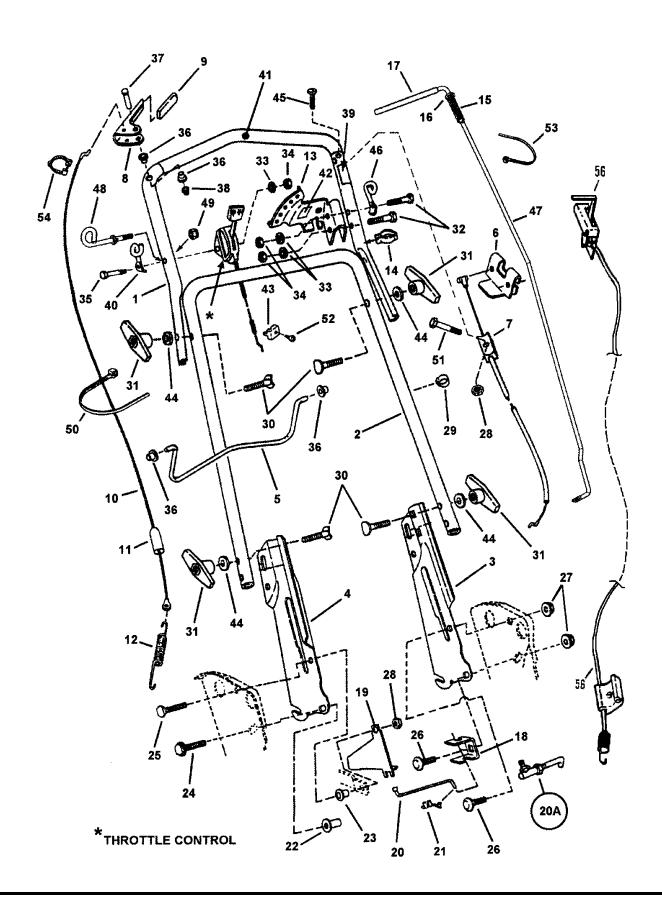
21" STEEL DECK WALK BEHIND MOWERS SERIES 17



PUSH MODELS	PROPELLED
	MODELS
216517B	P215517HC
2167517BV	P216517B
R215517HC	P2167517BV
R2167517BV	P2167517BVE
	P217017BV
	P217017BVE
	RP215517HC
	RP2167517BV
	RP217017BV
	RP2167517BVE
	RP217017BVE
	WP2167517BV
	WP216517BV
	WRP216517BE
	FRP2167517BV
	EP2167517BV
	EP217017BV
	ERP2167517BV
	ERP217017BV
	EFRP2167517BV
	WRPS216517B
	WRPS216517BE


SNAPPER. McDonough, GA, 30253 U.S.A.

PAGE	GROUP
4	HANDLES & CONTROLS
8	CUTTING DECK, BLADES
12	FRONT WHEEL BRACKET
14	SWIVEL CASTER ASSEMBLY
16	REAR WHEEL BRACKETS, LATCHES
18	FRONT WHEELS
20	FRONT WHEELS - SWIVEL MODEL
22	REAR WHEELS
24	DRIVE SYSTEM SELF-PROPELLED PT.1
28	TRANSMISSION (DIFFERENTIAL)
30	THROTTLE CONTROLS
32	KIT, MUFFLER DEFLECTOR
34	ENGINE SPECIFICATIONS
36	SIDE CHUTE, ADAPTER
38	GRASS BAG ACCESSORY
40	DECALS PT. 1
42	DECALS PT. 2
44	SNAPPERIZER ACCESSORY
46	THATCHERIZER ACCESSORY
48	RECYCLING KITS ACCESSORY
50	ELECTRIC START COMPONENTS
52	WIRING SCHEMATIC



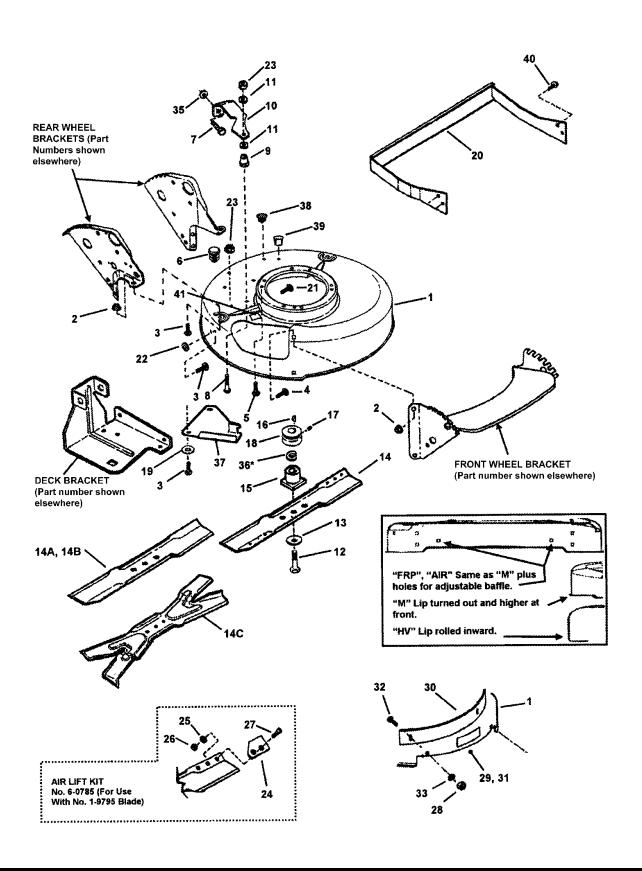
HANDLES & CONTROLS

Item	Part No	Qty	Description	Note
1	7074254	1	HANDLE, Upper	Was 72931 (used on Push Models)
	7074254	1	HANDLE, Upper	used on Self-Propelled
2	7036350	1	HANDLE, Middle- 1990	used on All
3	7046502	1	HANDLE, Lower Left Hand	used on All
4	7035342	1	HANDLE, Lower Right Hand	used on All
5	7047011	1	BAIL, Blade Control	used on All
6	7033904	1	CLIP, Blade Control	used on 2002 Models & Earlier
	7034872	1	CLIP, Blade Control	used on 2003 Models & Later
7	7072933	1	CABLE, Blade Control (49-1/4" long)	used on 2002 Models & Earlier
	7074868	1	CABLE, Blade Control (46-15/16" long)	used on 2003 Models & Later
	7074830	1	CABLE, Blade Control (49" long)	used on Honda 2003 Models & Later
8	7032826	1	HANDLE, Wheel Drive	used on Self-Propelled
9	7014307	1	GRIP, Wheel Drive Handle	used on Self-Propelled
	7029775	1	GRIP, Wheel Drive Handle	used on European Models
10	7072932	1	CABLE, Clutch Pull (Z-Bend, 38-5/8" long)	used on Self-Propelled
11	7012121	1	COVER, Vinyl	used on Self-Propelled
12	7012122	1	SPRING, Clutch	used on Self-Propelled
13	7038478	1	SECTOR, Speed	used on all other Self-Propelled models
14	7024641	3	WIRE TIE, 1.29" Long (Black)	used on Self-Propelled
15	7012093	1	SPRING, Speed Control	used on Self-Propelled
16	7090188	1	WASHER, 3/8" Flat	used on Self-Propelled
17	7023801	1	GRIP, Speed Control Handle	used on all other Self-Propelled models
18	7032830	1	ANCHOR, Speed Control	used on all other Self-Propelled models
19	7032408	1	GUIDE, Lower V-Belt	used on Self-Propelled
20	7023790	1	ROD, Transfer	used on Self-Propelled
20A	7051698	1	ASSEMBLY, Transfer Rod	used on European Models
21	7010937	1	CLIP, Transfer Rod 1/4"	used on Self-Propelled
22	7090895	1	TEE-NUT, 5/16-18	used on Self-Propelled
23	7012114	1	BUSHING, Differential	used on Self-Propelled
24	7090595	1	BOLT, 5/16-18 x 3/4" Hex Flange Lock GR5	used on All
25	7090238	1	SCREW, 5/16-24 x 1" Hex Head Cap GR5	used on All
26	7090799	1	BOLT, 5/16-18 x 5/8" Short Neck Carriage GR5	Was 91026 (used on All)
27	7091601	10	NUT, 5/16-18 Hex Flange Lock GR5	Was 91070 (used on All)
28	7091606	1	NUT, 5/16-24 Hex Center Lock GR5	Was 91074 (used on All)
29	7023813	1	CLIP, Cable/Wiring	used on All
30	7091740	4	SCREW, 5/16-18 x 1-7/8" Curved Head GR2	Was 91189 (used on All)
31	7035744	4	T-KNOB, 5/16-18 (BLACK)	used on All



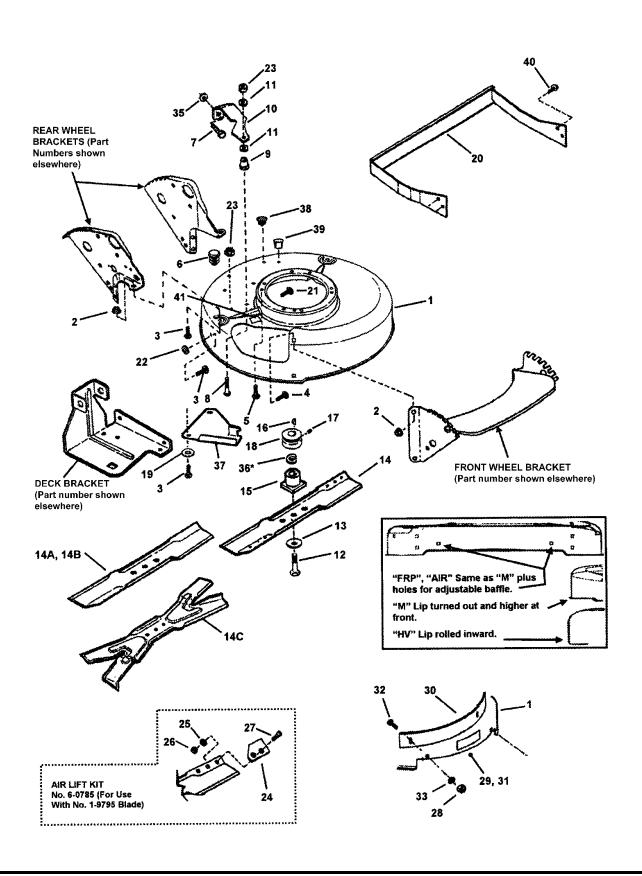
HANDLES & CONTROLS

Item	Part No	Qty	Description	Note
32	7079577	2	SCREW, 1/4-20 x 1-1/2 Hex Head Cap GR5	used on All
33	7090053	3	WASHER, 1/4" Internal Tooth Lock	Was 91023 (used on All)
34	7091576	3	NUT, 1/4-20 Hex GR5 or B	Was 91100 (used on All)
35	7090505	1	SCREW, 1/4-20 x 2" Hex Head Cap GR5	used on All
36	7014343	4	BUSHING	used on All
37	7023792	1	PIN, 1/4" x 1-1/2" (for clutch handle)	used on Self-Propelled
38	7091020	1	PUSH-NUT, 1/4" (for handle pin)	used on Self-Propelled
39	7024211	1	DECAL, Blade Control (Left Hand Side)	used on all (except Euro)
	7029782	1	DECAL, Blade Control (Left Hand Side)	used on European
	7029785	1	DECAL, Handle International Warning	used on European
40	7026141	1	GUIDE, Rope	used on All
41	7075634	1	FOAM GRIP, .84 I.D. x 11" long	Was 73115
	7075634	1	FOAM GRIP, .84 I.D. x 12" long	
42	7024087	1	DECAL, Speed Select	used on Self-Propelled (except Euro)
	7029783	1	DECAL, Speed Select (Euro)	used on Self-Propelled (Euro)
43	7023153	1	CLAMP, Casing	used on All
44	7090391	4	WASHER, 5/16" Internal Tooth Lock	used on All
45	7090545	1	SCREW, 5/16-24 x 1-1/2" Round Hd. Machine, GR5	used on All
46	7022779	1	GUIDE, Rope	used on All
47	7074255	1	LEVER, Speed Control	used on Self-Propelled
48	7046465	1	GUIDE, Rope	used on Self-Propelled
49	7076978	1	NUT, 1/4-20 Hex GR5 or B	used on Self-Propelled
50	7012080	1	CABLE-TIE, 7"	used on Self-Propelled
52	7023154	1	SCREW, #10-32 x 5/8" Hex Head Self-Tap	used on All
51	7079577	1	SCREW, 1/4-20 x 1-1/2" Hex Head Cap, GR5	used on Self-Propelled
53	7024649	1	WIRE TIE, 11" Long (Black)	used on Self-Propelled
	7090505	1	SCREW, 1/4-20 x 2" Hex Head Cap GR5	used on Self-Propelled
54	7026219	1	CLAMP, 7/8" Double Cable	used on Self-Propelled
56	7072023	1	CONTROL, Swivel Wheel Lock Cable 56.5"	used on Swivel Wheel



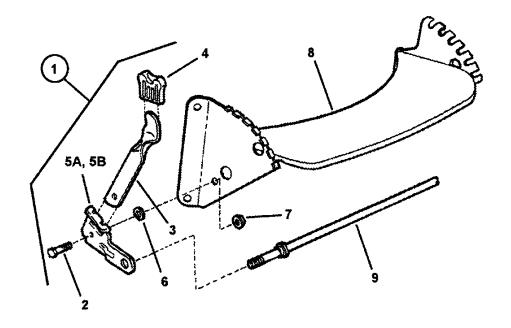
CUTTING DECK, BLADES

Item	Part No	Qty	Description	Note
1	7057663	1	DECK, 21" Mower ("HV" deck w/decals)	
	7058540	1	DECK, 21" Mower (Baffle Type deck w/decals)	used on "FRP" & "EFRP" Air Models only
	7057884	1	DECK, 21" Mower ("M" deck w/decals)	
	7074949	1	DECK, 21" Mower (Swivvel wheel "M" deck w/o decals)	
2	7091601	10	NUT, 5/16-18 Hex Flange Lock, GR5	Was 90585
3	7090731	10	BOLT, 5/16-18 x 1/2" Short Neck Carriage GR5	
4	7091169	1	BOLT, 5/16-18 x 1-1/8" Short Neck Carriage GR5	
5	7090324	3	SCREW, 3/8-16 x 1" Self-Tap	(engine mounting screws)
6	7046780	2	PLUG, Hole	
7	7090534	1	SCREW, 5/16-18 x 1/2" Hex Head Cap, GR5	used on Euro models
8	7090702	1	BOLT, 5/16-18 x 2-1/4" Hex Flange Lock	used on Euro models
9	7013320	1	BUSHING	used on Euro models
10	7033863	1	COVER, Belt	used on Euro models
11	7031961	2	WASHER, 7/16" Flat	used on Euro models
12	7090483	1	SCREW, 3/8-24 x 1-3/4 Hex Head Cap GR5	
13	7012063	2	WASHER, 3/8" I.D. Cone	
14	7019795	1	BLADE, Cutter (European)	used on Euro models
14A	7017168	1	BLADE, Cutter (Mulching)	
14B	7026691	1	BLADE, Cutter (Standard Lift)	
14C	7026407	1	BLADE, 21" Ninja (Quad Edge)	
15	7015626	1	HUB, Blade Drive 25mm	used on Briggs Models
	7012927	1	HUB, Blade Drive 7/8"	used on Honda Models
16	7015894	1	KEY, Woodruff # 605	used on Briggs Models
	7091214	1	KEY, Hi-Pro #HP506	used on Briggs Models
	7010783	1	KEY, Woodruff #505 Hi-Pro	used on Honda Models
17	7090201	1	SCREW, 5/16-18 x 5/16" Hex Socket Set	
18	7015780	1	PULLEY, Engine (25mm I.D. x 2-1/8" O.D.)	used on Briggs Models
	7021764	1	PULLEY, Engine (7/8" I.D. x 2-1/8" O.D.)	used on Honda Models
19	7031961	1	WASHER, 7/16" Flat	
20	7041400	1	WELDMENT, Fender	used on Euro models
21	7091508	2	BOLT, 5/16-18 x 3/4" Short Neck Carriage GR5	Was 90001 (only one shown)
22	7011791	2	RETAINER, 5/16" Bolt	(only one shown)
23	7091601	3	NUT, 5/16-18 Hex Flange Lock, GR5	Was 91070
	7060785	1	KIT, Air Lift	(Includes 4 items below)
24	7032558	2	LIFT, Air	
25	7090391	4	WASHER, 5/16" Internal Tooth Lock	
26	7091297	4	NUT, 5/16-24 Hex, GR5	Was 90223



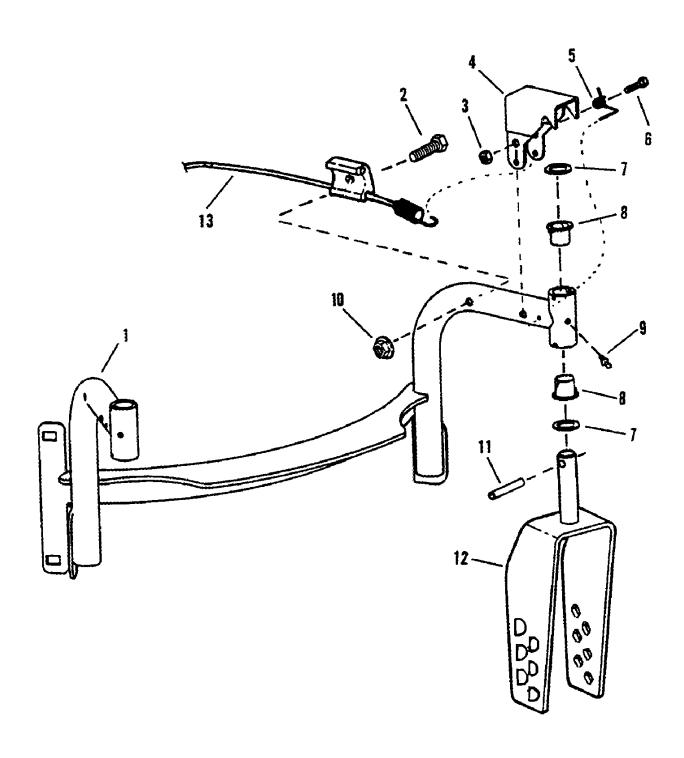
CUTTING DECK, BLADES

Item	Part No	Qty	Description	Note
27	7090228	4	SCREW, 5/16-24 x 21/32" Machine	
28	7090951	2	NUT, 5/16-18 Hex Center Lock	
29	7029193	1	DECAL, Front Baffle	
30	7072426	1	BAFFLE, Front	used on "FRP" & "EFRP" Air Models only
31	7036463	1	DECAL, Front Baffle	
32	7090316	2	BOLT, 5/16-18 x 3/4" Carriage, GR5	
33	7090189	2	WASHER, 5/16" Internal/External Tooth Lock	
34	7024085	2	WINGNUT, 5/16-18 Nyloc	
35	7091076	1	WASHER, 5/16" Flat	
36	7044770	1	SPACER, 1/16" Thick, Blade Hub	
37	7074568	1	BAFFLE, Belt	
38	7046471	3	PLUG, 5/16" Square Hole	used on Push only
39	7045264	3	PLUG, 5/16" Round Hole	Qty 3 on Push; Qty 2 on Self- Propelled
40	7091122	4	SCREW, 1/4-20 x 1/2" Hex Washer Self-Tap	Was 90539
41	7046720	1	DECAL, Warning Chute/Deflector	



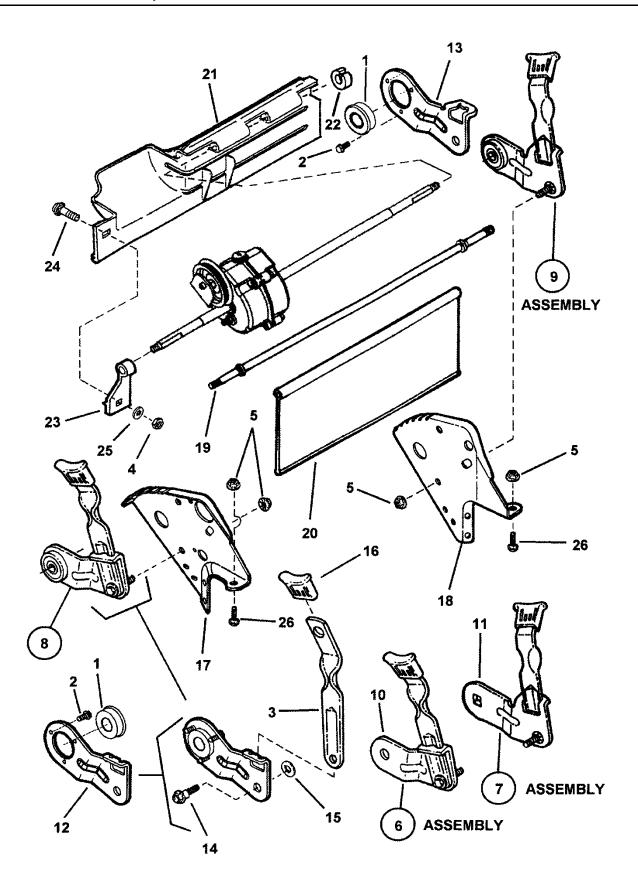
FRONT WHEEL BRACKET

Item	Part No	Qty	Description	Note
1	7051886	1	ASSEMBLY, Right Wheel Arm	(Consists of items 2, 3, 4, 5A & 6)
	7051885	1	ASSEMBLY, Left Wheel Arm	(Consists of items 2, 3, 4, 5B & 6)
2	7015761	2	BOLT, 5/16-18 Hex Washer Face Shoulder	
3	7012325	2	LATCH, Height	
4	7027702	2	GRIP, Latch	
5A	7031017	1	ARM, Right Wheel (Round Hole)	
5B	7031016	1	ARM, Left Wheel (Square Hole)	not shown
6	7011791	2	RETAINER, 5/16" Bolt (Black)	
7	7091601	2	NUT, 5/16-18 Hex Flange Lock	Was 91070
8	7074702	1	WELDMENT, Front Wheel Bracket	Was 41770, Used on 2002 Model Year and Earlier
	7074702	1	WELDMENT, Front Wheel Bracket	used on 2003 Model Year and Later
9	7021119	1	AXLE	



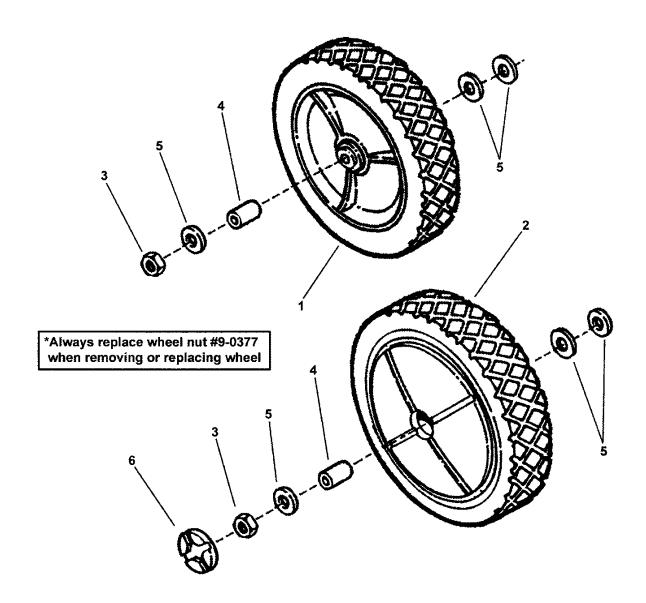
SWIVEL CASTER ASSEMBLY

Item	Part No	Qty	Description	Note
1	7057782	1	WELDMENT, Front Bracket	
2	7079577	1	SCREW, 1/4-20 x 1-1/2" Hex Cap	
3	7090372	1	NUT, 1/4-20 Hex Lock	
4	7072244	1	BRACKET, Swivel Lock	
5	7046668	1	SPRING, Torsion	
6	7090505	1	BOLT, 1/4-20 x 2" Hex	
7	7027344	4	WASHER, 41/64" Flat	Was 15992
8	7046628	4	BUSHING, 5/8" Nylon	
9	7013864	2	LUBE FITTING, Straight (press-fit for .187 dia. Hole)	
10	7076978	1	NUT, 1/4-20 Hex Lock	
11	7014106	2	PIN, 1/4 x 1-3/4" Roll	
12	7072229	1	WELDMENT, L.H. Swivel Bracket	
	7072230	1	WELDMENT, R.H. Swivel Bracket	Was 57789 (Not Shown)
13	7072023	1	CONTROL, Swivel Wheel Lock Cable 56.5"	



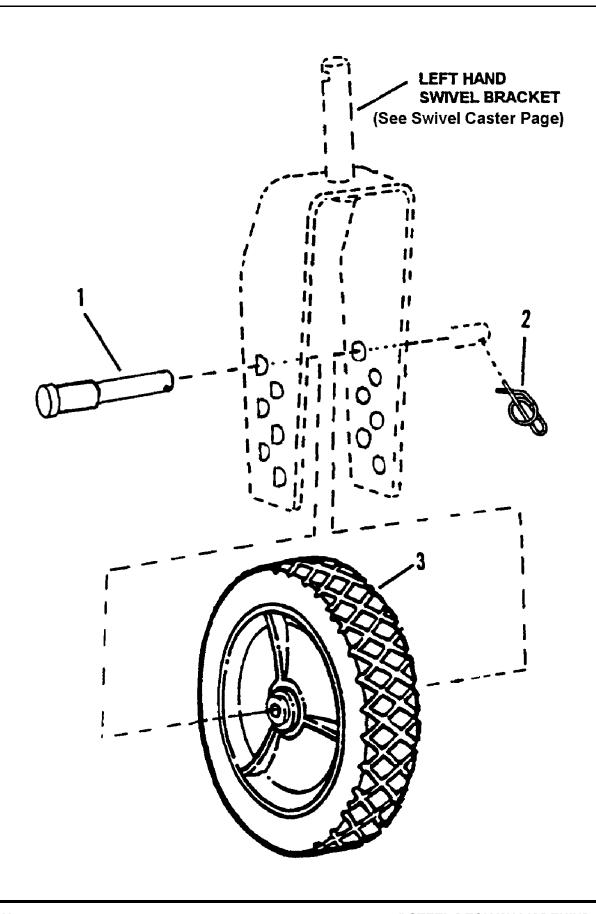
REAR WHEEL BRACKETS, LATCHES

Item	Part No	Qty	Description	Note
1	7012312	2	BALL BEARING, 9/16" I.D.	
2	7091012	3	SCREW, #10-32 x 3/8" Hex Washer Self-Tap	(Torx)
3	7035717	2	LATCH, Height Adjusting (Long)	,
4	7091576	1	NUT, 1/4-20 Hex	Was 90063
5	7091601	6	NUT, 5/16-18 Hex Flange Lock, GR5	Was 91070
6	7054228	1	ASSEMBLY, Wheel Arm, Right Rear (Round hole)	used on Push models (Incl. items 3, 10, 14, 15 & 16)
7	7054229	1	ASSEMBLY, Wheel Arm, Left Rear (Square hole)	used on Push models (Incl. items 3, 11, 14, 15 & 16)
8	7054246	1	ASSEMBLY, Wheel Arm (Right Rear)	Was 54230 (Self-Propelled models)(Incl. 1, 2, 3, 12, 14, 15 & 16)
9	7054247	1	ASSEMBLY, Wheel Arm (Left Rear)	Was 54231 (Self-Propelled Models)(Includes 1, 2, 3, 13, 15, & 16)
10	7033776	1	ARM, Round Axle End, Right Rear (Round hole)	used on Push models
11	7033775	1	ARM, Square Axle End, Left Rear (Square hole)	used on Push models
12	7032722	1	ARM, Wheel, Right Rear	used on Self-Propelled models
13	7032723	1	ARM, Wheel, Left Rear	used on Self-Propelled models
14	7011078	2	BOLT, 5/16-18 x 1" Shoulder	
15	7011791	2	RETAINER, 5/16" Bolt	
16	7027702	2	GRIP, Latch	
17	7033494	1	BRACKET, Right Rear Wheel	
18	7033495	1	BRACKET, Left Rear Wheel	
19	7021119	1	AXLE	Rear axle on Push Models; Front axle on All Models
20	7035741	1	GUARD, Rear Foot	used on Push models
21	7029008	1	GUARD, Rear Foot	used on Self-Propelled models (except European)
	7017010	1	GUARD, Rear Foot	used on Euro Self-Propelled models
22	7023791	1	RING, Split (Black)	used on Self-Propelled models
23	7012616	1	SUPPORT, Foot Guard	used on Self-Propelled models
24	7091604	1	BOLT, 1/4-20 x 1/2" Short Neck Carriage GR5	Was 90005 (used on Self- Propelled models)
25	7090053	1	WASHER, 1/4" Internal Tooth Lock	Was 91023
26	7090731	2	BOLT, 5/16-18 x 1/2" Short Neck Carriage GR5	



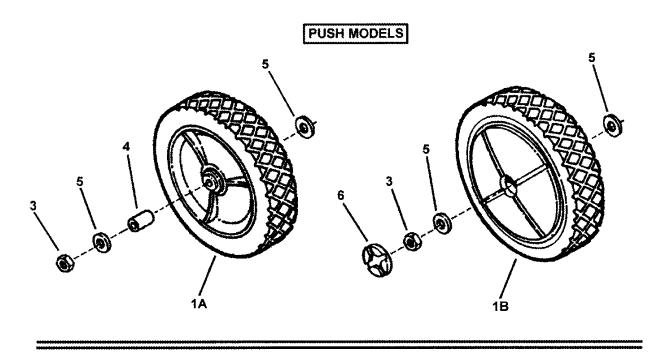
FRONT WHEELS

Item	Part No	Qty	Description	Note
1	7022374	2	WHEEL, 8 x 1.75 Plastic	used on 2002 Model Year and Earlier
2	7029010	2	WHEEL, 8 x 1.75 Plastic	used on 2003 Model Year and Later
3	7090377	2	NUT, 7/16-20 Hex Center Lock Jam (thin)	
4	7012309	2	BUSHING, Axle	
5	7031961	6	WASHER, 7/16 x 1" O.D. Flat	Qty. of (2) for Push; Qty. of (1) for Self-Propelled Models
6	7017829	2	PLUG, Wheel	

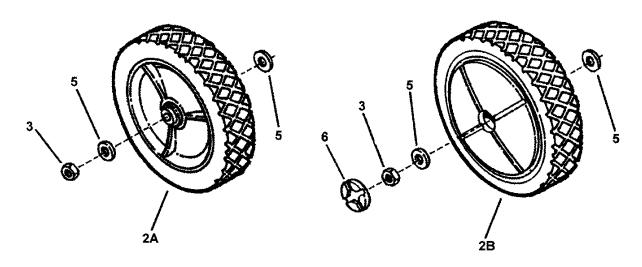


FRONT WHEELS - SWIVEL MODEL

<u>Item</u>	Part No	Qty	Description	Note
1	7072243	2	PIN, Wheel - Stepped .435 DIA x 2.725 Long	
2	7046708	2	PIN, Swivel Wheel Lock	
3	7046990	2	WHEEL, 8 x 1.75 Plastic - Gray	

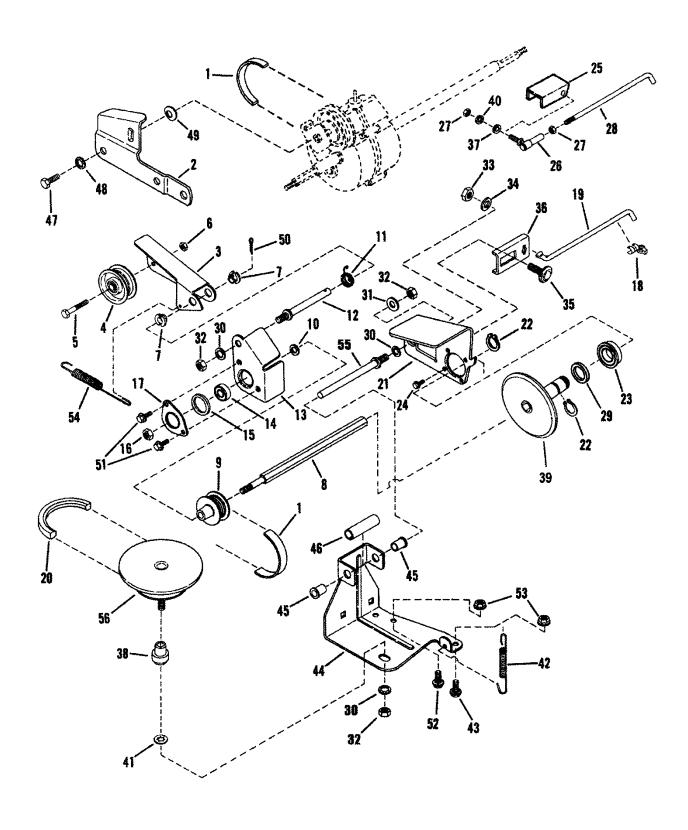


SELF-PROPELLED MODELS




REAR WHEELS

Item	Part No	Qty	Description	Note
1A	7035739	2	WHEEL, 10 x 1.75" Plastic (Push Models)	used on 2002 Model Year and Earlier
1B	7074924	2	WHEEL, 10 x 1.75" Plastic (Push Models)	used on 2003 Model Year and Later
2A	7035740	2	WHEEL, 10 x 1.75" Plastic (Self-Propelled Models)	used on 2002 Model Year and Earlier
2B	7029011	2	WHEEL, 10 x 1.75" Plastic (Self-Propelled Models)	used on 2003 Model Year and Later
3	7090377	2	NUT, 7/16-20 Hex Center Lock Jam	
4	7012309	2	BUSHING, Axle	
5	7031961	4	WASHER, 7/16 x 1" O.D. Flat	
6	7017829	2	PLUG, Wheel	



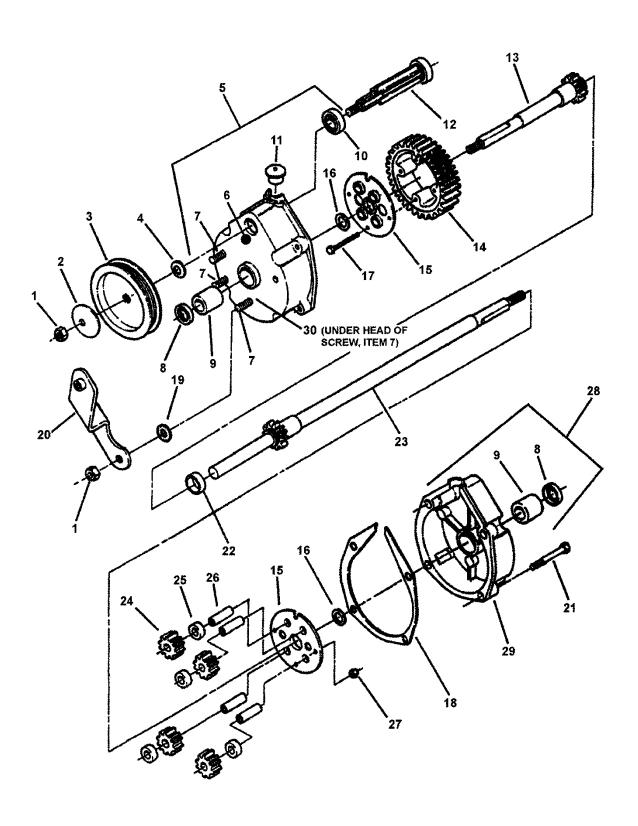
DRIVE SYSTEM SELF-PROPELLED PT.1

Item	Part No	Qty	Description	Note
1	7012354	1	BELT, Poly-Vee	
2	7034179	1	LINK, Differential	
	7051921		ASSEMBLY, Clutch Idler	(includes items 3 thru 7)
3	7032832	1	ARM, Clutch Idler	
4	7012124	1	PULLEY, Idler	
5	7091025	1	SCREW, 1/4-28 x 1-3/8" Hex Head Cap GR5	
6	7090303	1	NUT, 1/4-28 Hex Top Lock	
7	7012117	2	BUSHING, 3/8" Plastic	
8	7072284	1	SHAFT, Hex Drive	
9	7024521	1	PULLEY, Poly-V, 2" O.D.	Non Commercial Models
10	7012316	1	WASHER, 3/8" Flat	
11	7012126	1	SPRING, Torsion	
12	7012111	1	STUD, Idler (3/8-24 thread)	
13	7031873	1	HOLDER, Bearing (Inner Half)	
14	7028014	1	BEARING, Ball, .38 I.D. Spherical O.D.	
15	7011025	1	O-RING	
16	7090289	1	NUT, 3/8-24 Hex Center Lock GR5 or B	
17	7031809	1	HOLDER, Bearing (Outer Half)	
18	7010937	1	CLIP, 1/4" Right Arc (Transfer Rod)	
19	7023790	1	ROD, Transfer	used on Non-Euro models
20	7046784	1	BELT, Engine Drive 3L (Stretch)	used on Self-Propelled
21	7035477	1	PLATE, Thrust	
22	7010746	2	RING, 5/8" External Retaining	used on Self-Propelled
23	7026693	1	BALL BEARING, 3/4" I.D.	used on Self-Propelled
24	7090981	4	SCREW, #10-32 x 1/4" Self-Tap Machine	
25	7032664	1	SHIELD, Hex Shaft	used on Self-Propelled Euro only
	7051698	1	ASSEMBLY, Transfer Rod (Incl. items 26, 27 & 28)	used on Self-Propelled Euro only
26	7015753	1	BALL JOINT, 1/4-28	used on Self-Propelled Euro only
27	7090095	1	NUT, 1/4-28 Hex GR5	used on Self-Propelled Euro only
28	7015752	1	LINK, Transfer	used on Self-Propelled Euro only
29	7010121	1	WASHER, 3/4" Shim	
30	7090390	3	WASHER, 3/8" Internal Tooth Lock	
31	7090122	1	WASHER, 3/8" Flat	
32	7091630	3	NUT, 3/8-24 Hex, GR B	
33	7091511	1	NUT, 5/16-18 Hex GR5 or B	Was 90196 (continued on next page)
34	7090187	1	WASHER, 5/16" Split Lock	
35	7090316	1	BOLT, 5/16-18 x 3/4" Short Neck Carriage GR5	Was 91097



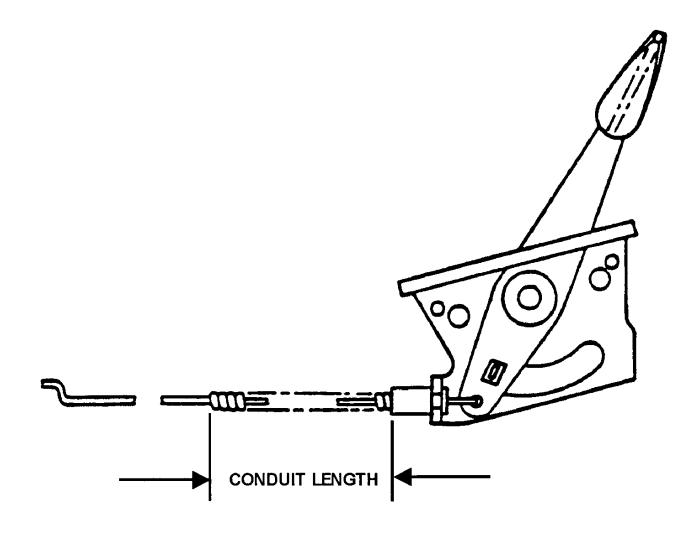
DRIVE SYSTEM SELF-PROPELLED PT.1

<u>Item</u>	Part No	Qty	Description	Note
36	7032831	1	CONNECTOR, Transfer Rod	
37	7091294	1	WASHER, Flat 1/4"	used on Self-Propelled Euro only
38	7017696	1	BUSHING	
39	7041855	1	DISC, Driven (Cantilever)	
40	7090053	1	WASHER, 1/4" Internal Tooth Lock	used on Self-Propelled Euro
41	7013847	1	RETAINER, 3/8" Bolt	
42	7029025	1	SPRING, Wheel Drive	
43	7090799	1	BOLT, 5/16-18 x 5/8" Short Neck Carriage GR5	Was 91026
	7052987	1	ASSEMBLY, Deck Bracket (Incl. items 44, 45 & 46)	used on 2002 Models & Earlier
44	7033774	1	BRACKET, Deck	
	7059462	1	BRACKET, Deck (Incl. item 7)	used on 2003 Models & Later
45	7012306	2	BUSHING, lange Plastic	
46	7021758	1	SPACER	used on Commercial models
47	7090534	1	SCREW, 5/16-18 x 1/2" Hex Head Cap, GR5	
48	7090391	1	WASHER, 5/16" Internal Tooth Lock	
49	7011724	1	WASHER, Spring	
50	7091597	1	PIN, 3/32 x 1/2" Cotter	Was 90555
51	7091122	2	SCREW, 1/4-20 x 1/2" Hex Washer Self-Tap	Was 90539
52	7090731	1	BOLT, 5/16-18 x 1/2" Short Neck Carriage GR5	
53	7091601	2	NUT, 5/16-18 Hex Flange Lock, GR5	Was 91070
54	7012122	1	SPRING, Clutch	
55	7012125	1	GUIDE, Thrust Plate (3/8-24 thread)	
56	7061275	1	KIT, Drive Disc Assembly	comprised of 73528 (disc), 91302 (nut), 13893 & 17696 (bushings)



TRANSMISSION (DIFFERENTIAL)

Item	Part No	Qty	Description	Note
	7059070	1	ASSEMBLY, Transmission	Was 53945 (Includes 1 thru 30)
1	7092062	4	NUT, 5/16-24 Hex Lock, GR C	Was 11201
2	7092063	1	WASHER, Cone	
3	7019213	1	PULLEY, Poly-Vee Belt	
4	7011724	2	WASHER, Spring	only 1 shown
5	7053942	1	ASSEMBLY, Right Housing	(Includes items 6, 7, 8, 9 & 10)
6	7029034	1	HOUSING, Right Side	
7	7014155	3	SCREW, 5/16-24 x 1-1/8" Rib Neck, GR5	
8	7012314	2	SEAL, 5/8" Internal Dia.	
9	7029035	2	BEARING, Tapered- (Differential Housing)	
10	7073963	1	BEARING, Ball, .437 I.D. x 1.125 O.D. x .375 Thk.	Was 11767
11	7016544	1	PLUG, Housing	
12	7050767	1	GEAR, Input	
13	7050830	1	AXLE, Short	
14	7012495	1	GEAR, Differential (46 tooth)	
15	7031970	2	PLATE, 46T Gear	
16	7031965	2	WASHER, Thrust, 3/4" I.D.	
17	7090557	4	SCREW, #10-32 x 1-1/2" Hex Head Cap GR5	only 1 shown
18	7011774	1	GASKET, Housing	
19	7090189	3	WASHER, 5/16" Internal/External Tooth Lock	only 1 shown
20	7051903	1	BRACKET, Differential	
21	7091825	4	SCREW, 1/4-20 x 1-1/4" Hex Washer Self-Tap	only 1 shown
22	7012543	1	SPACER, Axle Gear	
23	7050831	1	AXLE, Long	
24	7021115	4	GEAR, Pinion (12 tooth)	
25	7012500	4	SPACER, Pinion Gear	
26	7011110	4	SHAFT, Pinion	
27	7090376	4	NUT, #10-32 Hex Nyloc	only 1 shown
28	7053939	1	ASSEMBLY, Left Housing	(Includes items 8, 9 & 29)
29	7029033	1	HOUSING, Left	
30	7024442	3	GASKET, 5/8" O. D.	
	7061017		"00" Grease (32 oz.)	



THROTTLE CONTROLS

Item	Part No	Qty	Description	Note
	7029036	1	CONTROL, Throttle (48" long)	used on Briggs 4 Cycle
	7074829	1	CONTROL, Throttle (46" long)	used on Honda 4 Cycle
	7075711	1	CONTROL, Throttle (46-3/16" long)	used on Honda 4 Cycle
	7075712	1	CONTROL, Throttle (49-13/16" long)	used on Briggs 4 Cycle

Footnotes:

Measure cable on mower before ordering.

No Diagram Available

Parts List Only

KIT, MUFFLER DEFLECTOR

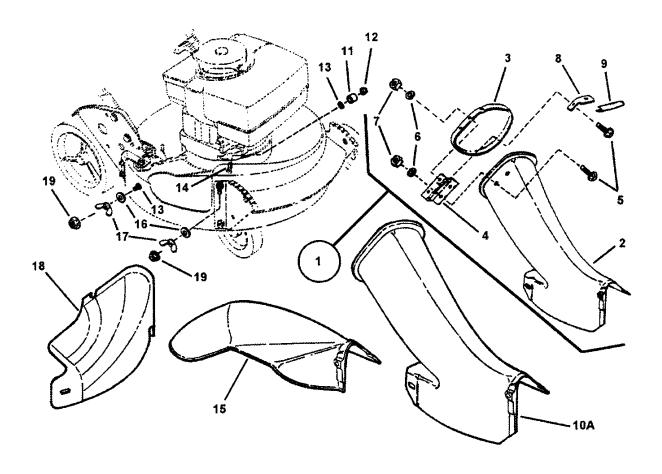
<u>Item</u>	Part No	Qty	Description	Note
	7063302	1	KIT, Muffler Deflector (Includes below 3 items)	used on Honda Model
	7075292	1	DEFLECTOR, Comp. Muffler	Honda # 18430-ZL8-000
	7075293	1	CAP, Muffler	Honda # 18348-ZL8-000
	7075294	4	SCREW, Tapping	Honda # 90055-ZE1-000

No Diagram Available

Parts List Only

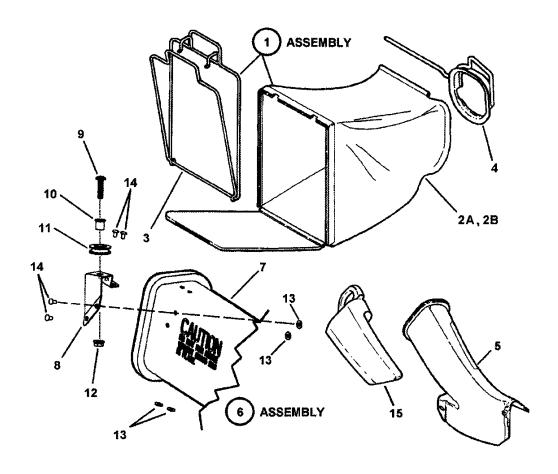
ENGINE SPECIFICATIONS

Item	Part No	Qty	Description	Note
		1	ENGINE, 5.5 HP Honda, Recoil	Model GCV160A1A; Type 635170
		1	ENGINE, 6.5 HP B&S, Recoil	Model 123K02; Type 0124-E1
		1	ENGINE, 6.75 HP B&S, Recoil	Model 126602; Type 0113-E1
		1	ENGINE, 6.75 HP B&S, Recoil	Model 126602; Type 0116-E1
		1	ENGINE, 6.75 HP B&S, Electric Start	Model 126607; Type 0115-E1
		1	ENGINE, 6.75 HP B&S, Recoil	Model 126602; Type 0117-E1
		1	ENGINE, 6.75 HP B&S, Recoil	Model 126602; Type 0118-E1
		1	ENGINE, 7 HP B&S, Electric Start	Model 128607; Type 0113-E1
		1	ENGINE, 7 HP B&S, Recoil	Model 128602; Type 0149-E1
		1	ENGINE, 7 HP B&S, Recoil	Model 128602; Type 0112-E1




SIDE CHUTE, ADAPTER

Item	Part No	Qty	Description	Note
1	7051951		ASSY, Bag Adapter & Cover (Incl 8 items below)	used on European Models Only
2	7016107	1	ADAPTER, Grass Bag	
3	7019287	1	COVER, Bag Adapter	
4	7023000	1	HINGE, Chute Cover	
5	7091064	5	BOLT, 1/4-20 x 1/2" Short Neck Carriage GR5	
6	7090053	5	WASHER, 1/4" Internal Tooth Lock	Was 91023
7	7091576	5	NUT, 1/4-20 Hex	Was 91100
8	7032661	1	STOP, Cover	
9	7023042	1	MOLDING, Trim	
10A	7016050	1	ADAPTER, Grass Bag	
10B	7058037		ASSEMBLY, Grass Bag Adapter	
11	7024340	1	SPACER, .316 I.D. x .375 O.D. x .310 thick	
12	7090951	1	NUT, 5/16-18 Hex Large Flange Center Lock	
13	7011791	1	RETAINER, 5/16" Bolt	
14	7091508	1	BOLT, 5/16-18 x 3/4" Short Neck Carriage GR5	Was 90001
15	7042965	1	CHUTE, Side	
16	7090122	2	WASHER, 3/8" Flat	Was 91514
17	7024085	2	WING-NUT, 5/16-18 Nyloc	
18	7029149	1	COVER, 21" Deck	
19	7090951	2	NUT, 5/16-18 Hex Large Flange Center Lock	




GRASS BAG ACCESSORY

Item	Part No	Qty	Description	Note
	7061919	1	KIT, Grass Bag Catcher	Was 61824 (Includes 2 thru 5)
1	7059322	1	ASSEMBLY, Grass Bag (Includes 2 thru 4)	Was 54058
2A	7074425	1	BAG, Door Type (Black w/Gold Letters) (12" Wide)	
2B	7075765	1	BAG, Door Type (Black w/Gray Letters) (12" Wide)	NOTE: Bag assembly 58571 is composed of items 2B, 3 & 4.
3	7051906	1	ASSEMBLY, Bag Wire (12" Wide)	
4	7042489	1	CONNECTOR, Grass Bag (weldment)	
5	7016050	1	ADAPTER, Bag	for Euro Bag Adapter ass'y see SIDE CHUTE ADAPTER page.
6	7058037	1	ASSEMBLY, Grass Bag Adapter	(Includes items 7 thru 14)
7	7047081	1	ADAPTER, Bag	
8	7047082	1	BRACKET, Rope Pulley	
9	7091984	1	SCREW, 5/16-18 x 1-1/4" Pan Head Machine	
10	7012306	1	BUSHING, Flange	
11	7024228	1	PULLEY, Plastic	
12	7091601	1	NUT, 5/16-18 Hex Flange Lock GR5	Was 91070
13	7072107	4	WASHER, 15/32" Flat	
14	7013860	4	RIVET, 3/16 x .344	
15	7016814	1	PLUG, Chute Adapter	



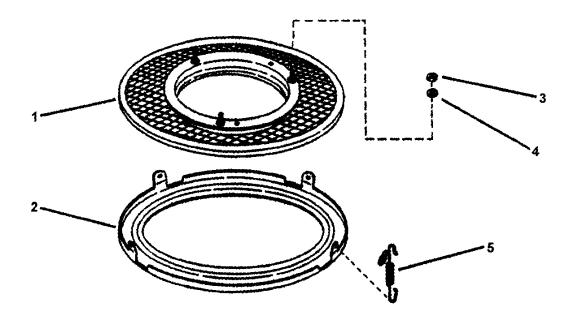
DECALS PT. 1

Item	Part No	Qty	Description	Note
1	7024211	1	DECAL, Blade Control	
2	7024087	1	DECAL, Speed Select	used on Self-Propelled models
3	7013010	1	DECAL, Danger, Cut Finger	
4	7029779	1	DECAL, Spark Plug International Symbol	
5	7074135	1	DECAL, Noise (European)	
6	7073433	1	DECAL, 2001 Year of Manufacture	not shown
	7074548	1	DECAL, 2002 Year of Manufacture	not shown
	7075378	1	DECAL, 2003 Year of Manufacture	shown
7	7029470	1	DECAL, Patent Numbers	
8	7022841	1	DECAL, Warning (Euro)	
9	7046357	1	DECAL, Warning	
10	7029776	1	DECAL, Euro Community (CE)	
11	7029784	1	DECAL, Deck/Chute (European)	
12	7072921	1	DECAL, Deck Warning	
13	7046720	1	DECAL, Warning Chute/Deflector	
14	7036463	1	DECAL, Front Baffle	used on "FRP" & "EFRP" Air Models only



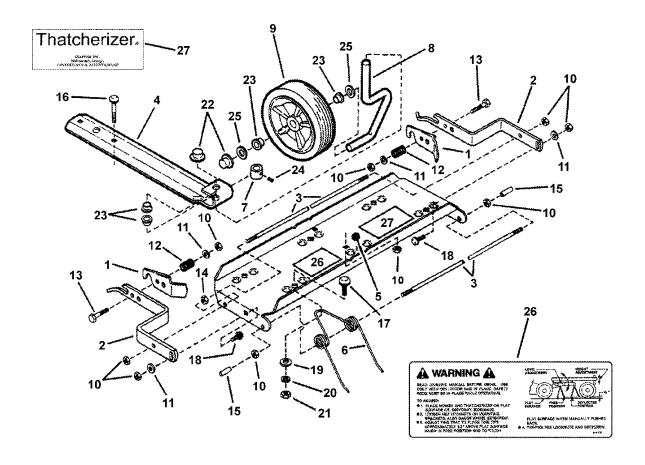
DECALS PT. 2

Item	Part No	Qty	Description	Note
15	7073462	1	DECAL, Caution Symbols	
16	7029057	1	DECAL, Medallion	
17	7073335	1	DECAL, OPEI	
18	7074386	1	DECAL, SNAPPER (Commercial)	gold letters/red border/black background
	7075618	1	DECAL, SNAPPER	gray letters/red border/black background
19	7041942	1	DECAL, Shift Warning	used on Self-Propelled models
20	7016134	1	DECAL, Caution Tag	not used in 2003 model year
21	7075619	1	DECAL, Ninja	
22	7075750	1	DECAL, Hi-Vac	



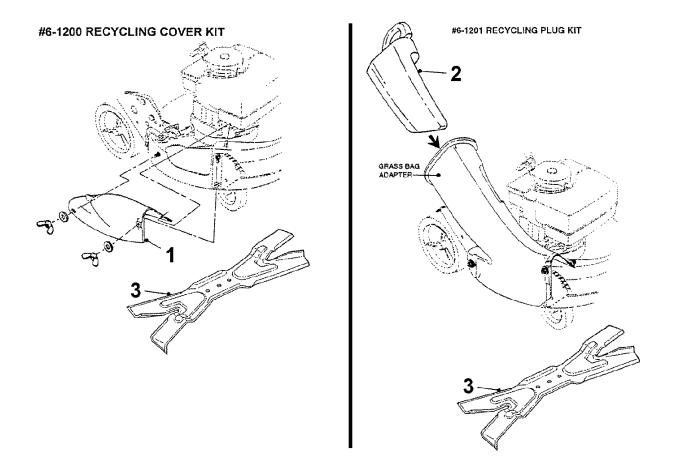
SNAPPERIZER ACCESSORY

<u>Item</u>	Part No	Qty	Description	Note
	7060440	1	KIT, Snapperizer (Incl. items 1 & 2 thru 5)	used on Hi-Vac Rolled Under- Lip Decks)
	7063041	1	KIT, Snapperizer (Incl. items 1 & 2A thru 5)	used on "FR" Type Decks
1	7051243	1	SCREEN, Fastener Assembly	
2	7039759	1	RING, Bottom (21.77" Inside Diameter)	
2A	7072002	1	RING, Bottom (22.60" Inside Diameter)	
3	7091297	3	NUT, 5/16-24 Hex, GR5	Was 90223, only 1 shown
4	7090187	3	WASHER, 5/16" Split Lock	only 1 shown
5	7012587	3	SPRING	only 1 shown



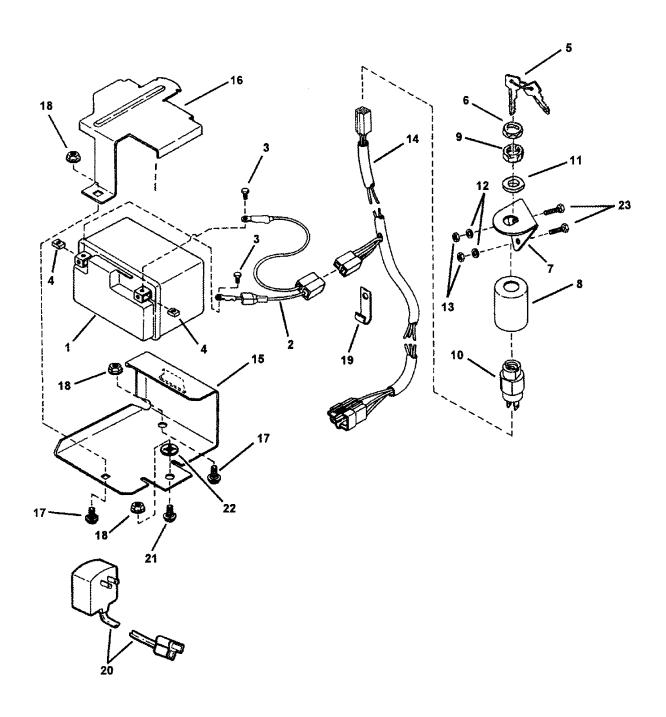
THATCHERIZER ACCESSORY

Item	Part No	Qty	Description	Note
	7061256	1	KIT, Thatcherizer (Incl. items 1 thru 27)	
1	7032891	2	LATCH, Frame Attachment	
2A	7026572	1	BAR, Mount (Right Hand)	
2B	7026573	1	BAR, Mount (Left Hand)	
3	7018499	2	ROD, Tine	
4	7018700	1	SUPPORT, Wheel	
5	7019948	1	TRAY, Tine	
6	7018496	6	KIT, Tine Thatching Spring	Was 60574
7	7014100	1	BUSHING, Wheel Adjuster	
8	7018493	1	AXLE, Wheel	
9	7018189	1	WHEEL, 7.00 x 1.50 Gage	
10	7091705	10	NUT, 1/4-20 Hex Top Lock	Was 90761 (only 9 shown)
11	7091294	4	WASHER, 1/4" Flat	Was 90055
12	7022425	2	SPRING, Compression	
13	7090825	2	BOLT, 1/4-20 x 1-1/4" Hex, GR5	
14	7091576	2	NUT, 1/4-20 Hex, GR5	Was 90063
15	7022424	2	CAP, Vinyl	
16	7090015	2	BOLT, 1/4-20 x 2-1/2" Square Neck Carriage	only 1 shown
17	7091303	6	BOLT, 5/16-18 x 1" Square Neck Carriage, GR5	Was 90383 (only 1 shown)
18	7091530	2	BOLT, 1/4-20 x 3/4" Square Neck Carriage, GR5	Was 90074
19	7014098	6	WASHER, Reinforcing	only 1 shown
20	7090187	6	WASHER, 5/16" Split Lock	only 1 shown
21	7091511	6	NUT, 5/16-18 Hex, GR5	Was 90196 (only 1 shown)
22	7014101	2	NUT, 1/2" Push	
23	7014342	4	BEARING, Nyliner	
24	7014103	1	SCREW, 5/16-18 x 1/4" Set	
25	7090250	2	WASHER, 1/2" Flat	
26	7014115	1	DECAL, Adjustment	
27	7014062	1	DECAL, Thatcherizer	



RECYCLING KITS ACCESSORY

<u>Item</u>	Part No	Qty	Description	Note
	7061200		KIT, Recycling Cover (Includes the 2 items below)	for 4HP & above engines
	7061201		KIT, Recycling Plug (Incl. items 1 & 2 below)	for 4HP & above engines
1	7029149	1	COVER, 21" Deck	
2	7016814	1	PLUG, Chute Adapter	
3	7026407	1	BLADE, 21" Quad Edge Ninja	



ELECTRIC START COMPONENTS

Item	Part No	Qty	Description	Note
	7067012	1	KIT, Battery (Includes 4 items below)	
1	7067012	1	BATTERY, 12 Volt, 35 CCA	Was 19763
2	7015488	1	HARNESS, Battery	
3	7043977	2	SCREW, #10-24 x 1/2" Pan Head Machine	
4	7090932	2	NUT, #10-24 Square	
	7058120	1	ASSEMBLY, Switch/Bracket (Incl items 5 thru 10)	
5	7011138	1	KEY (Set of Two)	
6	7023506	1	BEZEL (Seal & Face Nut)	
7	7071972	1	BRACKET, Ignition Switch	
8	7029080	1	COVER, Switch	
9	7012685	1	NUT, 5/8-32 Hex Lock	
10	7028765	1	SWITCH, Ignition (spring loaded ON/OFF 2 prong)	
11	7016132	1	SPACER	
12	7090053	2	WASHER, 1/4" Internal Tooth Lock	Was 91023
13	7090095	2	NUT, 1/4-28 Hex, GR5 or B	Was 91024
14	7074383	1	HARNESS, Wiring	
15	7032906	1	BRACKET, Battery	
16	7036132	1	COVER, Battery	
17	7090731	2	BOLT, 5/16-18 x 1/2" Short Neck Carriage GR5	
18	7091601	3	NUT, 5/16-18 Hex Flange Lock, GR5	Was 90585
19	7012652	1	CLIP, Wiring	
20	7061188	1	CHARGER, Battery (120 Volt; 60 Hertz)	Was 18834
	7018977	1	CHARGER, Battery (230 Volt; 50 Hertz)	
21	7090799	1	BOLT, 5/16-18 x 5/8" Short Neck Carriage GR5	Was 91026
22	7011791	1	RETAINER, 5/16" Bolt	
23	7091025	2	SCREW, 1/4-28 x 1-3/8" Hex Head Cap GR5	

STARTER MOTOR BLACK BLACK -1 BAIL SWITCH RED (Closed with Bail Depressed) BLACK KEY SWITCH (Spring Loaded "NO") RED ORANGE BLACK ORANGE BATTERY To Engine Alternator (Round Plug) DIODE WIRING SCHEMATIC FOR 6HP BRIGGS ENGINE

WIRING SCHEMATIC

Item	Part No	Qty	Description	Note
		-	WIRING SCHEMATIC FOR BRIGGS & STRATTON ELECTRIC STARE ENGINE	

Parts Manual for



21" STEEL DECK WALK BEHIND MOWERS SERIES 17

IT IS THE POLICY OF SNAPPER TO IMPROVE ITS PRODUCTS WHENEVER IT IS POSSIBLE AND PRACTICAL TO DO SO. WE RESERVE THE RIGHT TO MAKE CHANGES OR ADD IMPROVEMENTS AT ANY TIME WITHOUT INCURRING ANY OBLIGATION TO MAKE SUCH CHANGES ON PRODUCTS MANUFACTURED PREVIOUSLY.

SNAPPER, McDonough, GA, 30253 U.S.A.