


19" 120 VOLT ELECTRIC WALK BEHIND MOWER SERIES 1



MODEL
19E01
19E01D



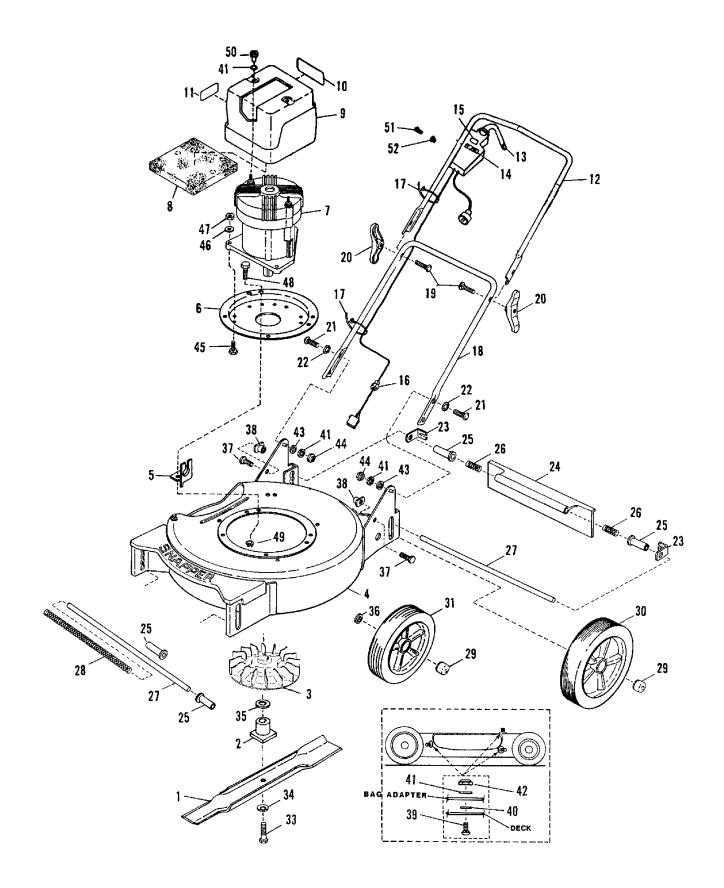
COPYRIGHT © 2005 SNAPPER PRODUCTS, INC. ALL RIGHTS RESERVED.

Manual No. 7015175 TP 400-5108-1-WB-N

Revision 1, 9/27/2005

PAGE GROUP

- 4 HANDLES, DECK, MOTOR, & WHEELS
- 8 CHUTE, BAG, & DECALS

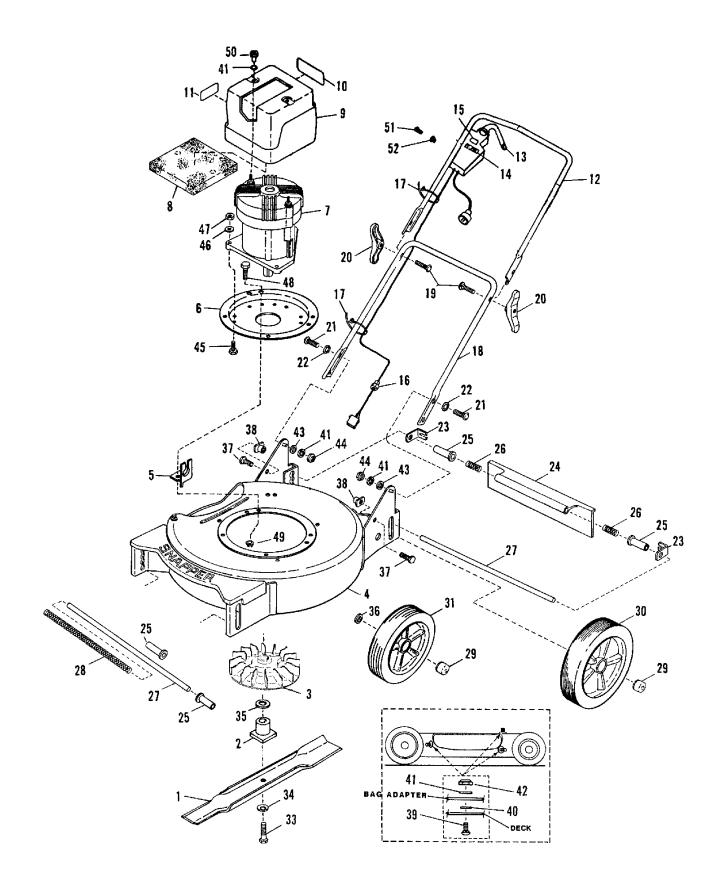


HANDLES, DECK, MOTOR, & WHEELS

Item	Part No	Qty	Description	Note
1	7019712	1	BLADE, Cutting	
2	7014262	1	HUB, Blade	
3		1	*FAN, Cooling (B&S #280478)	(Includes item 35)
4	40525	1	DECK (Weldment)	
5	7032406	1	CLIP, Strain Relief	
6		1	*PLATE, Adapter (B&S #223184)	
7		1	*MOTOR, Electric Model #748001-0126-01	
8		1	*FILTER (B&S #271711)	
9		1	*SHROUD, Motor (B&S #280413)	Includes 10 & 11
10	7014937	1	DECAL, Grass Bag Warning	
11	7014898	1	DECAL, Discharge Warning	
12	7051487	1	UPPER Handle Assembly	
13		1	*CONTROL, Electric (B&S #399192)	
14	7014879	1	*N/A 04 DECAL, Starting	
15	7014907	1	*N/A 2001 DECAL, Circuit	
16	7014894	1	STRAIN-RELIEF, Harness	
17	7012080	1	CABLE TIE, 7.0	
18	7039746	1	HANDLE, Lower	
19	7090015	2	RHSNB, 1/4C X1-3/4 GR2 YZ	
20	7015693	2	WN, 1/4C ZP	Was 14207
21	7091303	2	RHSSNB, 5/16C X1 GR5 YZ	Was 90383
22	7090189	2	IETLW, 5/16 ZP	
23	7032118	2	CLIP, Guard Retaining	
24	7018444	1	GUARD, Rear Foot	
25	7013320	4	BUSHING, Height Adjusting	
26	7013027	2	SPRING, Rear Axle	
27	7034357	2	AXLE, Front & Rear	Was 37946
28	7013307	1	Spring, Front Axle	
29	7013024	4	HUB-CAP 3/8 I.D.	
30	7029399	2	WHEEL, Rear 8 x 1.75	Was 18485
31	7026160	2	WHEEL, Front 7 x 1.50	Was 18484
33	7090871	1	SCREW, 5/16-24 x 1-1/4" Hex Cap Gr. 5	
34	7014263	2	WASHER, Cone	
35	7014897	1	WASHER, 5/8 Spring	
36	7090122	2	WASHER, 3/8" Flat	
37	7090799	3	BOLT, 5/16-18 x 5/8" Short Neck Carriage	Was 90388
38	7090388	2	T-NUT, 5/16C	

Footnotes:

*NOTE: Purchase engine components directly from engine manufacturer dealer. Available through Briggs & Stratton

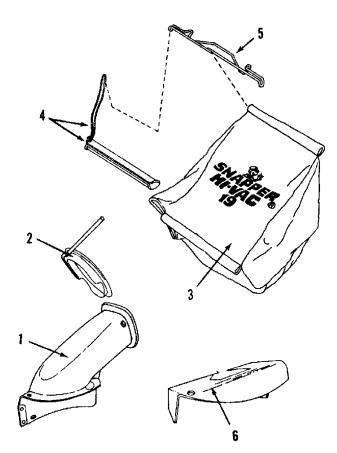


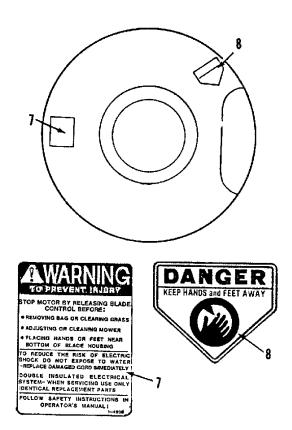
HANDLES, DECK, MOTOR, & WHEELS

Item	Part No	Qty	Description	Note
39	7090799	3	BOLT, 5/16-18 x 5/8" Short Neck Carriage	
40	7011791	3	RETAINER, 5/16 Bolt	
41	7090188	3	WASHER, 5/16 Flat	
42	7090851	3	HTLN, NYLON, 5/16C ZP	
43	7090187	2	SLW, .318X.583X.078 ZP	
44	7091511	2	HN, 5/16C GR5 YZ	Was 90196
45	7090541	3	SCREW, 1/4-28 x 3/4" Hex Cap	
46	7090053	3	WASHER, 1/4 Internal Tooth	
47	7090095	3	NUT, 1/4-28 Hex	
48	7090233	3	SCREW, 5/16-24 x 3/4" Hex Cap	
49	7090480	3	NUT, 5/16-24 Hex Flange Lock	
50		2	NUT, #10-24 Hex	Not available from Snapper,
				check B&S engine manual.
51	7090894	2	SCREW, #10-24 x 1-3/8" Slotted Cap	
52	7015114	2	INSULATOR, Handle	

Footnotes:

*NOTE: Purchase engine components directly from engine manufacturer dealer. Available through Briggs & Stratton





CHUTE, BAG, & DECALS

Item	Part No	Qty	Description	Note
1	7053681	1	ADAPTER, Bag	Was 19920
2	7047876	1	CONNECTOR, Bag	Was 47736
3	7018413	1	BAG, Grass	
4	7050711	1	ASSEMBLY, Rope & Slider	
5	7018412	1	WIRE, Rear Bag	
6	7035771	1	CHUTE, Side 19"	Was 51224
7	7014808	1	DECAL, Warning	
8	7013010	1	DECAL, Danger (Keep Hands & Feet Away)	

Footnotes:

Parts Manual for SNAPPER

19" 120 VOLT ELECTRIC WALK BEHIND MOWER SERIES 1

IT IS THE POLICY OF SNAPPER TO IMPROVE ITS PRODUCTS WHENEVER IT IS POSSIBLE AND PRACTICAL TO DO SO. WE RESERVE THE RIGHT TO MAKE CHANGES OR ADD IMPROVEMENTS AT ANY TIME WITHOUT INCURRING ANY OBLIGATION TO MAKE SUCH CHANGES ON PRODUCTS MANUFACTURED PREVIOUSLY.



COPYRIGHT © 2005 SNAPPER PRODUCTS, INC. ALL RIGHTS RESERVED.

Manual No. 7015175 TP 400-5108-1-WB-N

Revision 1, 9/27/2005