
American Standard



Williamsburg™

TWO-HANDLE WIDESPREAD LAVATORY FAUCET

WITH BRASS TRADITIONAL SPOUT

MODEL NUMBER:

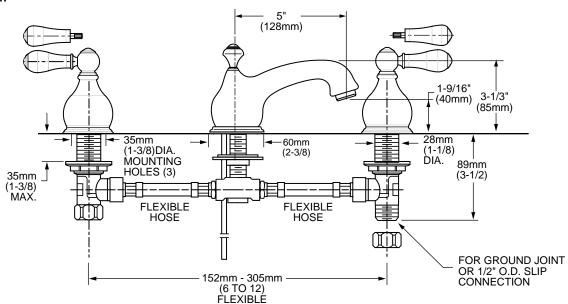
2808.222 Widespread Lavatory

Pop-up drain. 2 sets of handles included. (metal lever handles and porcelain lever handles).

■ 2808.224 Widespread Lavatory

Pop-up drain. Metal Lever handles.

2808.224 Shown



GENERAL DESCRIPTION:

Cast brass valve bodies with flexible hose connections for 6" to 12" (152mm to 305mm) installations. 1/4 turn washerless ceramic disc valve cartridges. Cast brass spout. One-half inch male inlet shanks. 50/50 drain body with 1-1/4" (32mm) tailpiece. 2.2 gpm/8.3L/min. maximum flow rate.

PRODUCT FEATURES:

Cast Brass Construction: Durable. Ideal for prolonged contact with water. Provides the finest surface for application of colors and finishes.

Ceramic Disc Valve Cartridges: Assures a lifetime of smooth handle operation and drip-free performance.

Low Lead: Meets NSF Standard 61/Section 9 & Prop 65 lead requirements.

Exclusive Handle Alignment System: Allows fine tuning of handle position.

Choice of Finishes: Wide range of durable finishes. **Lifetime Warranty**

SUGGESTED SPECIFICATION:

Two handle widespread lavatory faucet shall feature cast brass valve bodies with flexible hose connections for 6" to 12" installations. Shall also feature 1/4 turn washerless ceramic disc valve cartridges that are reversible for use with cross or lever handles. Fitting shall be American Standard Model # 2808.22_.___.

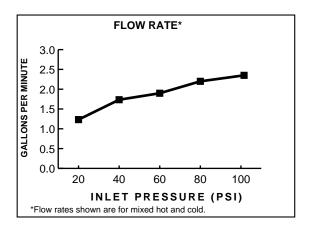




CODES AND STANDARDS

These products meet or exceed the following codes and standards:

ASME A112.18.1M CSA B 125 NSF 61/Section 9



			Finish Options		
	Product		Polished Chrome	PVD Polished Brass	P. Chrome /PVD Brass Mix
	Number	Description	002	099	299
E	2808.222	Lavatory faucet with pop-up drain. 2 sets of handles included (metal levers and porcelain levers)			N/A
E	2808.224	Lavatory faucet with pop-up drain. Metal Lever handles.	N/A	N/A	

N/A = NOT AVAILABLE

Meets the American Disabilities Act Guidelines and ANSI A117.1 Requirements for the physically challenged.