
OPERATING INSTRUCTIONS

TLM-1503 / TLM-1703





Introduction

Product Description	•••••	2
Package Contents	•••••	2
Product Features	••••••	2
Cleaning	••••••	3
Precautions	•••••	3
Control Function	••••••	4
OSD Control	••••••	5
HOT Control	••••••	6
Inputs/Outputs	••••••	7
Display Angle	••••••	8
Product Specification	••••••	9
Display Modes	••••••	10
Option Rack Mount Kit	•••••	11



INTRODUCTION

Product Description

Congratulations on purchasing your new 15", 17" TLM monitor. Your LCD monitor incorporates a high quality display into a small light weight module. It has power-saving capabilities and emits no X-ray radiation.

This LCD monitor incorporates 15", 17" color active matrix thin-film transistor (TFT) liquid crystal display to provide superior display performance. A maximum resolution of 1280 x 1024 SXGA is ideal for displaying complex graphics and high definition images. Additional features that enhance this LCD monitor's performance are Plug & Play compatibility, audio system, and OSD (On Screen Display) controls.

Package Contents

- ≤ 15" or 17" TFT LCD monitor
- ≥ 15 pin D-sub signal cable
- ∠ AC power cable
- Operating Instructions

Product Features

- ∠ High contrast color TFT LCD display supports resolution up to 1280 x 1024 SXGA for 17" & 1024x768 XGA for 15".

- BNC video input and Loop through output
- ∠ DIN S-Video input and Loop through output
- RCA Audio inputs and outputs



CLEANING

- Gently wipe your screen with a clean camel hair brush or a soft, clean, lint-free cloth
- ∠ Do not spray ANY liquid directly on the screen or casing of the LCD monitor
- Chemical cleaners have been reported to damage the screen or the LCD monitor


PRECAUTIONS

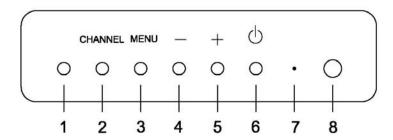
- ∠ Do not block vent holes with any objects
- ∠ Do not insert sharp objects or spill hazardous material onto the LCD (may cause fire, electric shock, or failure)
- ∠ Do not attempt to service this product yourself. Opening or removing casing may expose you to dangerous voltage points or other significant risks
- Avoid touching the screen directly with your fingers as the oils from your skin may be difficult to remove from the LCD
- ∠ Do not remove or modify any prongs from the power cord
- ∠ Disconnect the power plug from the AC outlet when the power cord or plug is damaged
- If the monitor case is damaged or the monitor malfunctions, do not try to repair yourself. Un-authorized repair will void your product warranty
- Do not allow any object to rest on the power cord
- Always use the proper power cord with the correct plug adapter. If the power source is 120V AC, use a power cord that has UL and C-UL approvals. If the power source is 240V AC, use the tandem (T-blade) plug with a grounding that meets European country safety regulations (such as VDE for Germany)
- ∠ Do not overload wall outlets or power cords. Ensure total units plugged into wall does not exceed 10 amperes
- Ensure total current plugged into the extension cord does not exceed cords current rating
- Place monitor in a well ventilated environment
- ∠ Do not place monitor directly under sunlight or in cold, humid environments
- Keep monitor in a dust-free environment and away from strong electromagnetic fields



CONTROL FUNCTION

Front View





Light sensor
 Channel
 OSD menu
 Decrease
 Compensate light output to optimize brightness
 Select input mode: VGA>VIDEO>S-VIDEO>VGA>...
 Selects OSD control options on the screen
 Decreases the value of selected OSD control option and decreases the volume

Increases the volume
Increases the value of selected OSD control option and increases the volume

6. Power switch Turns power on/off

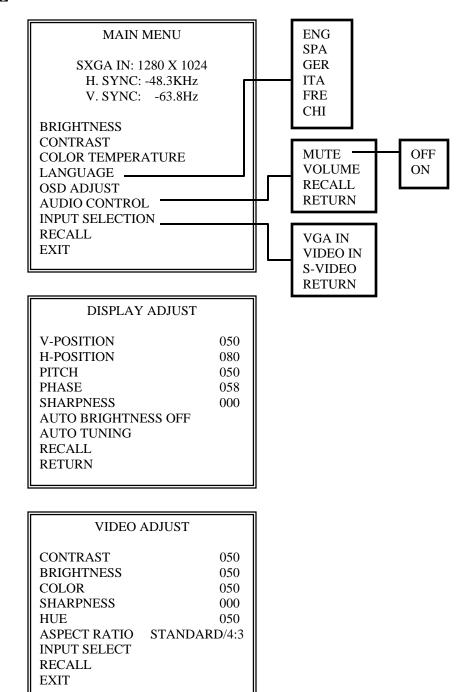
7. Power LED Indicates different status when unit operates in different modes

8. Infrared Receiver

5. Increase



OSD CONTROL



Note: There is no "ASPECT RATIO" for 15" model.



BRIGHTNESS: Adjusts background black level of the screen image

CONTRAST: Adjusts foreground white level of the screen image

H. POSITION: Moves the screen image left or right

V. POSITION: Moves the screen image up or down

PITCH: Adjusts image distortion appearing as vertical bars or

"noise" on the screen

PHASE: Adjusts image distortion appearing as horizontal bars or

"noise" on the screen

SHARPNESS: Adjusts the clarity and focus of the screen image

COLOR METER: Adjusts color temperature

LANGUAGE: Allows you to choose from English, French, German,

Italian, or Spanish

AUDIO CONTROL: Switch muting ON/OFF and controls volume

INPUT SELECTION: Selects VGA, VIDEO, S-VIDEO signal inputs

RECALL: Returns all controls back to default settings


HOT KEY CONTROL

1. VGA HOT KEY
UP KEY > BRIGHTNESS
DOWN KEY > CONTRAST

2. VGA + HOT KEY
UP KEY > VOLUME INCREASE
DOWN KEY > VOLUME DECREASE



INPUTS/OUTPUTS



1. AC POWER INPUT: AC inlet for 110/220V power system

2. AUDIO INPUT/OUTPUT: Audio signal can be input into RCA sockets

and loop through out

3. PC INPUT: This D-Sub 15 socket can be connected to a

PC or DVR

4. S-VIDEO INPUT/OUTPUT: S-Video signal can be input into this DIN

socket and loop through out

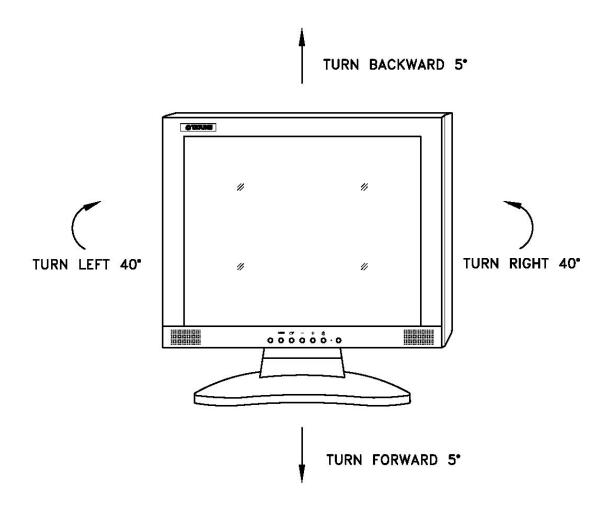
5. VIDEO INPUT/OUTPUT: Composite video signal can be input in this

BNC socket and loop through out

DISPLAY ANGLE



The TLM-1503 / TLM-1703 can be manually adjusted to desirable angles.



PRODUCT SPECIFICATIONS				
LCD Display	15" or 17" active matrix TFT LCD panel			
Pixel pitch	15" 0.297(H) x 0.297(V)mm			
i ixei pitori	17" 0.264(H) x 0.264(V)mm			
Max.	15" - 1024(H) x 768(V) XGA			
Resolution	17" - 1280(H) x 1024(V) SXGA			
Dimensions	448(V) x 430(H) x 200(D) mm			
Packing	475(V) x 475(H) x 220(D) mm			
Dimensions	473(V) X 473(H) X 223(B) Hilli			
Contrast Ratio	500:1 (Typ.)			
Brightness	15" - 400 Nit / 17" - 430Nit			
Display Color	16.2M			
Viewing Angle	15" 140° (Typ.) / 17" 140° (Typ.)			
L/R	125° (Typ.) / 130° (Typ.)			
U/D				
I/O interface	RGB analog 0.7Vp-p TTL positive or negative			
Video Sync.	Composite, Y/C			
Display Mode	15" VGA / SVGA / XGA			
	17" VGA / SVGA / XGA / SXGA			
PC connector	15 MIN d-SUB, s-Video connector,			
	BNC video connector			
Front control	Power on/off with LED, Menu select, Up/Down			
	adjustment, Auto tuning, Light sensor			
OSD	Contrast, Brightness, Auto tuning, Phase, H-			
adjustment	Position, V-Position, Input selection			
Power supply	AC Input: 100~240V/1.8A, 50-60Hz			
Operating	Humidity: 20%~80%			
conditions	Temperature: 0° C ~ 40° C			
Storage	Humidity: 10% ~ 90%			
conditions	Temperature: -20° C ~ 60° C			
Certification	FCC, CE, UL, CUL			
Weight	N/W: 6.5Kgs G/W: 8kgs			



DISPLAY MODES

Model	Resolution	H Freq (kHz)	V Freq (kHz)
0	720 x 350	31.469	70.087
1	640 x 480	31.469	59.940
2	640 x 480	35.000	66.667
3	640 x 480	37.861	72.809
4	640 x 480	37.500	75.000
5	720 x 400	31.469	70.087
6	800 x 600	35.156	56.250
7	800 x 600	37.879	60.317
8	800 x 600	48.077	72.188
9	800 x 600	46.875	75.000
10	832 x 624	49.750	74.500
11	1024 x 768	48.363	60.004
12	1024 x 768	56.476	70.069
13	1024 x 768	58.038	71.918
14	1024 x 768	60.023	75.029
*15	1280 x 1024	64.000	60.000
*16	1280 x 1024	80.000	75.000

Note: *Only 17" can support up to 1280x1024

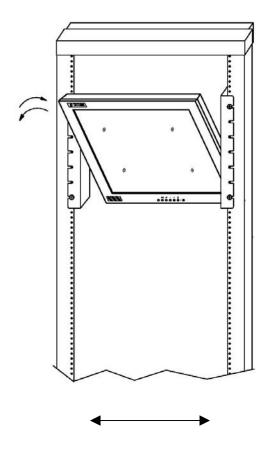
SERVICE INFORMATION

If you experience problems with this product, please contact us at (800) 829-2850 or (310) 637-2105 and ask for:

Gale Kroth, Service Rep ext. 242 Larry Chen, Service manager, ext. 216



OPTION RACK MOUNT KIT: TRK-1703C



19" EIA STANDARD OPEN RACK



TATUNG COMPANY OF AMERICA

2850 El Presidio Street Long Beach, CA 90810 (800) 827-2850

www.tatungusa.com

