# HALO®

#### DESCRIPTION

Art glass pendants offer the opportunity to add a truly unique touch to lighting needs in both commercial and residential spaces. They can add a pleasant free flowing accent in reception or hospitality areas or they can be used for general lighting with their inviting pools of muted illumination. Large dome 12V pendants use MR16 or T4 lamps. Seven styles are available in small and large sizes.

Catalog #	Туре
Project	
Comments	Date
Prepared by	

#### SPECIFICATION FEATURES

## A ... Electrical Quick Lock

Adapter - Linea Wireway Polycarbonate housing. Attaches electrically and mechanically anywhere along Linea Wireway. NOTE: Large Glass Pendant not for use on Linea Surface Channel.

#### B ... Canopy - Surface Mount Aluminum canopy with integral 12V transformer. Attaches to

standard junction box.

#### C ... Shade

1.84″

[47mm]

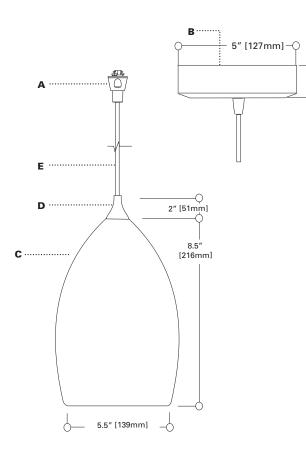
Hand crafted art glass. Art Glass Shades may vary in color, pattern and shape due to their handmade nature. Slight imperfections add to their charm. Art Glass Shades are made in the United States of America.



# LV2DMELRG **H2DMELRG**

**Art Glass Low Voltage** Pendant Large Dome 50W MR16/T4

> Linea Wireway Surface



#### **ORDERING INFORMATION**

	DME		4		LRG		
Track LV2= Linea Track H2=Low Voltage Surface Mout (includes electronic transformer)		Finial Finish AH=Aluminum Haze BRZ=Bronze (H2 only)	Lamp Type (not included) 4=12V MR16, T4	Adapter/Canopy Finish Blank=Same as Finial BRZ=Bronze (H2 only) P=White MB=Black	Shade Size LRG=Large	Shade Colors Amberice=Amber ice AmberWeb=Amber Web Blueberry=Blueberry Swirl Butterscotch=Butterscotch Twist Candy=Candy Apple Caramel=Caramel Cherries=Cherries Jubilee Coconut-Tahitian Coconut Indigo=Indigo Irish=Irish Coffee	Licorice=Black Licorice Marshmallow=Marshmallow Swirl Mossylce=Mossy lce MossyWeb=Mossy Web Plum=Plum Wine Rocky=Rocky Road Sandstone=Sandstone Sea Moss=Sea Moss Smoke=Smoke Spumoni=Spumoni

www.cooperlighting.com

Specifications and Dimensions subject to change without notice. Consult your representative for additional options and finishes

ADV050058 03/06/2008 1:43:15 PM

### SHADE COLORS


Halo Art Glass shades may vary in color, pattern and shape due to their handmade nature. Slight imperfections add to their charm and unique character.



Amber Ice



Amber Web




**Black Licorice** 




Blueberry Swirl




Butterscotch Twist



Candy Apple




Caramel



Cherries Jubilee

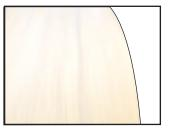


Indigo




Irish Coffee


Shown below are swatches of available shade finishes. Please note that the representations of these color swatches are subject to certain limitations due to variations of printing and viewing equipment.



Marshmallow Swirl




Mossy Ice




Mossy Web



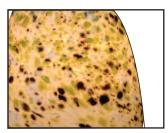
Plum Wine



Rocky Road



Sandstone




Sea Moss



Smoke



Spumoni



Tahitian Coconut

