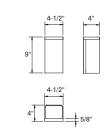
# SHAPER<sup>™</sup>

LAMP/SOCKET



## 632-WP SERIES

632-WP Luminous Shield is economical and is ADA compliant.



#### Sample Number: 632-WP-CFL/1/26-277V-GM

Series	Lamp	Voltage	Finish <sup>2</sup>			
632-WP =Luminous Shield	CFL/1/13	120V	BK, WH (standard),			
	CFL/1/26	277V <sup>1</sup>	BM, CC, DP, GM,			
	INC/1/60	347V <sup>1</sup>	GRM, GY, SM			

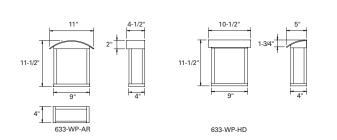
Notes: 1 Available with CEL only

2 Premium TGIC polyester powder coat paint, 2.5 mil nominal thickness for superior protection against fade and wear



### **633-WP SERIES**

633-WP Traditional Lantern is available in two styles and offers four diffuser options.




#### Sample Number: 633-W/P-AR-CEL/2/13-277V-GM

Series	Style	Lamp	Voltage	Finish <sup>2,3</sup>	Options	
633-WP =Traditional	AR = Arch	CFL/2/13	120V	NBZ (standard),	OGD	
Latern	HD = Hood	CFL/2/26	277V <sup>1</sup>	BK, BM, CC, DP,	SGD⁴	
		INC/2/60	347V <sup>1</sup>	GM, GRM, GY,	VRD	
				SCL, SM, SNL,		
				VG, WH		

#### Notes

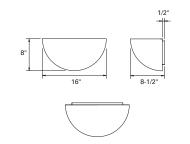
Notes: 1 Available with CFL only. 2 Premium TGIC polyester powder coat paint, 2.5 mil nominal thickness for superior protection against fade and wear. 3 Bronze and copper will weather to a dark bronze patina.





### 641-WP SERIES

641-WP Quarter Sphere Wall Sconce features indirect illumination.



#### Sample Number: 641-WP-MH/1/70-277V-GM

				<b>A</b>
Series	Lamp	Voltage	Finish <sup>3, 4</sup>	Options
641-WP =Quarter	CFL/1 (26/32/42W-Triple)	120V	NBZ (standard),	С
Sphere	INC/1/150	277V <sup>1</sup>	BK, BM, CC, DP,	
	MH/1/50	347V <sup>2</sup>	GM, GRM, GY,	
	MH/1/70		SCL, SM, SNL,	
Notes:	MH/1/100		VG, WH	
1 CFL and MH only.				
2 Available with CFL only.				
3 Premium TGIC polyester po	wder coat paint, 2.5 mil nominal			

thickness for superior protection against fade and wear. 4 Bronze will weather to a dark bronze patina

#### MATERIAL

Solid aluminum construction with a matte white acrylic diffuser. Open bottom and enclosed top.

#### BALLAST

Integral electronic HPF multi-volt 120/277V (347V Canada), thermally protected with end-of-life circuitry to accommodate FINISH AND OPTIONS 13W or 26W lamps.

MATERIAL

Solid bronze frame with

a 3/16" solid copper hood

or arch. White acrylic

Vandal Resistant 1/8"

White Acrylic Diffuser

Diffuser (for use with

lamps only) (SGD) or

White Opal Glass

Diffuser (OGD).

(VRD), Clear Seedy Glass

decorative incandescent

Integral electronic HPF,

multi-volt 120/277V (347V

diffuser or optional

Supplied with a universal circular strap for a standard 4" J-box or plaster ring.

One (1) 13W (2GX7) 4-pin low wattage CFL or 26W (G24q-3)4-pin quad tube CFL lamp, or one (1) 60W A-19 lamp. CFL socket injection molded plastic. INC socket fired ceramic rated for 660W-250V. Lamps furnished by others.

### See page 1020 for finish details and options.

INSTALLATION

LAMP/SOCKET Two(2) 13W (2GX7) 4-pin low wattage or 26W (G24q-3) quad CFL lamps or two (2) 60W

T-10 lamps. CFL socket injection molded plastic. INC socket fired ceramic rated for 660W-250V. Lamps furnished by others.

### BALLAST

FINISH AND OPTIONS See page 1020 for finish details and options.

Canada), thermally protected with end-of-life circuitry to accommodate the specified lamp wattage.

#### INSTALLATION

Supplied with a mounting back for a standard 4" J-box or stucco ring.

#### MATERIAI

Painted aluminum or solid bronze. Internal lamp assembly is cast aluminum with clear acrylic lense for CFL and tempered clear lense for incandescent and metal halide.

#### BALLAST

Integral electronic HPF, multi-volt 120/277V (347V Canada), thermally circuitry to accommodate the specified lamp wattage. Metal halide ballasts are electronic HPF, multi-volt 120/277V for the specified lamp wattage. 347V hallast for metal halide - Contact factory.

#### INSTALLATION

Supplied with a universal circular strap for a standard 4" J-box or stucco ring. Optional rear (through wall) feed conduit mounting.

#### LAMP/SOCKET

One (1) 26W, 32W (GX24q-3) or 42W (GX24q-4) 4-pin triple tube CFL lamp, one (1) 50W, 70W, 100W protected with end-of-life metal halide ED-17 lamp, or one (1) 150W A-21 lamp. CFL socket injection molded plastic. INC socket fired ceramic rated for 660W-250V. Metal halide socket is ceramic pulse-rated, 4KV. Lamps furnished by others.

> FINISH AND OPTIONS See page 1020 for finish details and options.

EXTERIOR WALL