

# **DESCRIPTION**

4" round recessed trimless wallwash fixture. For use with 12V MR16 lamp 50W max. or CMHMR16 20W or 39W.

For use in wallwashing applications.

Catalog #	Туре
Project	
Comments	Date
Prepared by	

# SPECIFICATION FEATURES

# A...Trimless Fixture

Round trimless wallwash fixture. Includes bullet plunger retainers for smooth snapin action during installation and removal of trim for relamping. Helps guard against plaster cracking.

# B...Lamp

For use with 12V MR16 lamp 50W max. or CMH MR16 20W or 39W. Lamp not included. Fixed position frosted linear spread lens for even distribution of light on vertical surfaces. Fixture can accept up to two (2) optical accessories.

#### C...Socket

Posi-Grip bi-pin socket for 12V MR16. GX10 for metal halide lamps. (Included with Quiet Ceiling Housing sold separately)

#### D...Finish

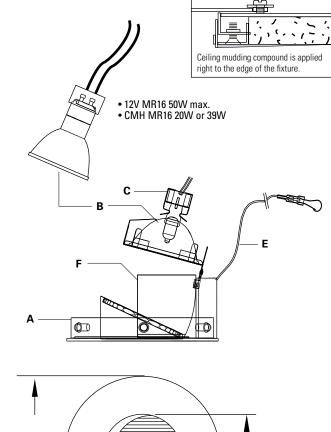
Trim face is powder coated in white, black, industrial silver, stainless steel or primer finish for painting in existing ceiling color. All other internal components are flat black.


# E ... Safety

Steel safety cable provided. Attaches to tab inside housing to prevent falling during maintenance or as a result of accidental dislodging of the trim.

#### F....Reflector

Integral clear Alzak® aluminum kicker reflector for optomized light output.



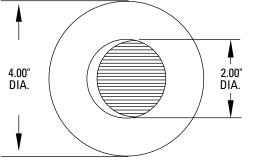


# QUIET CEILING TRIMLESS

# QCT2175 4" Round Trimless Recessed Wallwash Fixture

FOR 12V MR16 50W max. CMH MR16 20W or 39W

Compatible Housings:
QCT900 / QCT900MH
QCT902IC / QCT902ICMH
QCT904RM / QCT904RMMH
QCT906SP / QCT906SPMH





# ORDERING INFORMATION

