
### 6) Engage Night Driving Mode

During night time driving activate the Night Driving Mode by pressing the volume up and down buttons simultaneously.

In this mode the LEDs will be shut off, thereby reducing distraction during driving in dark conditions.







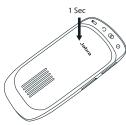
1) Charge your Jabra SP5050 Insert charger and

Insert charger and remove when fully charged.

### 2) Turn on your Jabra SP5050

Press the answer/end button to turn the speakerphone on.



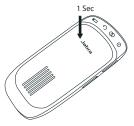


The Jabra SP5050 will automatically turn off 15 min. after it lost the connection to your phone.

## 3) Pairing the Jabra SP5050 with your phone

1. Press the answer/end button to turn the speakerphone on.

2. The Jabra SP5050 will automatically enter pairing mode.





- 3. Set the phone to "discover" the speakerphone.
- 4. Press "Yes" on the phone and confirm with PIN code = 0000 (4 zeros).









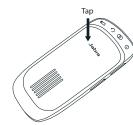
# 4) Place the Jabra SP500 in your vehicle

The SP5050 sits discreetly and conveniently on the sun vizor.



### 5) Using the Jabra SP5050

Tap the answer/end button to answer or end a call.



Tap the volume up or down keys to adjust the volume level.

