T650.01 IDENTIFICATION








T650.03 REMOVE BATTERY AND STYLUS




Disassembly Instructions for Palm® Treo™ 650 smartphone

T650.04 REMOVE INSERTS




T650.05 REMOVE SCREWS (7)




Disassembly Instructions for Palm® Treo™ 650 smartphone



T650.07 OPEN CASE

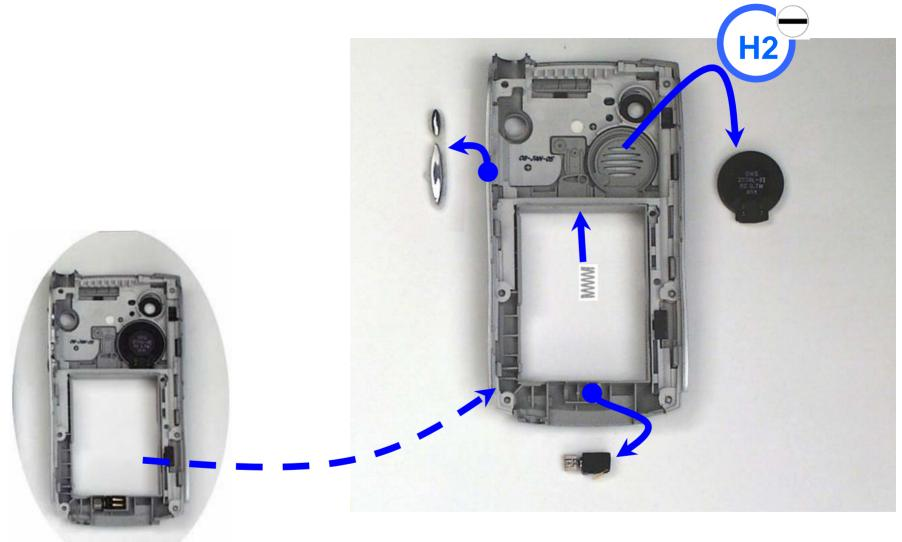


Disassembly Instructions for Palm® Treo™ 650 smartphone







T650.10 REMOVE BUTTON AND VIBRATOR, PRY SPEAKER,

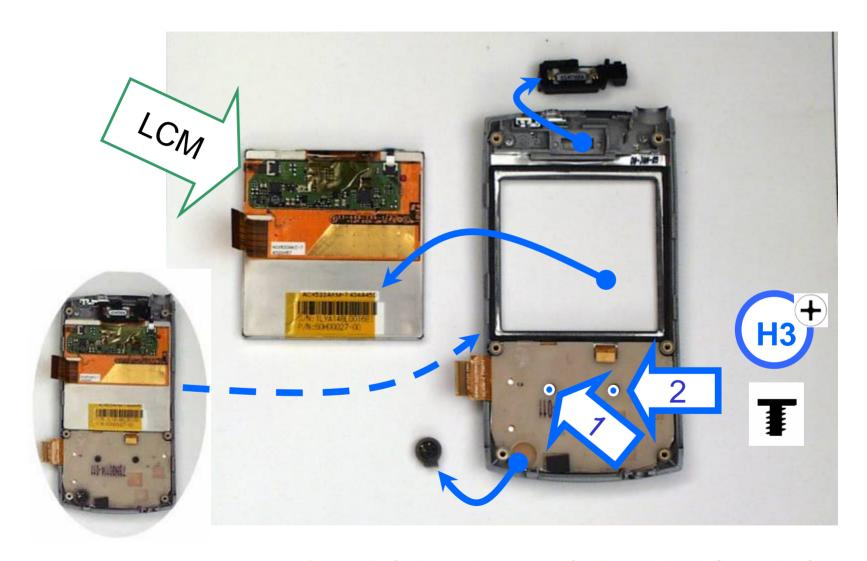


Disassembly Instructions for Palm® Treo™ 650 smartphone



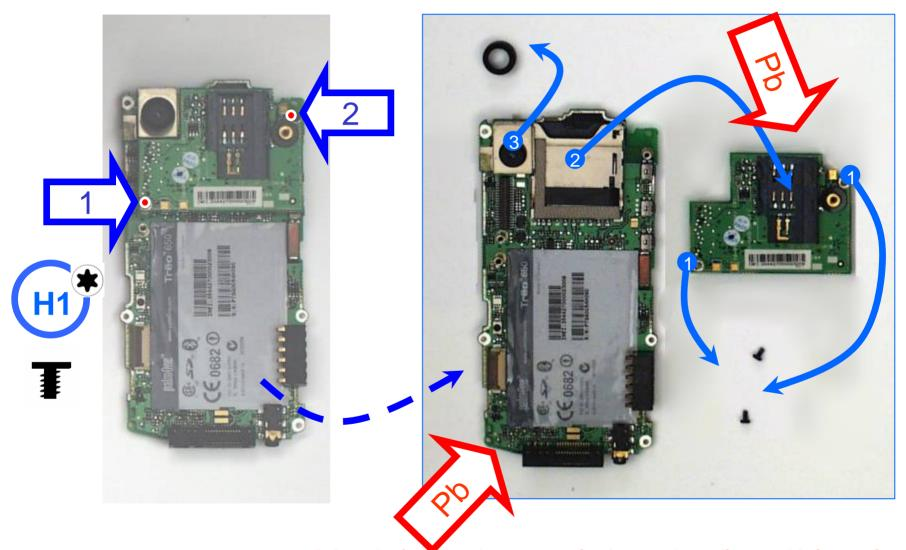


T650.13 REMOVE LCM, VIBRATOR AND RECEIVER, KEYPAD SCREWS




Disassembly Instructions for Palm® Treo™ 650 smartphone



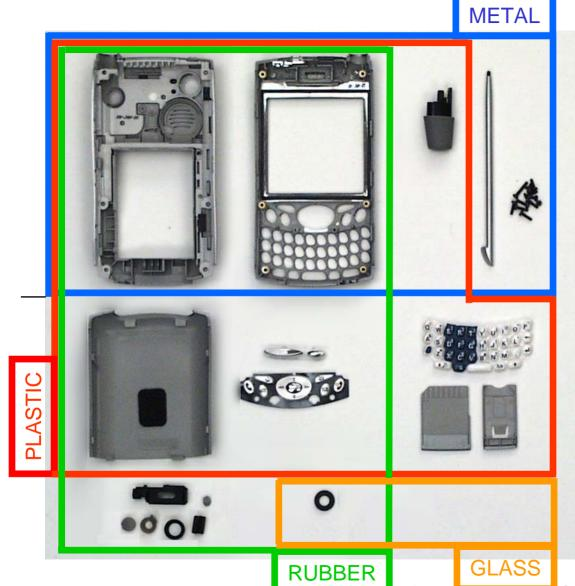




T650.17 ALL COMPONENTS



Disassembly Instructions for Palm® Treo™ 650 smartphone



COMPONENTS





PCBA

Disassembly Instructions for Palm® Treo™ 650 smartphone